

About This Report

Solid waste is material that is discarded. Solid waste management is the process associated with the generation, collection, transport, storage, treatment, disposal, and recovery of this material. This report - required by the Act - provides a summary of this process and must be submitted annually to the Governor and Legislature by March 15.

The Act outlines specific data and information required in this report including:

- The amount and type of solid waste disposed of, recycled, and incinerated by county;
- Identification of permitted solid waste management facilities and projection of remaining life of certain facilities;
- An estimate of current capacity to manage solid waste:
- The progress towards meeting the state's waste reduction and recycling goals;
- Recommendations on improving solid waste management; and
- Revisions to the State Solid Waste Management Plan (State Plan) and an evaluation of progress made from the implementation of the State Plan.

This report reflects SWM activities in FY21.

What is measured?

The focus of this reporting is the measurement of two categories of solid waste:

- MSW includes "everyday" items that are discarded from residential (i.e., single and multi-family homes), commercial (e.g., stores, office buildings, restaurants, hotels, groceries), institutional (e.g., schools, colleges/ universities, government agencies, hospitals, military bases), and industrial sources (i.e., manufacturing). Items include:
 - Containers and packaging (e.g., aluminum, glass, plastic, cardboard, steel):
 - Durable goods (e.g., appliances, carpet, rugs, electronics, furniture);
 - Food waste:
 - Lead-acid batteries:
 - Non-durable goods (e.g., clothing, paper, magazines);
 - Tires:
 - Used motor oil from at-home oil changers;
 - Wood pallets; and
 - Yard trimmings.

Commonly Used Acronyms & Abbreviations

- Act S.C. Solid Waste Policy and Management Act of 1991 (S.C. Code of Laws 44-96-80)
- **C&D** Construction and Demolition
- **Commerce** S.C. Department of Commerce
- DHEC S.C. Department of Health and Environmental Control
- EPA U.S. Environmental Protection Agency
- **FY** Fiscal Year
- FY21 July 1, 2020 to June 30, 2021
- MSW Municipal Solid Waste
- p/p/d Pounds Per Person Per Day
- **SWM** Solid Waste Management
- TSW Total Solid Waste



- 2. TSW is comprised of all solid waste that is generated, disposed of, and recovered. MSW as defined in the Act offers a narrow view while TSW provides a more realistic picture. TSW includes:
- Automobile bodies:
- Combustion ash:
- C&D debris:
- Industrial process waste (i.e., scraps and byproducts from manufacturing);
- Land-clearing debris;
- MSW:
- Natural disaster debris:
- Processed waste tires; and
- Other material (e.g., asbestos, contaminated soil, sludge, treated wood, manure).

Exported and imported waste is considered in the TSW totals. However, only tonnages from South Carolina counties are included in TSW recycling calculations. Therefore, when discussing TSW generation, only South Carolina tonnages are included.

Data Sources

The data in this report is collected from multiple sources:

- Permitted solid waste facilities are required to submit annual reports to DHEC on the amount of solid waste disposed of, incinerated, or exported. See Sections 6 and 7 for more details.
- County governments are required to submit annual reports to DHEC on the amount and type of MSW recycled within their jurisdiction. Municipalities are encouraged but not required to report to DHEC or their county recycling coordinator.
- State agencies and colleges/universities
 are required to submit annual reports to
 DHEC on the amount and type of material
 recycled. This data is collected for a separate
 report but included in this publication and
 allocated to the county where the material
 was generated.
- **Businesses** (e.g., commercial, industrial) are encouraged, but not required, to report

- recycling data to DHEC or their county recycling coordinator.
- S.C. Department of Commerce Recycling Market Development group provides data on capital investments in the state's recycling industry.
- U.S. Census Bureau provides population data from its "QuickFacts." The data used in this report reflects South Carolina's population as of July 1, 2021. The annual estimates are predicted based on the current 10-year census count. Since the national census was conducted in 2020, the estimates are now based on 2020 data instead of 2010 data.

Equations

The equations below are used for calculations in this report. NOTE: In the tables throughout this report, a dash (-) indicates a reported tonnage of zero.



*Generation = Recycled + Disposed Of

Waste Reduction & Recycling Goals

South Carolina's goals are to:

- Reduce MSW disposal to 3.25 p/p/d or less; and
- 2. Recycle at least 40 percent of its MSW.

Disclaimer

Every effort is made to ensure data accuracy. Any decisions on the use or omission of data were made with the goal of protecting the integrity of the report. Recycling tonnages are rounded to the nearest hundredth and disposal data is rounded to the nearest ton. Some totals do not equal 100 percent due to rounding.

Executive Summary



For 30 years, the Act has provided the framework for South Carolina to safely and efficiently manage its solid waste in ways that protect human health, public safety, and the environment.

This annual report is one of the primary requirements of the Act. Much of the report focuses on measurement of the amount, composition, and disposition of solid waste.

Tracking this information provides essential data for local governments to plan, adjust, and sustain programs. It also is critical in developing recycling markets in the state and region.

Table 2.1 shows the key statistics of SWM in the state in FY21. MSW and TSW tonnages are based on amounts within South Carolina counties only.

TABLE 2.1: FY21 SWM in South Carolina					
Population	5,118,425				
Recycling Programs	88				
Curbside Recycling Programs	68*				
Drop-Off Sites	547				
MSW Disposed Of	3,772,282 tons				
MSW Recycled	1,183,984 tons				
MSW Generated	4,956,266 tons				
MSW Recycling Rate (percent)	23.9				
MSW Disposal Rate (p/p/d)	4.0				
TSW Disposed Of	11,436,162 tons				
TSW Recycled	5,374,903 tons				
TSW Generated	16,811,066 tons				
Cost of SWM**	\$380,041,946				
Recycling Revenue**	\$12,562,586				

One curbside program ended during FY21. The FY concluded with 67 programs.

Highlights in the FY21 Report

Here are 10 key highlights from this report.

- MSW recycling increased to 1,183,984 tons
 an almost 4 percent increase from FY20
 (1,141,299 tons). The recycling rate dropped to
 23.9 percent from 24.4 percent. This was the 12th consecutive year that South Carolinians recycled more than 1 million tons of MSW.
- MSW disposal increased by 230,543 tons from FY20 a 6.5 percent increase with a disposal rate of 4.0 p/p/d.
- TSW recycling grew slightly to 5,374,903 tons a 2 percent increase. The recycling rate, however, decreased to 32 percent from 36 percent.
- TSW disposal surged to 11,436,162 tons from 9,399,943 tons in FY20 a 22 percent increase with a disposal rate of 12.2 p/p/d.
- **5** South Carolina exported 102,561 tons of solid waste and imported 794,610 tons.
- 6 Local governments reported spending nearly \$380 million on SWM while earning a reported \$12.5 million from recycling revenue.
- Capital investment in the recycling industry increased to \$522 million in FY21 from \$119 million in FY20 with 526 jobs attributed to the industry.
- There were 417 permitted solid waste facilities representing 11 types of facilities.
- South Carolina's population increased from the 2010 U.S. Census but decreased from the FY20 estimated population. All reporting years after 2010 and before 2020 were based on the 2010 Census count.
- C&D recycling facility data is included in this report for the first time following revisions to the Act in 2018. These revisions established conditions for facilities that process or recycle C&D debris. Alternative daily cover also is included for the first time as MSW recycled material contributing to the MSW recycling goal.

^{**} Amount reported by S.C. local governments.

Year at a Glance

Measurement matters.

Tracking the amount, composition, and disposition of waste provides insight into how resources are used and reused. Measurement

also delivers essential information for planning, program costs, program effectiveness, trends, market development, and more.



MSW at a Glance

MSW includes items discarded from residential, commercial, institutional, and industrial sources. Items include:

- Containers and packaging (e.g., aluminum, glass, plastic, cardboard, steel);
- Durable goods (e.g., appliances, carpet, rugs, electronics, furniture);
- Food waste:
- Lead-acid batteries:
- Non-durable goods (e.g., clothing, paper);
- Tires:
- Used motor oil from at-home oil changers;
- Wood pallets; and
- Yard trimmings.

CHART 3.1: MSW Recycled, Disposed Of, and Generated

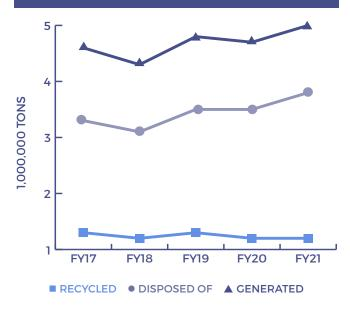


TABLE 3.2	TABLE 3.2: S.C. MSW Recycled, Disposed Of, and Generated by FY ¹								
FISCAL	POPULATION	RECYCLED (tons)	RECYCLING RATE (percent)	RECYCLING RATE (p/p/d)	DISPOSAL RATE (tons)	DISPOSAL RATE (p/p/d)	GENERATION (tons)	GENERATION RATE (p/p/d)	
2017	4,961,119	1,325,823	28.7	1.5	3,295,360	3.6	4,621,183	5.1	
2018	5,024,369	1,203,597	28.1	1.3	3,085,994	3.3	4,289,591	4.7	
2019	5,084,127	1,308,986	27.5	1.4	3,452,678	3.8	4,761,664	5.1	
2020	5,160,714	1,141,299	24.4	1.2	3,541,739	3.8	4,683,038	5.0	
2021	5,118,425	1,183,984	23.9	1.3	3,772,282	4.0	4,956,266	5.3	

¹ See Table 9.4 on page 42 for a breakdown by county of MSW recycling, disposal, and generation.

South Carolina - like many states - has legislation that outlines specific measurement requirements. By law, the state focuses on MSW. See Tables 3.1 to 3.6 for an overview of MSW recycling in the state in FY21.

This report also measures TSW to provide a fuller, more realistic picture of all of the solid

waste that is generated, disposed of, and recovered within South Carolina. TSW data is collected from the same sources as MSW.

Tables and Charts 3.1 to 3.9 show only waste recycled, disposed of, and generated within and by S.C. counties. Imported and exported data is not included.

TSW at a Glance

TSW is comprised of all solid waste that is generated, disposed of, and recovered. TSW includes:

- Automobile bodies:
- Combustion ash:
- C&D debris:
- Industrial process waste (i.e., scraps and by-products from manufacturing);
- Land-clearing debris;
- MSW:
- Natural disaster debris:
- Processed waste tires; and
- Other (e.g., asbestos, contaminated soil, sludge, treated wood, manure).

CHART 3.3: TSW Recycled, Disposed Of, and Generated

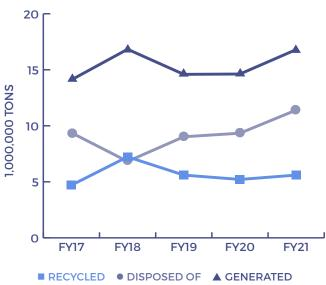


TABLE 3.4	TABLE 3.4: S.C. TSW Recycled, Disposed Of, and Generated by FY ¹								
FISCAL	POPULATION	RECYCLED (tons)	RECYCLING RATE (percent)	RECYCLING RATE (p/p/d)	DISPOSAL RATE (tons)	DISPOSAL RATE (p/p/d)	GENERATION (tons)	GENERATION RATE (p/p/d)	
2017	4,961,119	4,701,300	33.4	5.2	9,381,361	10.4	14,094,383	15.6	
2018	5,024,369	7,227,098	42.9	7.9	6,926,363	7.6	16,833,950	18.4	
2019	5,084,127	5,564,615	38.1	6.0	9,023,631	9.7	14,588,246	15.8	
2020	5,160,714	5,247,314	35.8	5.5	9,399,943	10.0	14,617,611	15.5	
2021	5,118,425	5,374,903	32.0	5.7	11,436,163	12.2	16,811,066	18.0	

¹ See Table 9.5 on page 43 for a breakdown by county of TSW recycling, disposal, and generation.

FIGURE 3.5: South Carolina's Material Recovery Facilities in FY21



PUBLICLY OWNED FACILITIES

- Horry County
 511 Three R Dr., Conway, SC 29526
- North Augusta 67 Claypit Rd., N. Augusta, SC 29841
- York County 220 Public Works Rd., York, SC 29745
- Charleston County8099 Palmetto Commerce Pkwy.,N. Charleston, SC 29456

PRIVATELY OWNED FACILITIES

- Pratt Industries
 120 Atlas Ct., Columbia, SC 29172
- Pratt Industries
 255 Morley Ct., Duncan, SC 29334
- **Pratt Industries** 720 Celriver Rd., Rock Hill, SC 29730
- Sonoco Recycling
 1132 Idlewilde Blvd., Columbia, SC 29201

By the NumbersS.C. Solid Waste Management in FY21

3.8

MILLION TONS

of MSW disposed of



MILLION TONS of MSW generated



MILLION TONS
of MSW recycled



1.3 POUNDS

per person per day MSW recycled 4.0
POUNDS

per person per day MSW disposed of **531,621** TONS

of material recycled by residents

23.9 PERCENT

The state's MSW recycling rate

5.4

MILLION TONS

of TSW recycled





MILLION TONS of TSW disposed of

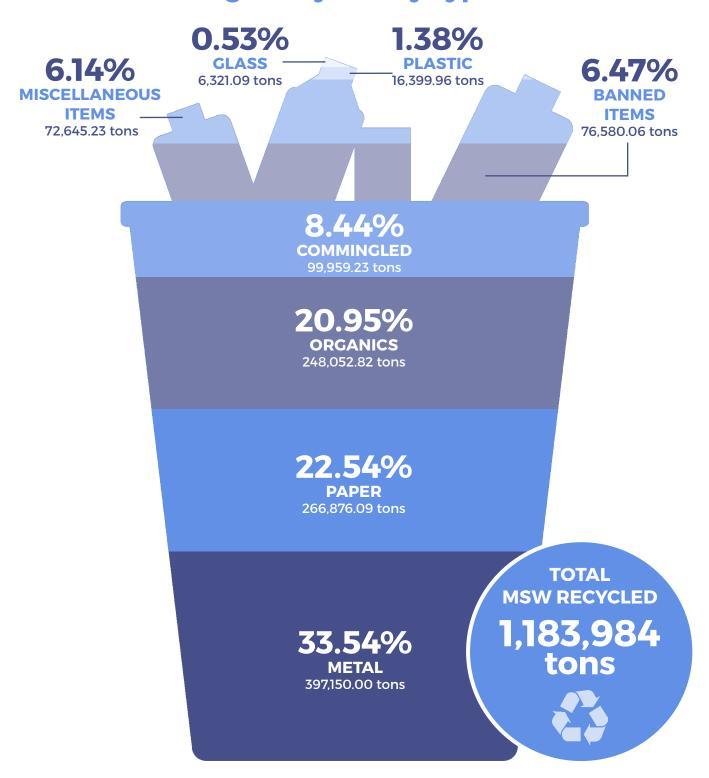
16.8

MILLION TONS

of TSW generated



MSW Categories Percentage Recycled by Type in FY21



NOTE: Percentages are based on weight of the reported material.

The Economics of Solid Waste Management



Solid waste is a significant facet of the state's economic activity.

South Carolina's solid waste industry collects, hauls, and disposes of more than 9 million tons of solid waste as well as operates 131 landfills, 41 transfer stations, and 24 processing facilities. The industry also collects, hauls, and processes more than 1 million tons of recycled material that becomes the feedstock for reuse and remanufacturing into new products. Within the state, there are 99 compost and wood-grinding facilities, 14 waste tire facilities, and seven material recovery facilities.

It represents a major amount of business revenue, operating expenditures, jobs, wages, taxes, and capital investments.

Costs for Local Governments

The Act places the responsibility of managing solid waste on local governments. It is a critical and complicated service that includes collection, hauling, disposal, recycling, composting, education/outreach, and more – all of which require staff, equipment, facilities, and funding.

Local governments are required by law to submit annual reports on the full cost of all solid waste services offered within their jurisdiction. In FY21, South Carolina's local governments disclosed collectively spending more than \$380 million on these services.

See Table 4.1 for statewide cost of solid waste management and statewide per capita averages from FY12 to FY21.

Earned Revenue

Local governments are required by the Act to annually report the amount of revenue earned from the sale of recyclables. Not all local governments, however, earned or reported their earnings. In FY21, local governments reported earning \$12.5 million and more than \$68 million since FY12. See Table 4.2 for earned revenue from FY12 to FY21.

The amount of earned revenue depends on a number of factors including commodity market prices, accepted materials, and vendor costs. See Table 4.3 for Southeastern commodity prices at the end of FY19, FY20, and FY21.

TABLE 4.1: Cost of SWM for Local Governments by FY						
FISCAL YEAR	TOTAL COST	PER CAPITA COST				
2012	\$315,454,476	\$67.42				
2013	\$330,408,891	\$69.95				
2014	\$322,206,944	\$69.96				
2015	\$323,626,041	\$68.42				
2016	\$341,915,207	\$69.83				
2017	\$337,388,154	\$68.01				
2018	\$363,782,821	\$71.55				
2019	\$390,420,298	\$75 .83				
2020	\$390,455,836	\$75 .84				
2021	\$380,041,946	\$85.55				

TABLE 4.2: Total Earned Revenue by FY					
FISCAL YEAR	REVENUE EARNED				
2012	\$12,467,793				
2013	\$7,944,845				
2014	\$7,756,291				
2015	\$5,043,928				
2016	\$4,371,226				
2017	\$5,713,576				
2018	\$4,660,727				
2019	\$4,213,116				
2020	\$3,380,132				
2021	\$12,562,586				
TOTAL	\$68,114,220				

TABLE 4.3: Southeastern Commodity Price Ranges in Dollars Per Ton PRICING PRICING PRICING COMMODITY JULY 2019 JULY 2020 JULY 2021 \$285-\$305 #1 PET (baled and picked up) \$140-\$190 \$480-\$540 \$400-\$430 #2 HDPE (natural, baled, and picked up) \$780-\$800 \$2,120-\$2,140 #2 HDPE (color, baled, and picked up) \$230-\$240 \$60-\$80 \$1,160-\$1,180 \$20-\$60 \$20-\$60 Commingled #1-7 (baled and picked up) \$20-\$60 Commingled #3-7 (baled and picked up) Negative \$60-\$0 Negative \$60-\$0 Negative \$60-\$0 Aluminum Cans (sorted, baled, and picked \$1,020-\$1,080 \$760-\$820 \$1,440-\$1,480 up) Aluminum Cans (loose and dropped off) \$580-\$600 \$400-\$500 \$1,200-\$1,260 Steel Cans (sorted, baled, and picked up) \$70-\$100 \$30-\$40 \$250-\$290 Steel Cans (sorted, loose, and dropped off) \$5-\$10 \$5-\$10 \$5-\$10 Appliances (loose and picked up) \$40-\$45 \$40-\$45 \$40-\$45 Mixed Paper (PS' 1 and PS 54; baled and Negative \$5-\$0 \$50-\$55 \$10-\$15 picked up) Sorted Residential/Newspaper (PS 56; \$20-\$25 \$30-\$35 \$80-\$95 baled and picked up) Sorted Office Paper (PS 37; baled and \$100-\$120 \$150-\$160 \$115-\$125 picked up) Cardboard (PS 11; baled and picked up) \$30-\$35 \$80-\$85 \$115-\$125 Glass (clear) \$30-\$35 \$25-\$35 \$25-\$35 Glass (brown) \$25-\$30 \$15-\$25 \$25-\$30 Glass (green) \$10-\$15 \$5-\$15 \$5-\$15 Negative \$25-Negative \$40-Negative \$40-Glass (mixed) Negative \$20 Negative \$20 Negative \$30

PS: Paper Stock - Identification of Paper Type SOURCE: Secondary Materials Pricing (Southeast Region)

Recycling Market Development

South Carolina's recycling industry had record-setting capital investments in 2021 and remained a significant player in the state's economy according to Commerce's Recycling Market Development team.

Capital investments surged to \$522 million in 2021 - a nearly 340 percent increase from 2020. Industry recruitment figures shoed \$1 in every \$11 in capital investment focused on new investments or expansions in recycling. In the past seven years, more than \$1.9 billion has been invested into the state's recycling industry with an estimated 3,000 jobs created.

Companies that made notable investments include Shaw Industries, Inc. (Aiken), Plastic Omnium Auto Exteriors, LLC (Anderson), PreZero US, Inc. (Oconee), Evanesce, Inc. (Hampton), Interfor US, Inc. - Summerville Division (formerly WestRock Co.) (Dorchester), and Last Step Recycling, LLC (Chester).

Improving Solid Waste Management



Recommendations for FY22

Emphasize waste reduction to achieve the state disposal goal of 3.25 p/p/d. The Office is charged by the Act to help decrease solid waste disposal. The best way to reduce disposal is to avoid generating waste.

- Create a statewide waste reduction initiative. Collaborate with local governments to gain residential support and participation.
- Research current waste reduction campaigns and determine best practices.

Reduce food waste and expand composting. Food remains the No. 1 item thrown away. Prevention and donation avoid disposal of food while composting is natural recycling.

 Grow the Don't Waste Food SC campaign to reduce food waste through prevention and donation.



- Work with stakeholders to enhance composting infrastucture.
- Assist local governments to develop and promote food waste reduction and composting initiatives.



Increase focus on scrap tire source reduction and recycling opportunities.

South Carolina - like many states - has issues with scrap tire generation, funding, markets, limited hauling, and processing vendors.

 Address funding challenges including hauling and processing costs. Partner with Commerce and other stakeholders to increase engineering applications of crumb rubber (e.g., road building material).

Strengthen regional partnerships to bolster local government recycling programs. Counties and municipalities that work together can increase recycling efficiency, reduce costs, and provide consistently clean recovered material for market.

- Collaborate with Commerce to conduct a recycling economic impact study and share with stakeholders.
- Work with local governments, SC
 Association of Counties, Municipal
 Association of South Carolina, Commerce,
 and other stakeholders to promote
 potential benefits of regionalization.



Increase business reporting. Businesses generated an estimated 60 percent of the waste stream in FY21, but only a minority reported recycling activities. Increasing business reporting will show a more comprehensive picture of recycling in the state.

- Work with local governments, Commerce, and the Recycling Market Development Advisory Council to increase recycling reporting from commercial and industrial businesses.
- Encourage more businesses to reduce waste, recycle, and use resources provided through the SC Smart Business Recycling Program.
- Partner with Commerce to develop a waste exchange for businesses.

6 Improve education/outreach on recycling contamination and correct recycling habits. Continuous effective education/outreach initiatives address these issues and will improve the efficiency and effectiveness of recycling programs.

 Encourage local governments to adopt and actively use the Recycle Right SC campaign.



 Encourage more teachers and schools to participate in the Take Action SC program that includes in-person and virtual classroom presentations.



 Create a statewide survey on recycling habits and conduct a waste characterization study in partnership with Commerce.

7 Update the State Plan. A key requirement of the Act is that DHEC develop and update a State Plan. While the publication of this report each FY provides an update to the State Plan, there has not been a stand-alone revision since 1999.

- Reflect new challenges to SWM while incorporating new technologies available.
- Revise the solid waste reduction and recycling goals.
- Provide current data to aid local governments with their solid waste plans.

Legislative Update for FY21

Each year, South Carolina continues to strengthen solid waste management within the state and Southeastern region.

Several key pieces of solid waste legislation went into effect in FY21 affecting electronics recycling, waste tire facilities, and composting/mulching.

- Electronics As part of a larger effort to revise the state's electronics recycling laws, H.4035 went into effect on May 17, 2021, to extend the S.C. Manufacturer Responsibility and Consumer Convenience Information Technology Equipment Collection and Recovery Act until December 31, 2023. Further revisions to the law are expected to be introduced in the 2022 legislative session.
- Waste Tires H.3222 went into effect on May 17, 2021 providing updates to the Waste Tire Facilities Section in the Act. These changes fill some gaps in DHEC regulating authority over waste tire facilities by allowing for the suspension, denial, or revoking of permits if permit conditions are not met.
- Composting and Mulching Updates
 to R.61-107.4 SWM: Compost and
 Mulch Production from Land-clearing
 Debris, Yard Trimmings and Organic
 Residuals went into effect on May 28,
 2021. These revisions clarify permitting
 and operating requirements, update
 closure requirements, provide adequate
 administrative mechanisms, and provide
 other regulatory text improvements.

Permitted Solid Waste Facilities



The Act requires DHEC to compile an inventory of solid waste facilities in this report.

DHEC regulates 12 types of solid waste facilities. Several permits apply to multiple facility types. For example, there are three types of landfills and transfer stations.

Beyond permits, DHEC requires registration for other solid waste activities including leadacid battery collectors, used oil transporters, waste tire haulers, and C&D debris recyclers. In FY21, South Carolina had 11 types of permitted facilities. See Table 6.1 for more information.

Table 6.2 shows rates of measurement acronyms used in this section. Tables 6.3 to 6.10 provide information on the permitted solid waste facilities by type and include FY21 data on tons

TABLE 6.1: Permitted Solid Waste Facilities in FY21

NO. OF FACILITIES	TYPE	ASSOCIATED REGULATION
138	Landfill	61-107.19
99	Composting & wood-grinding	61-107.4
66	C&D debris recyclers	Section 44-96- 360 in the Act
42	Transfer station	61-107.7
24	Processor	61-107.6
14	Waste tire	61-107.3
12	Used oil	61-107.29
11	Structural fill	61-107.19
6	Land-application	61-107.15
4	Incinerators	61-107.12
1	Soil treatment	61-107.18
0	Research development and demonstration	61-107.10

received, permitted rates, and storage limits. Landfills are addressed in Section 7.

Composting & Wood-Grinding Facilities

There are three types of composting and wood-grinding facilities – Type 1, Type 2, and Type 3 – that convert land-clearing debris, yard trimmings, and/or organics residuals into compost and mulch. Type is determined by feedstock.

Facility types include:

- TYPE 1 FACILITIES grind or compost only source separated organic residuals described as Category 1 feedstocks;
- TYPE 2 FACILITIES compost only source separated compostable materials described as Category 2 feedstocks or mixtures of Category 1 and Category 2 feedstocks: and
- TYPE 3 FACILITIES compost Category 3 feedstocks or mixtures of Category 3 feedstocks with other feedstock categories.

All feedstocks are listed in the Appendix in R.61-107.4 SWM: Compost and Mulch Production from Land-clearing Debris, Yard Trimmings, and Organic Residuals.

TABLE 6.2: Permitted Rate Legend				
СУ	Cubic Yards			
СҮРҮ	Cubic Yards Per Year			
GPY	Gallons Per Year			
TPA	Tons Per Acre			
TPD	Tons Per Day			
TPY	Tons Per Year			

TABLE 6.3: Permitted Composting & Wood-Grinding Facilities in FY21 AMOUNT RECEIVED **AMOUNT GENERATED AMOUNT SOLD** COUNTY **FACILITY NAME** (tons) (tons) (tons) TYPE 1 Aiken APAC Composting (GL Williams) Aiken City of N. Augusta Wood Chipping 7 2 **Anderson** City of Anderson Composting 54 Anderson City of Belton Composting 966 Anderson Fowler Corp. Wood Chipping Anderson Honea Path Yard Trash & Debris Composting 1,478 Willimon's Mulch Wood Chipping 150 Anderson 47 68 Bamberg Bamberg Co. Composting Beaufort ArborNature Composting & Wood Chipping 2.378 5.325 5.325 Beaufort Sea Pines Wood Chipping 4.920 5.320 4.780 Berkeley Berkeley Co. - Hwy. 52 9,671 55 **Barr Construction Wood Grinding** 416 Charleston 3.673 Charleston **Burning Acres Composting & Shredding** 1,800 1.800 Charleston **Ladson Wood Recycling** 64.222 41.875 21,296 Charleston Moberry LCD Wood Chipping 3,259 1,675 1,000 Charleston **Sunnyside Farms Composting** 420 Cherokee Cherokee Co. Composting 1,442 Chester City of Chester Composting Chester 60,412 88,742 Scotts/Hyponex Composting 79.370 Chester Town of Great Falls 390 Dillon Town of Latta Composting 1,000 1,000 Dorchester Carolina Landfill LLC 4,511 Fairfield Fairfield Co. EMD Fairfield Kaiser Enterprises Inc. Wood Grinding Florence City of Florence Composting 5,850 5,632 5,483 Florence Gilbert Dr. Composting & Wood Chipping Georgetown Georgetown Co. Landfill Composting 8,455 8,455 166 Georgetown Green Wave Contracting Inc. 126 Greenville **CA Carter Composting** 1,883 1.583 1.433 Greenville Dillard Excavating Wood Chipping Ctr. 1.065 1.148 Greenville Henson's Mulch & More Wood Chipping 3.607 3.756 3.776 Greenville Schneider Tree Care Wood Chipping 6,565 3,410 2,286 Greenville SH Carter Wood Chipping 12.891 16.093 Greenville Southern Grading I - Piney Mtn. Rd. 23,798 26,445 26,310 Greenville Southern Grading II - Fairview Rd. Greenville SR Mulch & Wood Grinding 24,595 24,595 24,595 Greenville The Daylee Grind Wood Chipping Greenville Timber Tech Inc. 2.457 1.577 728 Greenville Twin Chimneys Wood Chipping 3.838 3 838 3.838 2,010 2,010 Greenwood Greenwood Co. Mulching 10,159 Hampton Co. Composting 2.047 Hampton 1.599 13 D&S Recycling LLC 33.764 47.172 Horry Horry G&G Mining Co. LLC Composting 648 990 445 Horry Seaside Mulch 851 851 851 Cleland Ridgeland Wood Chipping 8.813 8.813 8.813 Jasper Oakwood C&D Landfill Wood Grinding Jasper

Continued on the following page

7,697

12,246

63.443

7,697

12,246

63.443

12,802

231.923

8,713

Jasper Kershaw

Lancaster

South Coast Resources Inc.

SM Smith & Sons Wood Grinding

JR Recycling

COUNTY	FACILITY NAME	AMOUNT RECEIVED (tons)	AMOUNT GENERATED (tons)	AMOUNT SOLD (tons)
		TYPE 1		
Laurens	City of Clinton Wood Processing	-	-	
Laurens	Curry Lake Wood Chipping	-	-	
Laurens	Laurens Co. Composting	427	390	187
Lee	Lee Co. Composting & Recycling	117	82	
Lexington	378 Recycle Ctr. Wood Processing	27,720	8,605	
Lexington	Carolina Materials Corp. Wood Waste Processing	7,899	3,462	1,889
Lexington	Eagle Recovery Wood Grinding	17,060	6,841	
Lexington	Lexington Co. Wood Grinding & Composting	13,957	13,957	6,903
Lexington	S&T Grading & Excavating Wood Chipping		Not Operating	
Lexington	Southeastern Disposal Wood Chipping	-	-	
Marion	City of Marion Composting	84	39	
Marion	Marion Co. Wood Chipping & Composting	-	-	-
Marlboro	McDuffie & Son Composting Ctr.	588	-	-
Newberry	City of Newberry Composting & Shredding	259	172	60
Newberry	Metts Wood Recycling	12,968	10,553	8,794
Newberry	Newberry Co. Composting	-	4,403	
Oconee	Clemson/Seneca Wood Chipping	-	-	-
Oconee	Hutch-N-Son Wood Chipping	3,483	3,483	3,712
Oconee	New Century Construction	12,187	10,387	1,344
Oconee	Oconee-Seneca Mulching	3,042	-	1,284
Pickens	City of Clemson Brush Recycling Ctr.	566	2,194	-
Pickens	Pickens Co. Wood Grinding	8,464	4,896	
Richland	City of Columbia Composting	6,000	16,263	255
Richland	Corely Construction Wood Chipping	806	1,953	823
Richland	L&L Disposal Wood Chipping	-	-	-
Richland	Mitch Hook Wood Composting	225	-	-
Richland	Richland Co. Composting & Wood Chipping	2,783	-	56
Saluda	SH Wood Waste Management	2,288	2,288	-
Spartanburg	City of Spartanburg Hwy. 295 Composting	-	-	-
Spartanburg	Fairforest Wood Recycling Ctr.	2,100	2,100	2,100
Spartanburg	Harrison Mulch & Recycling LLC	-	-	-
Spartanburg	Henson's Mulch & More Wood Chipping	2,745	2,745	2,465
Spartanburg	Wellford Landfill Composting	2,269	2,269	-
Sumter	Sumter Co. Wood Processing	10,699	4,085	1,442
Williamsburg	City of Hemingway Composting	42	-	-
York	Town of Fort Mill Composting	5,123	-	
York	City of Rock Hill Wood Chipping	-	_	-
York	City of Tega Cay Wood Chipping	887	53	68
York	River Hills Community Assoc. Composting	3,548	5,695	2,356
York	Rogers Composting	-	986	986
York	York Co. Wood Chipping	4,945	4,945	4,945
		TYPE 2		
Aiken	421 Composting	1,013	1,002	475
Aiken	GreenGo Recycling LLC	17,044	17,044	11,92
Charleston	Charleston County Composting	67,841	21,031	1,489
Greenville	Atlas Organics Composting	2,037	3,792	3,792
Horry	Horry County Composting	33,661	3,910	3,128
Oconee	Head-Lee Landscape Materials Inc.	3,300	825	825
		TYPE 3		

Solid Waste Transfer Stations

There are three classifications of transfer stations - Class 1, Class 2, and Class 3. These facilities accept and transfer solid waste from collection vehicles to larger vehicles for movement to another facility prior to its processing and disposal.

As of June 30, 2021, there were 44 permitted transfer stations – one Class 1, six Class 2, and 37 Class 3 – located across 30 counties.

C&D Debris

C&D debris is non-hazardous solid waste generated during the construction, remodeling, repair, or demolition of homes, buildings, roads, and bridges. C&D debris - as outlined in the Act - is not part of MSW. It is measured, however,

given the sheer amount of material generated. Registered C&D debris recyclers are required to report to DHEC each calendar year while other solid waste facilities report each fiscal year.

In FY21, a reported 851,850 tons of C&D debris was recovered for reuse. See Table 6.5 for additional information.

Solid Waste Processing Facilities

Processors reduce or alter the volume and chemical or physical characteristics of solid waste through processes (e.g., shredding, baling, sorting, bulking waste) prior to delivery of the waste to a recycling and/or treatment, storage, or disposal facility.

In FY21, there were 24 processors located in 17 counties as shown in Table 6.6.

Table 6.4	Table 6.4: Permitted Solid Waste Transfer Stations in FY21								
COUNTY	FACILITY NAME	PERMITTED RATE	AMOUNT RECEIVED (tons)	COUNTY	FACILITY NAME	PERMITTED RATE	AMOUNT RECEIVED (tons)		
	CLASS 1 TRANSFER	STATIONS			CLASS 3 TRANSFER STATI	ON (continued)			
Greenville	Greenville, City of	40,000 TPY	14,940	Florence	Florence	740 TPD	112,668		
	CLASS 2 TRANSFER	STATIONS		Greenville	Dia alda anno Mallaco	150 TDD	7.525		
Charleston	Mt. Pleasant, Town of	100 TPD	18,889	Greenville	Blackberry Valley	150 TPD	3,525		
Colleton	Clean Management Container Inc.	60 TPD	-	Greenville	Greer, City of	40 TPD	1,958		
Dorchester	Summerville, Town of	200 TPD	11,628	Horry	Myrtle Beach, City of	400 TPD	33,498		
Greenville	MRR Upstate	500 TPD	43,604	Horry	N. Myrtle Beach, City of	250 TPD	16,357		
Jasper	Carolina Containers of Beaufort	500 TPD	44,433	Lancaster	Lancaster, City of	315 TPD	34,863		
Spartanburg	Broadcast Drive/J&B	1,000 TPD	87,968	Laurens	Container Corp. of	800 TPD	20,721		
	CLASS 3 TRANSFER	STATION			Carolina				
Anderson	Anderson-Oconee	1,500 TPD	Facility Closed	Laurens	Laurens Co.	100 TPD	4,255		
Anderson	Pendleton	500 TPD	_	Lexington	Lexington Co. Municipal	2,000 TPD	144,384		
Bamberg	Bamberg Co.	250 TPD	10,618	Marlboro	Bennettsville, City of	50 TPD	5,218		
Barnwell	Barnwell Co.	200 TPD	14,028	Newberry	Newberry Co.	400 TPD	45.245		
Beaufort	ArborNature	240 TPD	Not Yet Open	Newberry	Newberry Co.	400 170	43,243		
Beaufort	Haig Point	15 TPD	269	Oconee	Oconee Co.	300 TPD	54,914		
Beaufort	Melrose	15 TPD	810	Orangeburg	Orangeburg Co.	300 TPD	69,404		
Beaufort	Pro Disposal	500 TPD	-	Pickens	Pickens Co.	400 TPD	56.782		
Charleston	Carolina Processing & Recycling	2,000 TPD	339,091	Spartanburg	Greer Municipal	1,200 TPD	195,076		
Cherokee	Cherokee Co.	800 TPD	39,230		6 1 1 60 6	200 TDD			
Chester	Chester, City of	200 TPD	20,929	Spartanburg	Spartanburg, City of	200 TPD	_		
Clarendon	Clarendon Co.	250 TPD	-	Sumter	Sumter Co.	400 TPD	69,537		
Colleton	Colleton Co.	115 TPD	21,316	Union	Union, City of	21 TPD	3.601		
Darlington	Darlington Co.	95 TPD	18,781						
Dillon	Dillon Co.	250 TPD	45,550	York	Container Company of Carolina (Fort Mill)	1,200 TPD	181,634		
Edgefield	Tri-County	320 TPD	38,496						
Fairfield	Fairfield Co. EMD	320 TPD	18,855	York	York Co.	800 TPD	137,788		

		AMOUNT	AMOUNT	AMOUNT	AMOUNT
COUNTY	FACILITY NAME	RECEIVED (tons)	REMAINING FROM CY19 (tons)	RECOVERED (tons)	AMOUNT DISPOSED OF (tons)
Abbeville	Long Cane Land Clearing LLC	150	1,410	5,020	-
Aiken	Atomic Sand LLC	_	-	-	-
Aiken	Double H Mine Landfill	-	-	-	-
Aiken	GL Williams & Daughter CDR	2,526	1,873	3,869	N/A
Aiken	GreenGo Recycling CDR	5,882	2,046	4,102	-
Aiken	Hilltop CDR	1,135	500	561	5
Anderson	2G Properties	2,641	-	2,641	N/A
Anderson	Clemson University	1,221	57,275	58,496	N/A
Anderson	Enterprise Material Handling Fontaine Construction of Anderson CDR	547	2.500	547	N/A
Anderson	Greenpointe CDR	10,900	,	11,100	N/A
Anderson Barnwell	Owens Construction CDR	12,771	10,760	12,771	4,023
Beaufort	Ulmer Brothers CDR	186,391	5,020	182,427	186,391
Berkeley	Spring Grove Landfill CDR	979	3,020	16,244	3,084
Charleston	Ladson Wood Recycling CDR	1,765	3,938	2,829	3,007
Charleston	Gulf Stream Construction Company Inc CDR	2,618	-	2,618	N/A
Charleston	Landscape Pavers CDR	9,090	4,020	815	N/A
Charleston	Martin Marietta Charleston Rail CDR		-,-20	_	- 4/7
Charleston	Sanders Brothers CDR	45,001	79,913	65,472	28
Cherokee	CGD Construction	12,375	1,700	6,175	N/A
Cherokee	Cherokee County	2,493	-	2,493	N/A
Chesterfield	Carolina Scrap Iron and Metal	546	1	545	N/A
Chesterfield	Furr Grading CDR	5,707	21,296	4,052	N/A
Colleton	Colleton County	355	133	5,477	2,171
Darlington	DHK Development LLC	2,764	-	2,764	N/A
Dillon	Little Rock Recycle CDR	-	2	-	-
Florence	Cilbert Drive Mine	-	-	-	N/A
Florence	Pee Dee Environmental CDR	3,552	2,142	6,754	N/A
Georgetown	Green Wave Contracting CDR R&R Metal CDR	8,310	2,000	-	-
Georgetown Greenville	Bailey Old Pelzer	400	400	400	_
Greenville	Bailey Piedmont HWY	2,100	2,100	2,100	_
Greenville	CA Carter	10,102	8,500	14,045	N/A
Greenville	Eco Waste Services	4,351	1,152	4,531	13
Greenville	Mack Lindsey CDR	2,279	-	1,800	-
Greenville	Vulcan Construction Materials Lakeside CDR	_	-	_	_
Greenville	Waste Industries Shiloh Landfill CDR	2,219	-	2,219	-
Greenwood	Greenwood County CDR	4,190	3,715	5,405	_
Horry	E-Z Dump	28,823	-	22,200	322
Horry	G&G Mining CDR	107	1,000	498	498
Horry	Lee Disposal Services CDR	4,072	-	4,072	1,179
Horry	Red Hill CDR	56,484	1,250	55,237	N/A
Horry	Vulcan Construction Materials CDR	40	-	-	-
Jasper	South Coast Resources CDR	-	-	-	-
Kershaw	Jeremy Ray Construction CDR	4,730	6,351	6,861	-
Lancaster	Zero Waste Recycling CDR	13,440	262	13,150	N/A
Lexington	Carolina Materials	2,787	3,000	3,800	N/A
Lexington Lexington	Lexington County CDR S&T Recycling CDR	2,106 4,471	117 2,200	2,106 3,175	_
Oconee	Hutch-N-Son Construction CDR	1,380	375	1,574	_
Oconee	New Century Construction CDR	13.050	2,415	13,050	N/A
Oconee	Oconee County Camp Road CDR	1,075	20	15,050	-
Oconee	Oconee County Landfill CDR	12,268	_	11,164	2
Richland	Carolina Concrete & Asphalt Recycling Inc.	76,108	820	61,168	122
Richland	Carolina Wrecking		CLOS		
Richland	Richardson Construction Co CDR	1,862	4,177	5,469	N/A
Spartanburg	Concrete Recycling	36,212	66,806	98,451	N/A
Spartanburg	DEMTEK	7,332	1,405	5,718	427
Spartanburg	Hanson Aggregates Southeast CDR	6,681	7,348	_	N/A
Spartanburg	Larry Price CDR	450	450	N/A	N/A
Spartanburg	Vulcan Construction Materials Lyman Site CDR	_	-	-	-
Spartanburg	Waste Connections CDR	38,003	-	-	38,003
York	Buddy Clawson Construction	5,612	1,186	4,206	N/A
York	Martin Marietta Rock Hill Quarry CDR	3,640	63,382	101,749	_
York	Warren Norman CDR	0	1,100	180	N/A
York	York County Landfill CDR	2,845	11,771	9,750	N/A

Waste Tire Facilities

There are two types of waste tire facilities in the state – collectors and processors. Processors recover reusable by-products from waste tires or cut, burn, or alter waste tires so the tires are no longer whole. This includes baling, compacting and pyrolysis. In FY21, there were 14 facilities located in 13 counties as seen in Table 6.7.

TABLE 6.6: Permitted Solid Waste Processing Facilities in FY21

COUNTY	FACILITY NAME	PERMITTED RATE	AMOUNT RECEIVED (tons)	
С	&D DEBRIS PROCESSING	FACILITIES		
Aiken	Thompson Building Wrecking	50 TPD	18,890	
Anderson	ACE Environmental	50,000 TPY	9,582	
Beaufort	Pro Disposal Bay Pines	350 TPD	39,133	
Greenville	SH Carter	225 TPD	11,427	
Greenwood	Greenwood Processing and Recycling Facility	21,840 TPY	14,411	
Horry	Horry County SWA	72,800 TPY	21,498	
Jasper	Pro Disposal (Pearlstine Dr.)	400 TPD	-	
Richland	Corley Construction	15 TPD	2,407	
CLAS	S 3 INDUSTRIAL PROCES	SING FACILITIE	S	
Calhoun	Regulatory Solutions Inc.	25,000 TPY	13,204	
Colleton	American Bio-Mass	9,170 TPY	11,967	
Colleton	CMEG Inc.	5,200 TPY	6,922	
Dorchester	Geocycle LLC	150,000 TPY	23,147	
Greenville	VLS Recovery Systems	150,000 TPY	59,201	
Lexington	Crandall Corporation	2,491 TPY	658	
Spartanburg	JBR Environmental Services	52,000 TPY	25,532	
Sumter	Giant Resource Recovery	104,000 TPY	6,791	
CI	ASS 3 MSW PROCESSING	G FACILITIES		
Aiken	N. Augusta Regional Material Recovery	250 TPD	40,598	
Berkeley	Repower	265,000 TPY	130,032	
Greenville	Piedmont Processing	468,000 TPY	77,429	
Spartanburg	A1 Transfer & Recycling Inc.	39,000 TPY	25,556	
	ORGANIC PROCESSING F	ACILITIES		
Richland	Waste 2 Energy LLC	48,000 TPY	Not Active	
C&D DEBRIS	/ CLASS 3 INDUSTRIAL PI	ROCESSING FA	ACILITIES	
Lee	Lee County	195,000 TPY	82,469	
C&D DEB	RIS / CLASS 3 MSW PROC	ESSING FACIL	ITIES	
Dorchester	Pepperhill	1,200 TPD	73,436	
Greenville	Fennell Container - Greenville Processing	2,400 TPD	272,774	

Used Oil

There are two types of used oil facilities – processors and burners. Processors are operations designed to produce or make used oil more amenable for production of fuel oils, lubricants, and other products. Burners refer to facilities that burn off-specification used oil for energy recovery. In FY21, there were 12 facilities in eight counties as seen in Table 6.8.

TABLE 6.7: Permitted Waste Tire Facilities in FY21

COUNTY	FACILITY NAME	STORAGE LIMIT
	WASTE TIRE COLLECTOR	≀S
Beaufort	Beaufort County	2,900 tires
Charleston	Gerald's Tires	5,200 tires
Cherokee	Cherokee County	1 tractor trailer
Fairfield	Fairfield County	1,800 tires
Greenville	Twin Chimneys	3 tractor trailers
Lancaster	Lancaster County	1,850 tires
Pickens	Pickens County	2,000 tires
Sumter	Kiln Direct	4,250 tires
Union	Union County	1,200 tires
	WASTE TIRE PROCESSOR	RS
Aiken	SC Tire Processing	437,000 tires
Berkeley	Envirogreen St. Stephen	187.5 tons
Charleston	Tower Waste Tire Processing	•
Dorchester	Argos Cement	100 tractor trailers
Edgefield	Ridge Recyclers Waste Tire Processing	30,000 tires

Not Accepting Tires NOTE: For a list of registered waste tire haulers, visit scdhec.gov/waste-tire-haulers.

TABLE 6.8: Permitted Used Oil Facilities in FY21

COUNTY	FACILITY NAME	PERMITTED RATE
USED O	IL BURNERS (OFF-SPECIF	FICATION)
Dorchester	Argos Cement	9,250,000 GPY
Dorchester	Giant Cement	5,000,000 GPY
Orangeburg	Holcim	49,000 TPY
	USED OIL PROCESSORS	
Chester	Southeastern Petroleum	4,752,000 GPY
Dorchester	Universal Environmental Services	333,700 GPY
Greenville	Holston Group	150,000 TPY
Greenville	VLS Recovery	8,320,000 GPY
Richland	Dilmar Fluid Services	160,000 GPY
Spartanburg	Taylor Enterprises	500,000 GPY
Sumter	Giant Resource Recovery	No Permitted Limit
Sumter	Kiln Direct	4,000,000 GPY
York	Diversified Recycling	2,000,000 GPY

Structural Fill

A structural fill is the filling of a natural low-lying area with land-clearing debris, hardened concrete/cured asphalt, bricks, and/ or masonry blocks for future beneficial use. These fills may not provide a structural base for building purposes.

In FY21, there were 11 permitted structural fills as seen in Table 6.9.

Land Application & Soil Treatment Facilities

Land application permits refer to builders, farmers, and others that place non-hazardous solid waste on or into soil that is being used for agricultural, silvicultural, and horticultural beneficial purposes and not as a means of disposal.

In FY21, there were six facilities located in six counties as shown in Table 6.10. Soil treatment facilities treat contaminated (e.g., by petroleum) soil. In FY21, there was one facility permitted as shown in Table 6.10.

Incinerators

There are two types of incinerators – solid waste and air curtain. Currently, there are no permitted solid waste incinerators in the state.

Air curtain incinerators are used to reduce the volume of land-clearing debris. All four air curtain incinerators were located in two neighboring counties as seen in Table 6.11.




TABLE 6.9: Permitted Structural Fills in FY21 **COUNTY FACILITY NAME** Aiken **Aiken County Anderson** Wayne Simmons Greenwood **Grace Street Water Plant** Kahm Farms #11 Horry Lancaster Society Lane Oconee Larry Hinkle **Powder Mill Pickens Larry Price Spartanburg** Barnwell Rd. Union York Hwy. 97 Ramsey

Town of Clover

York

Facilities in FY21										
COUNTY	FACILITY NAME	PERMITTED RATE								
	LAND APPLICAT	ION								
Lancaster	Bowers Fibers	10 TPA								
Laurens	Country Fresh	10 TPA								
Lexington	Mungo Homes	No Permitted Limit								
Marlboro	Domtar Paper	10 TPA								
Richland	International Paper - Union Camp	No Permitted Limit								
Union	McFarland Cascade Holdings	10 TPA								
	SOIL TREATME	NT								
Sumter	TK Tank Services	15,000 TPY								

TABLE 6 10 Other Permitted Solid Waste

TABLE 6.11: Permitted Air Curtain Incinerators in FY21										
COUNTY	FACILITY NAME	MAXIMUM STORAGE LIMIT	AMOUNT RECEIVED (tons)							
Beaufort	Haig Point	700 CY	183							
Beaufort	Ulmer Brothers	500 tons	14,568							
Beaufort	Oliver's Clean Burn	1,620 CY	7,211							
Jasper	Coastal Debris	13,000 TPY	195							

Landfills & Disposal

The Act and subsequent regulation require permitted public and private solid waste facilities to report to DHEC the amount and type of solid waste disposed of, incinerated, or exported. The types of solid waste measured are:

- MSW as defined in the Act: and
- TSW which is all solid waste disposed of including MSW, C&D debris, ash, industrial process waste, processed tires, and land-clearing debris.

Almost all solid waste not recovered is disposed of in landfills with a small amount incinerated or exported. In FY21, South Carolina had 138 permitted solid waste landfills as seen in Table 7.1. Tables 7.3 to 7.15 show all disposal information for FY21.

MSW

Table 7.2 provides the sources of generation and types of material included in MSW. MSW is the

TABLE 7.1: S.C. Landfill Classifications									
ТҮРЕ	NUMBER OF FACILITIES IN FY21	WASTE ACCEPTED							
Class 1	32	Land-Clearing Debris							
Class 2	78	C&D Debris, Land-Clearing Debris, and Industrial Process Waste							
Class 3	28	MSW, C&D Debris, and Industrial Process Waste							

second largest component of TSW. Here are key takeaways on MSW disposal from FY21.

- The amount of MSW disposed of was 3,772,282 tons – an increase of 230,543 tons (6.5 percent) from FY20.
- Overall, 77 percent of the MSW generated in South Carolina was disposed of - the remainder being recycled.
- The state's MSW disposal rate rose to 4.0 p/p/d from 3.8 p/p/d.

See Tables 7.3 through 7.8 for additional information.

TABLE 7.2: Sources & Examples of MSW										
SOURCES	WASTE ACCEPTED									
Residential (e.g., single-family homes, multi-family homes)	Appliances, bottles, cans, jars, cardboard, newspaper, paper, food waste, yard trimmings, clothing, electronics									
Commercial (e.g., office buildings, retail establishments, hotels, restaurants)	Cardboard, office paper, cafeteria waste (e.g., food, bottles, cans), yard trimmings									
Institutional (e.g., schools, libraries, hospitals, prisons)	Books, cardboard, office paper, cafeteria waste (e.g., food, bottles, cans), yard trimmings									
Industrial Office/ Packaging (e.g., warehouses, manufacturing facilities)	Cardboard, office paper, wood pallets, plastic film, cafeteria waste (e.g., food, bottles, cans)									

TABLE 7.3: Disposal in South Carolina by FY										
	FY17	FY18	FY19	FY20	FY21					
MSW Disposed Of (tons)	3,295,360	3,085,994	3,452,678	3,541,739	3,772,282					
MSW Disposed Of (p/p/d)	3.6	3.3	3.7	3.8	4.0					
TSW Disposed Of (tons)	9,381,361	6,926,363	9,023,631	9,399,943	11,436,163					
TSW Disposed Of (p/p/d)	10.4	7.6	9.7	10.0	12.2					

TSW

MSW is limited to specific items and sources. TSW is unlimited and accounts for all solid waste generated, disposed of, and recovered (e.g., MSW, C&D debris, ash, processed tires, industrial process waste, land-clearing debris, natural disaster debris, other waste) from all sources. In turn, TSW provides a more representative picture.

Here are key takeaways on TSW disposal from FV21

- The amount of TSW generated by South Carolinians (disposed of and recycled) was 16,811,066 million tons in FY21 – an increase of 2,193,455 tons (15 percent) from the previous FY.
- About 11.5 million tons were disposed of, incinerated or exported - the remainder being recycled. The vast majority of TSW was disposed of in Class 3 landfills as seen in Charts 7.4 and 7.5.

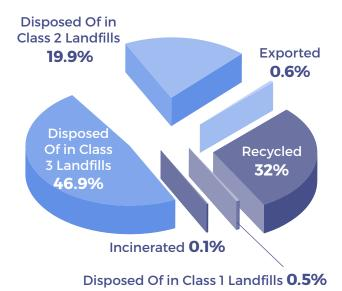
- Two counties reported the incineration of 22,158 tons of land-clearing debris.
 South Carolina currently does not have any permitted MSW incinerators.
- The state's TSW landfilled/incinerated/ exported was 12.2 pounds per person per day (p/p/d). Table 7.18 provides more in-depth disposal information.

Imported & Exported Solid Waste

South Carolina both imports and exports solid waste. The vast majority of imported solid waste is MSW but may include other material. The majority of all solid waste is disposed of in Class 3 landfills.

For reporting purposes, imported solid waste is not counted as part of the state's solid waste generation since the waste is generated out of the state. Waste generated in South Carolina and waste exported to other states is counted.

CHART 7.4: TSW Generated by South Carolina in FY21



Total TSW Generated in South Carolina:

16.811.066 TONS

CHART 7.5: TSW Disposed of in Class 3 Landfills from South Carolina and Out-of-State by Type of Waste in FY21



Total TSW Disposed Of in Class 3 Landfills:

8,672,384 TONS

Here are key takeaways on the import and export of solid waste in FY21.

- South Carolina accepted 794,610 tons of out-of-state solid waste for disposal in Class 3 landfills.
- Solid waste was imported from Georgia (9 percent), Massachusetts (12 percent), North Carolina (45 percent), New York (30 percent), and other states (4 percent).
- Nine Class 3 landfills accepted imported waste either by direct haul or through a solid waste processing facility.
- South Carolina exported 102,561 tons of TSW in FY21. Six counties - Anderson (3 percent), Chester (1 percent), Lancaster (1 percent), Oconee (50 percent), Pickens (<1 percent), and York (43 percent) - accounted for the exported waste. All was sent to landfills in Georgia and North Carolina.

Class 1 Landfills

Only land-clearing debris can be disposed of in Class 1 landfills. However, land-clearing debris can also be disposed of in Class 2 landfills.

The amount of material disposed of in Class 1 landfills was 90,396 tons – a decrease of 15,795 tons (almost 14 percent) from FY20. See Table 7.8 for additional information.

Class 2 Landfills

Class 2 landfills accept three types of waste:

- 1. C&D debris:
- Land-clearing debris (e.g., trees, stumps, wood chips generated from land-clearing activities, yard trimmings that have not come into contact with petroleum products or hazardous constituents): and
- Industrial process waste (e.g., scraps and by-products from the manufacturing process).

In FY21, the amount of material disposed of in Class 2 landfills was 3,467,154 tons – an increase of 109,151 tons (about 3 percent) from FY20.

See Table 7.9 for more information.

Class 3 Landfills

Class 3 landfills are identified as commercial or non-commercial - with the latter designation signifying that landfill only accepts waste generated on-site under the same ownership or control of the facility. Class 3 landfills accepted MSW, C&D debris, and industrial process waste.

See Figure 7.11 on page 25 for a map of Class 3 landfill locations at the close of FY21.

FIGURE 7.6: Counties Importing Solid Waste in FY21

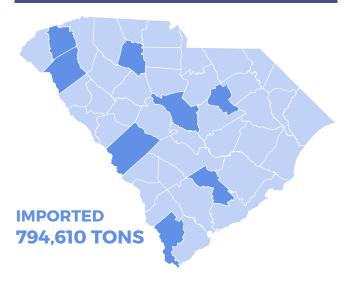


FIGURE 7.7: Counties Exporting Solid Waste in FY21



COUNTY	FACILITY NAME	PERMITTED DISPOSAL RATE (tons/year)	AMOUNT DISPOSED OF (tons)
Aiken	GL Williams & Daughter CDR	625	55
Aiken	Jack Wood	520	CLOSED
Aiken	John Swearinger	1,000	45
Aiken	Miller's Landfill	20,000	-
Aiken	Shiloh Heights (Toby Marks)	4,800	6,066
Aiken	B&W Excavating (Mt. Arthur Pit)	15,000	6,252
Anderson	City of Belton	3,600	967
Anderson	Starr (Anderson County)	26,000	17,393
Berkeley	Berkeley County	15,000	10,218
Edgefield	Pioneer Clearing	20,000	9,219
Greenville	Norris	250	225
Greenwood	BHC Trucking	6,500	-
Lancaster	Lancaster County	3,500	360
Laurens	HR Garrett	20,000	351
Lexington	378 Recycle Center	100,000	2,838
Lexington	Southeastern Disposal	11,600	-
Lexington	Town of Batesburg-Leesville	2,000	633
Newberry	Metts	3,000	2,415
Oconee	Clemson-Seneca	3,000	317
Oconee	New Century Construction (Wells Hwy)	15,000	12,186
Oconee	Paul Woody	1,500	395
Richland	L&L Disposal	30,000	-
Richland	Sharpe's Contracting Services	75	74
Saluda	Lake Murray Area (Goff)	40,000 CYPY	311
Spartanburg	Brown	3,000	850
Spartanburg	Cliffdale Road	150,000	450
Spartanburg	Jeff Thomas	2,600	-
Spartanburg	PAR Grading & Hauling	2,600	9,370
Spartanburg	Roger Owens	900	-
Union	City of Union	2,500	1,257
York	Clawson	50,400 CYPY	2,901
York	Creekside of York County	5,500	5,250
TOTAL			90,39

Tipping Fees

Here are the average fees calculated from the reported data for FY21:

- Class 1: \$5/ton Of the 32 permitted Class 1 landfills, 13 reported an average tipping fee;
- Class 2: \$20/ton Of the 79 permitted Class 2 landfills, 55 reported an average fee; and
- Class 3: \$38/ton Of the 17 Class 3 commercial landfills required to report tipping fees, 15 facilities reported fees.

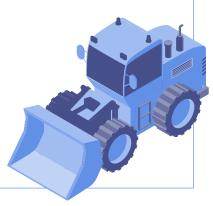


TABLE 7.9:	Class 2 Landfi	II Dispos	al and E	stimate	ed Remainin	g Life in FY21			
COUNTY	LANDFILL	PERMITTED DISPOSAL RATE (tons/year)	AMOUNT DISPOSED (tons)	REMAINING LIFE (years)	COUNTY		PERMITTED DISPOSAL RATE (tons/year)	AMOUNT DISPOSED OF (tons)	REMAINING LIFE (years)
	COMMERCIAL	LANDFILLS				COMMERCIAL LAND	FILLS (contin	nued)	
	PUB					PRIV	ATE		
Abbeville	Abbeville Co.	53,994	9,089	176	Chesterfield	Furr Facility	85,655	52,132	26
Aiken	Aiken Co Barden	80,000	62,000	15	Dorchester	Carolina Landfill	262,342	203,409	17
Aiken	Aiken Co Wagener	134,766	4,600	40	Florence Greenville	Pee Dee Environmental WI Shiloh	892,000 128,000	164,014 91,660	19
Anderson	Clemson	25,000	7	22	Jasper	Oakwood	188,000	51,305	20
	University				Kershaw	L&L Disposal	250,000	147,951	59
Bamberg	Bamberg Co.	44,441	16,677	36	Kershaw	Pine Hill	170,000	105,225	66
Barnwell	Barnwell Co.	32,000	7,887	13	Lancaster	Mining Road	200,000	42,879	59
Berkeley	Berkeley Co.	214,703	98,691	3	Laurens	Curry Lake	241,591	93,790	12
Calhoun	Calhoun Co.	13,500	1,239	2	Lexington	Carolina	240,000	54,496	3
Charleston	Bees Ferry	182,000	10	1		Materials			
Cherokee	Cherokee Co.	70,000	16,587	20	Lexington	S&T Recycling	57,200	9,012	25
Cherokee	Gaffney, City of	8,930	3,480	22		LLC	120.000	F / F C /	
Chester	Chester Co.	54,800	10,844	1	Lexington	Southeastern Associates	120,000	54,564	9
Clarendon	Clarendon Co.	60,000	22,616	11	Marion	Sandlands	206,500	102,250	28
Colleton	Colleton Co.	30,000	19,485	12	Newberry	Southeast	208,000	103,288	4
Darlington	Darlington Co.	65,200	14,167	60	Newberry	Resource	200,000	103,200	7
Dillon	Dillon Co.	61,700	17,246	6		Recovery LLC			
Florence	Florence Co.	25,000	-	20	Pickens	Hwy 93 - MRR	70,500	-	-
Florence	Lake City	12,900	12,934	9	Richland	Carolina Grading	122,400	-	72
Georgetown	Georgetown Co.	51,000	3	18	York	Coltharp	106,418	36,657	3
Greenville	Twin Chimneys	137,157	58,421	19	York	Rogers	24,000	2,800	1
Greenwood	Greenwood Co.	47,984	8,149	15	NON-	COMMERCIAL PRIVAT	TELY OWNED	LANDFILLS	
Hampton	Hampton Co.	12,600	4,272	41		PUBI	LIC		
Horry	Horry Co.	250,000	153,266	-	Aiken	Savannah River	30,000	2,724	14
Kershaw	Kershaw Co.	30,000	29,109	30	Allega	Site 288-F	120,000	20.010	70
Laurens	Clinton, City of	13,000	51	33	Aiken	Savannah River Site 632-G	120,000	28,910	32
Lexington	Lexington Co.	216,000	96,161	20		PRIVA	ATE		
Marion	Marion Co.	135,350	35,891	5	Aiken	Owens Corning -	60,000	8,976	4
Oconee	Oconee Co.	37,615	59,006	3		Aiken	·		
Orangeburg	Orangeburg Co.	81,000	23,743	34	Anderson	Owens Corning -	60,000	9,435	89
Pickens	Easley	30,000	22,342	1	Davidaday	Anderson	NDD	110 705	1.0
Richland	Richland Co.	200,000	42,826	7	Berkeley	WestRock Charleston Kraft	NPD	118,785	46
Spartanburg	Wasp Nest Rd.	122,161	123,445	8		Harvey Tract			
Sumter	Sumter Co.	51,332	49,102	11	Calhoun	DAK Americas	NPD	1,812	9
Williamsburg	Williamsburg Co.	54,370	7,190	6	DarliIngton	Sonoco Products	50,000	-	_
York	York Co.	96,632	54,795	2	Glorence	WestRock	103,032	5,492	7
	PRIV	ATE			Georgetown	International	200,000	27,316	12
Aiken	Hilltop C&D	57,500	25,591	3	1	Paper -			
Aiken	Rainbow Falls	147,557	110,160	49	Marlboro	Georgetown Domtar Paper	12,000	1,802	52
Allendale	Appleton	21,000	20,461	13	Orangeburg	Brewer	50,000	1,002	# #
Anderson	Enterprise Material	118,619	89,014	17	Richland	International Paper - Eastover	NPD	157,000	6
Anderson	Greenpointe	57,000	29,610	15	Spartanburg	Kohler Company	10,000	3,925	116
Anderson	First Quality	32,000	2,452	24		Tindall	NPD	_	H
	Tissue				Williamsburg	DSM Nutritional	80,000	1,807	26
Anderson	Starr	43,300	26,600	15		Products			
Beaufort	Barnwell Resources, Inc.	156,000	113,611		York	New-Indy Catawba	20,000	5,429	42
Charleston	Spring Grove	500,000	240,842	53	TOTAL			3,467,154	

Not Reported NOTE: The remaining life of Class 2 landfills is reported in months then converted to years.

FIGURE 7.10: Permitted Class 3 Landfills in FY21

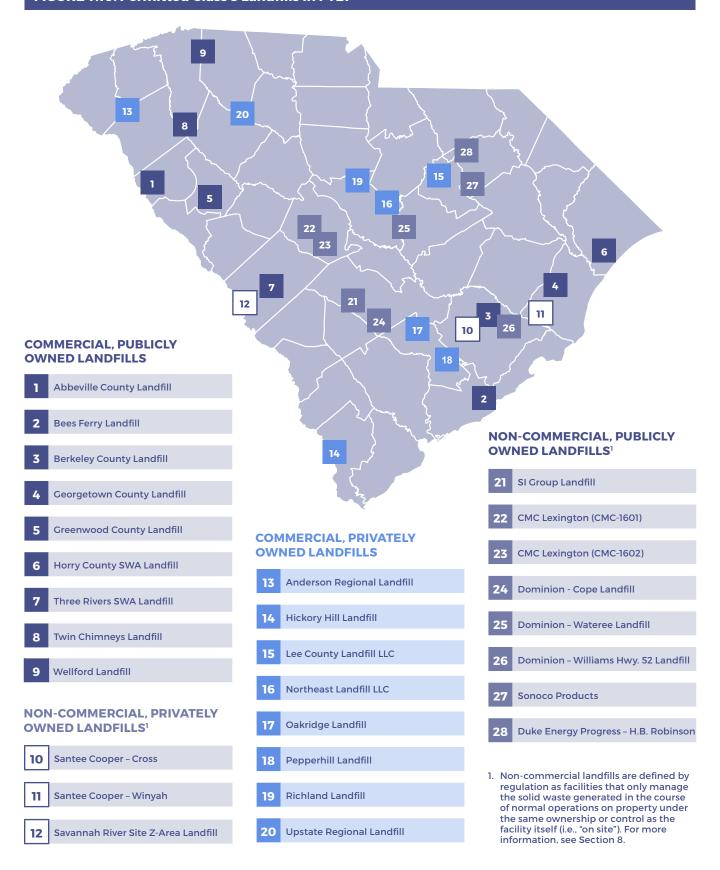


TABLE 7.11: Peri	mitted Clas	ss 3 Landi	fills Remai	ning Capac	ity & Disp	osal in Ton	s in FY21	
NAME OF LANDFILL	COUNTY	PERMITTED DISPOSAL RATE (tons/year)	AMOUNT DISPOSED OF (tons)	ESTIMATED REMAINING AIRSPACE (cubic yard)	RATE OF COMPACTION (tons/cubic yard)	ESTIMATED REMAINING CAPACITY OF FACILITY (tons)	ESTIMATED REMAINING LIFE OF FACILITY BASED ON PERMITTED DISPOSAL RATE (years)	ESTIMATED REMAINING LIFE OF FACILITY BASED ON CURRENT DISPOSAL RATE (Years)
			COMMERCIALL	Y OPERATED L	ANDFILLS			
				PUBLIC				
Abbeville Co.	Abbeville	46,000	16,310	99,667	0.6	59,800	1.3	3.7
Bees Ferry	Charleston	316,709	178,874	5,531,447	0.7	3,872,013	12.2	21.6
Berkeley Co.	Berkeley	1,000,000	217,756	4,385,488	0.7	3,069,842	3.1	14.1
Georgetown Co.	Georgetown	229,582	82,556	3,477,815	1.0	3,477,815	15.1	42.1
Greenwood Co.	Greenwood	150,000	92,727	2,357,689	0.7	1,650,382	11.0	17.8
Horry County SWA	Horry	750,000	286,273	2,445,814	1.0	2,445,814	3.3	8.5
Three Rivers SWA	Aiken	500,000	299,641	39,223,938	0.7	27,848,996	55.7	92.9
Twin Chimneys	Greenville	500,000	362,267	37,194,223	0.8	29,755,378	59.5	82.1
Wellford	Spartanburg	260,000	167,695	7,205,516	0.7	4,971,806	19.1	29.6
				PRIVATE				
Anderson Regional	Anderson	588,000	489,672	5,235,470	0.9	4,711,923	8.0	9.6
Hickory Hill	Jasper	302,000	197,338	2,094,235	1.0	2,094,235	6.9	10.6
Lee County	Lee	1,944,939	586,466	20,127,560	1.0	20,127,560	10.3	34.3
Northeast	Richland	529,600	154,034	5,294,906	1.0	5,294,906	10.0	34.4
Oakridge	Dorchester	1,144,000	789,919	15,168,198	1.0	15,168,198	13.3	19.2
Pepperhill	Dorchester	214,500	-	491,575	1.0	491,575	2.3	N/A
Richland	Richland	1,288,209	1,057,756	26,069,420	0.8	21,116,230	16.4	20.0
Upstate Regional	Union	910,000	858,979	65,074,100	0.9	57,915,949	63.6	67.4
	ı		NON-COMME	RCIAL PUBLICLY	OWNED			
Santee Cooper - Cross	Berkeley	1,615,000	94,135	23,720,585	1.4	16,249	0.0	0.2
Santee Cooper - Winyah	Georgetown	3,750,000	1,033,585	10,999,031	1.7	9,074	0.0	0.0
SRS Z-Area	Aiken	N/A	23,450	34,564,116	N/A	N/A	N/A	N/A
			NON-COMMER	CIAL PRIVATEL	Y OWNED			
CMC - 1601	Lexington	N/A	-	N/A	N/A	N/A	N/A	N/A
CMC - 1602	Lexington	300,000	69,540	1,503,683	1,600	1,202,946	4.0	17.3
Dominion - Cope	Orangeburg	350,000	33,984	14,593,995	N/A	N/A	N/A	N/A
Dominion - Wateree	Richland	3,000,000	5,294	14,857,557	N/A	N/A	N/A	N/A
Dominion - Williams Hwy. 52	Berkeley	500,000	56,833	14,196,985	N/A	N/A	N/A	N/A
Duke Energy Progress - HB Robinson	Darlington	2,400,000	1,482,051	2,065,151	1.3	1,353	0.0	0.0
SI Group	Orangeburg	N/A	17,891	122,006	1.0	175,122	0.0	1.4
Sonoco Products	Darlington	60,000	17,351	1,241,558	2.0	N/A	N/A	N/A

TABLE 7.12: Di	sposa	l at Pe	rmitte	d Clas	s 3 La	ndfills	by Or	igin of	f Wast	e in Tor	ns in F	Y21		
COUNTY OR STATE OF ORICIN	ABBEVILLE COUNTY	ANDERSON REGIONAL	BEES FERRY	BERKELEY COUNTY	CMC LEXINGTON (CMC-1601)	CMC LEXINGTON (CMC-1602)	DOMINION - COPE	DOMINION - WATEREE STATION	DOMINION - WILLIAMS	DUKE ENERCY PROGRESS - HB ROBINSON	GEORGETOWN	GREENWOOD	HICKORY HILL	HORRY COUNTY
Abbeville	15,335	650	_	_	_	_	_	_	_	_	_	_	_	_
Aiken	_	6	_	_	_	_	-	_	_	_	_	_	_	_
Allendale	-	-	-	-	-	_	-	_	-	-	-	-	2	-
Anderson	413	108,673	-	-	_	-	-	-	-	-	-	-	-	-
Bamberg	-	-	-	-	-	-	-	-	-	-	-	-	-	-
Barnwell	-	-	-	-	-	-	-	-	-	-	-	-	-	-
Beaufort	-	-	-	-	-	-	-	-	-	-	-	-	153,286	-
Berkeley	-	-	-	144,518	-	-	-	-	56,833	-	-	-	-	-
Calhoun	-	-	-	-	-	-	-	-	-	-	-	-	-	-
Charleston	-	-	116,339	5,600	-	-	-	-	-	-	-	-	-	-
Cherokee	-	-	-	-	-	-	-	-	-	-	-	-	-	-
Chester Chesterfield	-	32	-	-	-	-	-	-	-	-	-	-	-	_
Clarendon		_	-	-	-	_	-	-	_	-	_	_	_	_
Colleton	_	_	_	-	-	-	_	-	_	_	_	_	_	_
Darlington	_	_	_	_	_	_	_	_	_	1,482,051	_	_	_	_
Dillon	_	_	_	_	_	_	_	_	_	-	_	_	_	-
Dorchester	-	-	-	6	-	_	-	-	-	-	-	-	-	-
Edgefield	-	1	-	_	-	_	-	_	-	-	_	-	-	-
Fairfield	-	_	-	_	_	_	-	_	_	-	_	-	_	-
Florence	-	-	-	-	-	-	-	-	-	-	3,780	-	-	-
Georgetown	-	-	-	-	-	-	-	-	-	-	73,817	-	-	-
Greenville	-	27,373	-	-	-	-	-	-	-	-	-	-	-	-
Greenwood	11	14	-	-	-	-	-	-	-	-	-	92,727	-	-
Hampton	-	-	-	-	-	-	-	-	-	-	-	-	8,250	-
Horry Jasper	_	-	-	-	-	_	-	-	-	-	-	_	33,576	250,066
Kershaw	_	_	_	_	_	_	_	_	_	_	_	_	33,370	
Lancaster	_	_	_	_	_	_	_	_	_	_	_	_	_	_
Laurens	_	153	_	_	_	_	_	_	_	_	_	_	_	_
Lee	_	_	_	_	_	_	_	_	_	_	_	_	_	_
Lexington	-	2	-	-	-	69,540	-	-	-	-	-	-	-	-
Marion	-	-	-	-	-	-	-	-	-	-	-	-	-	-
Marlboro	-	-	_	_	-	_	-	_	-	-	-	-	-	-
McCormick	551	-	-	-	-	-	-	-	-	-	-	-	-	-
Newberry	-	-	-	-	-	-	-	-	-	-	-	-	-	-
Oconee	-	4,321	-	-	-	-	-	-	-	-	-	-	-	-
Orangeburg	-	- 0.000	_	-	-	-	33,984	-	-	-	-	-	-	-
Pickens Richland	-	2,666	-	-	-	-	-	F 204	-	-	-	-	-	-
Saluda		_	_	-	-	-	_	5,294	-	-	-	_	-	_
Spartanburg	_	33,245	_	_	_	_	_	_	_	_	_	_	_	_
Sumter	_	-	_	_	_	_	_	_	_	_	_	_	_	_
Union	_	33	-	-	_	-	-	-	-	-	_	-	_	-
Williamsburg	-	-	-	30	-	_	_	_	-	-	4,959	-	_	-
York	-	37	-	-	-	-	-	-	-	-	-	-	-	-
S.C. COUNTIES DIRECT	16,310	177,205	116,339	150,155	О	69,540	33,984	5,294	56,833	1,482,051	82,556	92,727	195.114	250,066
HAUL TOTAL	,,,,,													
Georgia Massachusetts	_	19,033 419	_	-	-	-	_	_	_	_	_	_	2,015	_
North Carolina		22,719	_			-	_		_	-	_	_	90	_
New York		3,704		_		_	_	_	_	_	_	_	-	
Other	_	20,725	_	_	_	-	_	_	_	-	_	-	-	_
OUT-OF-STATE TOTAL	0	66,600	0	0	0	0	0	0	0	o	0	0	2,105	0
TRANSFER STATIONS & PROCESSING FACILITIES TOTAL	-	245,867	62,535	67,601	-	-	-	-	-	-	-	-	119	36,207
WASTE DISPOSED AT EACH FACILITY*	16,310	489,672	178,874	217,756	o	69,540	33,984	5,294	56,833	1,482,051	82,556	92,727	197,338	286,273

*S.C. Counties Direct Haul Total + Out-of-State Total + Transfer Stations & Processing Facilities Total

Continued on the following page

TABLE 7.12: D	isposal	at Pe	rmitte	d C	lass 3	Landi	fills in T	ons i	n FY	21 (cc	ntinu	ed)			
COUNTY OR STATE OF ORIGIN	LEE COUNTY	NORTHEAST	OAKRIDGE	PEPPERHILL	RICHLAND	SANTEE COOPER - CROSS	SANTEE COOPER - WINYAH	SIGROUP	SONOCO	SRS Z-AREA	THREE RIVERS	TWIN CHIMNEYS	UPSTATE REGIONAL	WELLFORD	TOTAL AMOUNT OF SOLID WASTE DISPOSED OF BY ORIGIN OF WASTE
Abbeville	-	-	1,366	-	11	-	-	-	-	-	-	138	6	-	17,50
Aiken	-	-	-	-	395	_	-	-	-	23,450	111,549	-	-	-	135,40
Allendale	-	-	63	-	6	-	-	-	-	-	9,846	-	-	-	9,9
Anderson	-	-	979	-	12	-	-	-	-	-	-	4,480	330	-	114,88
Bamberg	-	-	114	-	-	-	-	-	-	-	-	-	-	-	1
Barnwell	-	-	31	-	252	-	-	-	-	-	928	-	-	-	1,2
Beaufort	-	-	365	-	-	-	-	-	-	-	200	-	-	-	153,8
Berkeley	_	2.5/0	163,118	-	5 11	94,047	-	-	_	-	-	_	-	-	458,52 2,58
Calhoun Charleston	13	2,549	28 162,059	-	43	-	-	-	-	-	_	-	-	-	284,05
Cherokee	13	_	102,039	_	18	_	_	_	_	_	_	1	19,110	_	19,12
Chester	_	9	-	_	2,297	_	_	_	_	_	_	_	2,834	_	5,17
Chesterfield	3,451	71	_	_	1,003	_	_	_	_	_	_	_	_,55-7	-	4,52
Clarendon	458	-	-	-	19	_	_	-	-	_	_	_	-	-	47
Colleton	-	11	34,076	-	-	-	-	-	-	-	-	-	-	-	34,08
Darlington	19,113	-	-	-	48	-	-	-	17,351	-	-	-	-	-	1,518,56
Dillon	4,998	-	-	-	100	-	-	-	-	-	-	-	-	-	5,09
Dorchester	-	-	127,876	-	71	-	-	-	-	-	-	-	-	-	127,95
Edgefield	-	-	-	-	24	-	-	-	-	-	2,513	9	27	-	2,57
Fairfield	-	1,412	-	-	22,328	-	-	-	-	-	-	-	-	-	23,74
Florence	32,646	10	-	-	1,214	-	-	-	-	-	-	-	-	-	37,64
Georgetown	_	-	1,530	-	- (07	-	1,033,585	-	_	-	_	-	-	-	1,108,93
Greenville	-	-	-	-	401	-	-	-	-	-	3	153,666	103,245	-	284,68
Greenwood Hampton	_	-	-	_	-	-	-	-	_	-	615	1,077	3,592	-	97,41 8,86
Horry	297	_	105	_	102	_	_	_	_	_	015	_	_	_	250,57
Jasper	257	_	-		-	_	_	_	_	_	_	_	_	_	33,57
Kershaw	13,501	18,292	_	_	14,353	_	_	_	_	_	_	_	8	_	46,15
Lancaster	188	750	_	_	50	-	_	_	-	_	-	_	11	-	99
Laurens	-	-	-	-	29	_	-	_	-	-	-	14,093	13,464	-	27,73
Lee	59,572	14	11	-	48,003	-	-	-	-	-	-	-	-	-	107,60
Lexington	-	41,525	-	-	49,605	_	-	-	-	-	17	-	931	-	161,62
Marion	576	-	-	-	-	-	-	-	-	-	-	-	-	-	57
Marlboro	1,905	-	-	-	-	-	-	-	-	-	-	-	-	-	1,90
McCormick	-	16	-	-	-	-	-	-	-	-	-	-	292	-	85
Newberry	-	79	-	-	1,889	-	-	-	-	-	-	23	13,402	-	15,39
Oconee	-	3	-	-	-	-	-	-	-	-	-	-	342	-	4,66
Orangeburg	_	7,763	52,630	-	656	88	-	17,891	_	-	-	2.075	2 / 07	-	113,01
Pickens Richland	2	76,671	- 18	_	24 267,796	-	_	-	_	-	_	2,075	2,407 85	-	7 ,17 349,86
Saluda		70,071	10	_	754	-	_	_		_		_	74	-	349,86
Spartanburg	_				640		_				_	25,773	64,798	167,695	292,15
Sumter	11,286	18	_	_	1,669	_	_	_	_	_	_		,,,,,,,		12,97
Union	4	-	-	_	27	-	-	_	_	_	_	_	16,693	-	16,75
Williamsburg	6,113	-	-	-	-	-	-	-	-	-	-	-	-	-	11,10
York	-	879	-	-	2,052	-	-	-	-	-	-	-	609	-	3,57
S.C. COUNTIES	154.125	150,070	544,370	o	415,907	94,135	1,033,585	17,891	17,351	23,450	125,672	201.333	242,260	167,695	5,916,01
DIRECT HAUL TOTAL															
Georgia Massachusetts	94,812	_	9,837 85	_	3,132 84	_	_	-	_	_	39,496	_	_	-	73,51 95,40
North Carolina	94,812	3,963	2,570		109.888	-	_	-	_	-	189	12,906	204,372	-	356,8°
New York	234,787	5,503	2,570	_	109,000	_		_	_		-	.2,500		-	238,72
Other		_	6,316	_	3,385	_	_	_	_	_	_	_	-	_	30,42
OUT-OF-STATE TOTAL	329,715	3,963	19,019	0	116,507	0	0	0	0	0	39,685	12,906	204,372	0	794,8
TRANSFER STATIONS & PROCESSING FACILITIES TOTAL	102,627	-	226,531	-	525,342	-	-	-	-	-	134,285	148,029	412,347	-	1,961,48
WASTE DISPOSED AT EACH FACILITY*	586,466	154,033	789,920	0	1,057,756	94,135	1,033,585	17,891	17,351	23,450	299,641	362,268	858,979	167,695	8,672,37

*S.C. Counties Direct Haul Total + Out-of-State Total + Transfer Stations & Processing Facilities Total

								TOTAL TSW
COUNTY OR STATE OF ORIGIN	MSW	ASH	C&D DEBRIS	INDUSTRIAL PROCESS WASTE	PROCESSED WASTE TIRES	NATURAL DISASTER DEBRIS	OTHER	DISPOSED OF IN CLASS 3 LANDFILLS
Abbeville	14,974	-	7 8	2,892	-	-	1	17,945
Aiken	100,166	-	-	769	13,923	-	45,675	160,533
Allendale	7,600	-	-	12	-	-	2,552	10,164
Anderson	99,113	-	5,673	13,502	-	-	4,271	122,559
Bamberg	10,577	-	-	321	-	-	114	11,012
Barnwell	14,613	-	-	224	-	-	627	15,464
Beaufort	137,410	-	4,066	31	-	-	12,504	154,011
Berkeley	213,691	92,999	1,741	50,909	-	-	156,080	515,420
Calhoun	7,035	-	-	1,167	-	-	64	8,266
Charleston	385,570	4	1,421	4,112	-	-	162,179	553,286
Cherokee	43,384	-	-	17,418	-	-	5	60,807
Chester	21,416	641	2	6,740	-	-	33	28,832
Chesterfield	5,553	27	-	2,949	-	-	261	8,790
Clarendon	15,103	_	_	35	-	_	_	15,138
Colleton	22,398	10	32	473	23,775	-	9,899	56,587
Darlington	37,846	1,482,235	1,585	33,793	-	-	1,074	1,556,533
Dillon	26,223	_	39	4,994	-	-	66	31,322
Dorchester	60,901	-	12,800	38,983	-	-	24,623	137,307
Edgefield	13,651	_	_	114	2,513	-	-	16,278
Fairfield	20,349	_	27	23,661	-	_	2	44,039
Florence	115,297	35	416	13,236	-	-	5,095	134,079
Georgetown	40,149	1,033,935	25,112	6,774	-	-	9,736	1,115,706
Greenville	576,101	21	63,131	61,477	-	-	12,693	713,423
Greenwood	96,717	_	21,825	3,348	-	-	18,642	140,532
Hampton	8,517	_	193	50	-	-	155	8,915
Horry	286,288	_	_	215	-	-	387	286,890
Jasper	14,357	_	1,274	74	-	-	17,945	33,650
Kershaw	38,267	_	6	8,937	-	-	73	47,283
Lancaster	32,914	-	-	1,027	-	-	1	33,942
Laurens	30,282	_	221	6,522	-	-	939	37,964
Lee	11,935	_	992	95,269	-	_	12	108,208
Lexington	187,427	_	70	120,560	_	_	2,550	310,607
Marion	7,551	-	549	38	-	-	-	8,138
Marlboro	6,651	_	288	1,365	_	_	450	8,754
McCormick	3,750	_	_	293	_	_	-	4,043
Newberry	51,815	_	_	10,390	-	-	-	62,205
Oconee	488	_	53	8,976	_	_	77	9,594
Orangeburg	65,322	34,568	4,185	26,256	-	-	47,195	177,526
Pickens	48.278	_	368	5,901	_	_	1.949	56,496
Richland	276,954	5,294	154	69,985	-	-	1,469	353,856
Saluda	11.690	_	_	848	_	_	_	12,538
Spartanburg	273,783	_	29,779	130,972	_	_	9,120	443,654
Sumter	65,616	_	102	1,308	_	_	4,132	71,158
Union	15,749	_	702	1,472	_	_	174	18,097
Williamsburg	10,308	_	145	383	_	_	675	11,511
York	140,171	_	2	3,893	_	_	386	144,452
S.C. COUNTIES TOTAL ONLY	3,673,950	2,649,769	177,031	782,668	40,211	О	553,885	7,877,514
Georgia	33,618	_	89	31,103	_	_	8,703	73,513
Massachusetts	94,812	_	_	588		_	5,755	95,400
North Carolina	251,439	16	437	104,670	_	_	250	356,812
New York	234,787	10	437	3,933	-	-	250	238,720
Other	234,707	-	_	30,425	_	_	-	30,425
OUT-OF-STATE TOTAL ONLY	614,656	16	526	170,719	0	0	8,953	794,870
TOTAL BY WASTE STREAM	4,288,606	2,649,785	177,557	953,387	40,211	0	562,838	8,672,384

TABLE 7.14: T	TABLE 7.14: TSW Disposal in Tons in FY21										
COUNTY OF ORIGIN	TSW DISPOSED OF IN CLASS 3 LANDFILLS	TSW DISPOSED OF IN CLASS 2 LANDFILLS	TSW DISPOSED OF IN CLASS 1 LANDFILLS	TSW EXPORTED	TSW INCINERATED	TSW DISPOSED OF IN LANDFILLS, INCINERATED, OR EXPORTED					
Abbeville	17,944	8,990	-	_	-	26,934					
Aiken	160,534	172,990	18,478	-	-	352,001					
Allendale	10,165	8,150	-	-	-	18,315					
Anderson	122,559	124,812	18,424	37	-	265,832					
Bamberg	11,012	16,691	-	-	-	27,703					
Barnwell	15,465	18,071	-	-	-	33,536					
Beaufort	154,011	109,653	-	-	22,060	285,724					
Berkeley	515,419	89,379	10,218	-	-	615,016					
Calhoun	8,266	5,303	-	-	-	13,569					
Charleston	553,286	518,919	-	-	-	1,072,205					
Cherokee	60,806	20,090	-	-	-	80,896					
Chester	28,831	24,194	581	1,882	-	55,488					
Chesterfield	8,790	34,322	-	-	-	43,112					
Clarendon	15,138	22,624	-	-	-	37,762					
Colleton	56,587	19,602	-	-	-	76,189					
Darlington	1,556,532	19,708	-	-	-	1,576,240					
Dillon	31,321	17,185	-	-	-	48,506					
Dorchester	137,306	49,551	-	-	-	186,857					
Edgefield	16,278	20,578	1,442	-	-	38,297					
Fairfield	44,038	147	-	-	-	44,184					
Florence	134,078	173,425	-	-	-	307,503					
Georgetown	1,115,706	28,861	-	-	-	1,144,567					
Greenville	713,423	265,910	225	-	-	979,558					
Greenwood	140,532	8,590	-	-	-	149,122					
Hampton	8,914	4,458	-	-	-	13,372					
Horry	286,890	242,567	-	-	-	529,457					
Jasper	33,650	72,269	-	-	98	106,017					
Kershaw	47,283	32,892	-	-	-	80,175					
Lancaster	33,942	38,370	360	1,709	-	74,381					
Laurens	37,964	26,551	286	-	-	64,801					
Lee	108,208	-		-	-	108,208					
Lexington	310,607	210,211	5,261	-	-	526,078 46.004					
Marion	8,138	37,866	-	-	-	., .					
Marlboro	8,754	13,410	- 18	-	-	22,164					
McCormick	4,042	1,801		-	-	5,861					
Newberry	62,205 9,594	7,475	403	- -		70,083					
Oconee	177,527	52,589 25,954	8,779	51,244	-	122,205					
Orangeburg Pickens	56,495	39,043	4,119	3,632	-	203,481 103,288					
Richland	353,855	442,405	4,119	3,032	-	796,753					
Saluda	12,538		79	-		13,986					
Spartanburg	443,654	1,369 169,044	10,670	-	-	623,368					
Sumter	71,159	49,262	10,670	-	_	120,421					
Union	18,096	49,202	1 257	-	-	19,353					
Williamsburg	11,511	9,642	1,257	-	_	21,153					
York	144,452	90,354	7,570	44,055	_	286,431					
TOTAL FOR S.C. COUNTIES	7,877,504	3,345,279	88,662	102,559	22,158	11,436,163					
TOTAL OUT-OF-STATE	794,610	87,235	1,734	N/A	N/A	883,579					
TOTAL BY WASTE STREAM	8,672,114	3,432,514	90,396	102,559	22,158	12,319,741					

Recycling by Category



The Act prioritizes MSW and the safe, efficient, and environmentally responsible management of it. The Act defines MSW and what items must be measured and counted toward the state's waste reduction goals.

South Carolina measures recycled MSW by the categories listed below. Each of the eight categories is comprised of specific items (i.e., commodities).

Glass is a traditionally accepted recyclable that includes containers and packaging (e.g., brown/amber, clear/flint, green, mixed), and glass from furniture and electronics. However, glass has recently been less accepted by programs due to markets.

Metal is a traditionally accepted recyclable that includes aluminum cans, ferrous, non-ferrous, steel cans, and other mixed scrap metal.

Paper is a traditionally accepted recyclable that includes cardboard, magazines, mixed paper, newspaper and inserts, office paper, and paperboard.

Plastic is a traditionally accepted recyclable that includes PET (#1), HDPE (#2), vinyl (#3), LDPE (#4), PP (#5), PS (#6), commingled PET and HDPE, and other mixed plastic.

Banned items are listed in the Act or other legislation that cannot be disposed of and must be recycled. Those items include appliances, electronics, lead-acid batteries, used motor oil, and whole tires. Yard trimmings are banned from Class 3 landfills but may be disposed of in Class 1 or 2 landfills.

Miscellaneous items include antifreeze, cooking oil, fluorescent bulbs, hazardous household material, inkjet/toner cartridges, mattresses, paint, rechargeable batteries, textiles, used motor oil filters, and wood packaging as well as other specialty items. These items vary by program.

Organics include yard trimmings and food waste. Yard trimmings are banned from Class 3 landfills but may be disposed of in Class 1 or 2 landfills. This year, yard trimmings made into mulch or compost and used as alternative daily cover were counted as recycled material.

Commingled items – also known as single stream – are recyclable items collected together, not sorted by type.

Tables 8.1 through 8.9 provide a breakdown of commodities recycled by county for FY21.

Recycling's Other Environmental Benefits

EPA created the Waste Reduction Model (WARM) – a tool to help local governments, businesses, planners, and others – determine greenhouse gas emission reductions, energy savings, and economic impacts from various SWM practices.

In South Carolina, recycling (including food waste turned into compost) in FY21 was equivalent to any one of the following measurements:

- Removing annual emissions from 803,129 passenger vehicles;
- Conserving 425,648,308 gallons of gasoline; or
- Preventing the annual energy consumption of 493,056 households.

For more information about WARM, visit epa.gov/warm.



TABLE 8.1: Gla	TABLE 8.1: Glass Recycled by County in Tons in FY21										
COUNTY	MIXED	BROWN	CLEAR	GREEN	FROM FURNITURE, APPLIANCES, & ELECTRONICS	TOTAL					
Abbeville	-	-	-	-	-	-					
Aiken	69.64	_	-	_	_	69.64					
Allendale	-	-	-	-	_	-					
Anderson	-	91.66	167.01	140.71	_	399.38					
Bamberg	-	-	-	-	_	-					
Barnwell	-	-	-	-	_	-					
Beaufort	1,023.77	-	-	-	_	1,023.77					
Berkeley	-	-	-	-	_	-					
Calhoun	-	-	-	-	_	-					
Charleston	-	-	-	-	0.75	0.75					
Cherokee	-	22.78	54.88	35.46	_	113.12					
Chester	-	-	-	-	-	-					
Chesterfield	-	_	-	_	_	-					
Clarendon	-	_	-	-	_	-					
Colleton	_	-	-	-	-	-					
Darlington	_	_	_	_	_	-					
Dillon	_	-	-	_	-	-					
Dorchester	394.79	-	-	-	_	394.79					
Edgefield	_	_	_	_	_	_					
Fairfield	_	_	_	_	54.61	54.61					
Florence	_	_	_	_	_	_					
Georgetown	380.94	_	_	_	_	380.94					
Greenville	_	_	_	_	_	_					
Greenwood	_	_	_	_	_	_					
Hampton	92.60	_	_	_	_	92.60					
Horry	1,322.96	_	_	_	_	1,322.96					
Jasper	189.62	_	_	_	_	189.62					
Kershaw	_	_	_	_	_	_					
Lancaster	_	_	_	_	_	_					
Laurens	_	_	0.25	_	_	0.25					
Lee	_	_	2.26	_	_	2.26					
Lexington	_	134.38	224.20	85.81	5.00	449.39					
Marion	_	_	_	_	_	_					
Marlboro	_	_	-	_	_	-					
McCormick	-	-	-	-	_	-					
Newberry	116.17	_	-	-	_	116.17					
Oconee	353.57	2.00	1.00	1.00	_	357.57					
Orangeburg	_	_	-	_	_	_					
Pickens	16.73	70.76	153.84	80.55	-	321.88					
Richland	33.60	_	-	_	_	33.60					
Saluda	_	_	_	-	_	-					
Spartanburg	0.08	_	-	_	-	0.08					
Sumter	13.33	_	_	_	_	13.33					
Union	-	_	-	_	_	-					
Williamsburg	_	_	_	_	_	_					
York	1.07	189.08	432.31	361.92	-	984.38					
STATE TOTAL	4,008.87	510.66	1,035.75	705.45	60.36	6,321.09					

TABLE 8.2: I		FERROUS,	MIXED SCRAP	NON-FERROUS,		
COUNTY	ALUMINUM CANS	MAGNETIC	METAL	NON-MAGNETIC	STEEL CANS	TOTAL
Abbeville	8.43	-	953.57	-	-	962.00
Aiken	8.87	-	2,779.58	-	-	2,788.45
Allendale	0.13	22.28	7.43	-	5.32	35.16
Anderson	109.67	6,204.10	2,965.42	-	5.32	9,284.5
Bamberg	-	-	81.06	-	-	81.06
Barnwell	0.03	-	230.31	-	-	230.34
Beaufort	133.00	0.65	418.98	-	40.00	592.63
Berkeley	907.05	4,075.84	2,898.85	-	-	7,881.74
Calhoun	3.95	-	262.39	-	-	266.34
Charleston	1.12	66.36	6,202.12	-	-	6,269.60
Cherokee	3.87	354.47	412.11	-	9.86	780.31
Chester	4.22	3.80	57.00	-	96.81	161.83
Chesterfield	0.03	-	1,566.82	-	-	1,566.85
Clarendon	0.15	22.28	360.90	-	5.32	388.65
Colleton	9.89	-	710.57	-	-	720.46
Darlington	7.68	58.40	692.97	-	0.08	759.13
Dillon	0.02	-	261.27	-	-	261.29
Dorchester	1.97	166.08	23.89	-	92.60	284.54
Edgefield	4.75	448.15	-	-	5.32	458.22
Fairfield	_	-	383.65	-	-	383.65
Florence	12.66	15,692.87	63.86	-	6.92	15,776.31
Georgetown	19.19	-	2,200.50	-	7.00	2,226.69
Greenville	21.98	4,834.15	31,599.04	851.50	-	37,306.67
Greenwood	1.69	29.28	590.84	-	5.32	627.13
Hampton	-	-	740.10	-	-	740.10
Horry	479.55	2,029.11	11,241.01	72.50	319.09	14,141.26
Jasper	2.24	22.28	859.41	-	5.32	889.25
Kershaw	54.29	-	61.25	-	-	115.54
Lancaster	0.07	-	2.33	-	-	2.40
Laurens	2.21	149.76	9.92	-	61.12	223.01
Lee	38.92	22.28	89.37	-	5.32	155.89
Lexington	125.25	136,640.08	1,969.64	34.08	7.95	138,777.00
Marion	0.72	0.60	64.41	-	-	65.73
Marlboro	22.32	3,111.80	1.89	-	378.23	3,514.24
McCormick	5.08	183.66	-	-	5.32	194.06
Newberry	0.04	561.00	590.90	33.00	-	1,184.94
Oconee	18.02	74.25	1,784.79	-	1.00	1,878.06
Orangeburg	10.25	90.52	1,741.65	46.95	9.80	1,899.17
Pickens	3.55	73.48	30,373.91	_	-	30,450.94
Richland	50.98	10,584.51	1,634.76	-	5.95	12,276.20
Saluda	6.22	350.07	_	_	_	356.29
Spartanburg	276.93	72,160.30	12,171.24	894.99	88.12	85,591.58
Sumter	7.93	22.28	8,903.96	_	6.87	8,941.04
Union	0.04	_	385.36	_	-	385.40
Williamsburg	1.61	2.00	576.46	_	_	580.07
York	43.23	179.81	4,327.73	0.50	143.00	4,694.27
STATE TOTAL	2,409.80	258,236.50	133,253.22	1,933.52	1,316.96	397,150.00

COUNTY	CARDBOARD	MAGAZINES	MIXED PAPER	NEWSPAPER AND INSERTS	OFFICE PAPER	PAPERBOARD	TOTAL
Abbeville	208.27	-	25.20	-	0.04	-	233.51
Aiken	5,599.78	-	24.75	-	2.18	-	5,626.71
Allendale	21.48	-	-	-	5.86	-	27.34
Anderson	2,978.47	-	696.87	-	30.92	-	3,706.26
Bamberg	137.55	-	-	-	-	-	137.55
Barnwell	720.16	-	0.61	-	1.69	-	722.46
Beaufort	7,215.10	-	862.56	732.04	1,619.24	13.44	10,442.38
Berkeley	10,524.68	-	30.18	-	3,295.37	-	13,850.23
Calhoun	43.72	-	-	-	-	-	43.72
Charleston	8,883.75	0.50	48.24	-	288.68	-	9,221.17
Cherokee	2,084.11	-	82.41	-	13.99	-	2,180.51
Chester	400.85	-	0.50	_	0.19	-	401.54
Chesterfield	816.58	-	181.94	-	0.22	-	998.74
Clarendon	726.62	-	0.49	_	6.05	-	733.16
Colleton	809.06	-	0.62	-	0.73	-	810.41
Darlington	2,432.04	-	2.45	-	0.51	-	2,435.00
Dillon	605.89	-	0.46	-	0.18	_	606.53
Dorchester	4,600.09	-	1,153.36	-	26.05	-	5,779.50
Edgefield	1,385.31	-	51.57	79.90	584.53	_	2,101.31
Fairfield	312.23	-	-	-	-	-	312.23
Florence	4,442.76	0.23	28.03	-	171.29	-	4,642.31
Georgetown	2,909.01	-	43.62	100.42	1.79	-	3,054.84
Greenville	12,753.86	0.02	147.76	-	85.96	0.65	12,988.25
Greenwood	2,586.36	-	12.91	10.00	19.55	-	2,628.82
Hampton	305.83	-	26.03	-	1.28	-	333.14
Horry	27,800.65	1.18	73.04	2,859.81	176.09	0.50	30,911.27
Jasper	708.67	-	0.79	31.24	6.13	_	746.83
Kershaw	1,653.79	-	5.81	-	2.89	-	1,662.49
Lancaster	2,172.75	-	12.69	-	1.90	-	2,187.34
Laurens	10,737.09	-	74.02	-	4.93	-	10,816.04
Lee	490.62	-	-	-	6.50	-	497.12
Lexington	22,559.87	55.52	844.15	50.25	899.73	-	24,409.52
Marion	654.31	-	0.72	-	0.31	-	655.34
Marlboro	611.55	-	178.92	-	13.98	-	804.45
McCormick	262.66	-	57.18	21.93	5.86	-	347.63
Newberry	1,625.00	-	7.85	-	0.77	-	1,633.62
Oconee	2,895.68	-	601.57	3.54	2.61	1.00	3,504.40
Orangeburg	3,668.76	0.24	92.96	0.21	24.47	0.11	3,786.75
Pickens	5,177.04	-	718.64	-	20.51	_	5,916.18
Richland	10,438.65	-	236.26	-	523.32	-	11,198.23
Saluda	305.61	-	51.69	5.84	-	_	363.14
Spartanburg	33,670.41	-	4,993.61	-	1,120.76	-	39,784.78
Sumter	5,426.94	_	1,400.11	3.84	10.22	_	6,841.11
Union	591.42	-	0.73	-	0.29	-	592.44
Williamsburg	619.23	_	_	_	_	_	619.23
York	31,589.34	106.44	3,771.68	55.35	53.63	4.10	35,580.54
STATE TOTAL	237,163.60	164.13	16,542.98	3,954.37	9,031.21	19.80	266,876.09

TABLE 8.4	4: Plastic Re	cycled by	County in	Tons in FY21					
COUNTY	COMMINGLED PET & HDPE	HDPE #2	LDPE #4	MIXED PLASTIC	PET#1	PP #5	PS #6	VINYL #3	TOTAL
Abbeville	-	-	-	-	34.78	-	-	-	34.78
Aiken	-	27.44	36.67	37.30	80.67	-	_	-	182.08
Allendale	1.65	-	-	-	-	-	-	-	1.65
Anderson	56.37	41.09	-	41.91	0.76	-	-	-	140.13
Bamberg		-	-	8.62	-	-	-	-	8.62
Barnwell	-	0.24	31.55	0.95	0.09	-	-	-	32.83
Beaufort	401.64	1.27	43.23	39.35	1.15	-	-	-	486.64
Berkeley	15.00	817.57	84.59	29.66	1,364.85	-	_	-	2,311.67
Calhoun	-	-	-	-	-	-	-	-	-
Charleston	_	2.26	83.97	858.92	0.18	-	_	-	945.33
Cherokee	-	7.22	17.64	98.59	-	-	_	-	123.45
Chester	_	0.19	7.24	56.17	-	-	_	-	63.60
Chesterfield	-	0.22	8.05	307.27	_	-	-	-	315.54
Clarendon	1.65	0.19	7.05	0.76	-	-	-	-	9.65
Colleton	0.05	0.22	6.92	2.03	-	-	-	-	9.22
Darlington	3.60	0.51	19.05	8.48	0.40	-	-	-	32.04
Dillon	-	0.18	6.70	5.86	_	-	-	-	12.74
Dorchester	1.65	1.09	40.65	280.35	0.05	-	_	-	323.79
Edgefield	1.65	0.21	7.89	0.85	_	_	_	_	10.60
Fairfield	-	_	-	1.29	-	-	-	-	1.29
Florence	1.70	1.37	41.78	34.14	-	-	-	-	78.99
Georgetown	-	145.78	10.75	64.66	13.37	-	-	-	234.56
Greenville	_	3.74	138.94	217.47	2,912.09	_	_	-	3,272.24
Greenwood	1.65	0.51	19.10	20.62	0.01	-	-	-	41.89
Hampton	-	-	_	5.26	-	-	_	-	5.26
Horry	-	365.23	138.03	326.46	970.83	-	_	-	1,800.55
Jasper	1.65	0.27	10.13	40.39	-	_	_	-	52.44
Kershaw	_	0.16	5.81	37.53	0.05	-	_	-	43.55
Lancaster	_	0.59	22.11	25.57	-	_	_	-	48.27
Laurens	9.54	78.11	9.55	52.05	-	-	-	-	149.25
Lee	12.23	_	30.79	40.16	81.42	_	_	-	164.60
Lexington	0.05	17.03	173.42	1,533.41	101.65	-	-	-	1,825.56
Marion	_	0.18	6.84	5.88	_	_	_	_	12.90
Marlboro	1.65	0.18	6.74	6.06	-	-	-	-	14.63
McCormick	1.65	_	_	5.14	_	_	_	-	6.79
Newberry	0.05	0.26	8.56	7.35	0.03	-	-	_	16.25
Oconee	_	0.23	8.53	23.67	0.14	_	_	_	32.57
Orangeburg	6.54	0.94	-	7.83	0.48	-	-	-	15.79
Pickens	_	2.51	6.77	35.89	0.01	_	_	_	45.18
Richland	3.04	2.33	-	192.10	0.16	-	_	-	197.63
Saluda	_	_	_	1.29	_	_	_	_	1.29
Spartanburg	1.79	98.32	332.07	1,973.23	1.69	162.00	_	-	2,569.10
Sumter	1.65	5.52	_	20.15	8.06	_	_	_	35.38
Union	_	0.29	10.62	1.14	_	_	_	_	12.05
Williamsburg	_	_	_	6.43	_	_	_	_	6.43
York	0.14	133.55	0.99	297.71	203.94		33.84	0.99	671.16
STATE TOTAL	526.59	1,757.00	1,382.73	6,759.95	5,776.86	162.00	33.84	0.99	16,399.96

TABLE 8.5: O	rganics Recyclo	ed by County i	n Tons in FY21			
COUNTY	ALTERNATIVE DAILY COVER	FOOD (compost)	YARD TRIMMINGS (boiler fuel)	YARD TRIMMINGS (compost)	YARD TRIMMINGS (mulch)	TOTAL
Abbeville	-	-	-	-	-	-
Aiken	-	433.46	0.07	0.02	0.05	433.60
Allendale	-	-	-	-	-	-
Anderson	-	3.46	0.07	0.02	0.05	3.60
Bamberg	-	-	-	-	-	-
Barnwell	-	62.86	0.07	0.02	0.05	63.00
Beaufort	-	665.66	5,421.39	0.02	329.05	6,416.12
Berkeley	-	537.53	-	-	-	537.53
Calhoun	-	-	-	-	-	-
Charleston	-	2,714.65	0.07	66,146.49	130.55	68,991.76
Cherokee	-	58.07	-	_	-	58.07
Chester	-	54.06	0.07	0.02	0.05	54.20
Chesterfield	-	3,021.45	0.07	0.02	0.05	3,021.59
Clarendon	-	83.74	-	-	-	83.74
Colleton	-	93.28	-	_	-	93.28
Darlington	_	127.18	0.07	0.02	0.05	127.32
Dillon	-	80.66	0.07	0.02	0.05	80.80
Dorchester	_	315.90	_	_	10,146.79	10,462.69
Edgefield	-	51.49	-	_	-	51.49
Fairfield	_	-	0.07	0.02	0.05	0.14
Florence	-	386.38	-	_	5,851.50	6,237.88
Georgetown	8,351.65	83.47	0.07	0.42	0.07	8,435.68
Greenville	-	2,768.16	0.07	2,012.28	18,777.29	23,557.80
Greenwood	_	107.68	0.07	0.02	0.05	107.82
Hampton	926.00	-	-	-	2,046.90	2,972.90
Horry	_	1,831.87	126.07	38,065.62	5,002.73	45,026.29
Jasper	-	59.85	0.07	0.02	0.05	59.99
Kershaw	_	120.96	0.07	0.02	0.05	121.10
Lancaster	-	228.76	-	_	-	228.76
Laurens	_	80.36	0.07	0.02	429.18	509.63
Lee	-	_	0.07	0.02	152.94	153.03
Lexington	_	614.82	-	12,617.77	1,388.80	14,621.39
Marion	_	36.69	-	_	-	36.69
Marlboro	_	67.71	-	_	1,961.00	2,028.71
McCormick	-	-	-	_	-	-
Newberry	_	78.22	_	_	4,403.00	4,481.22
Oconee	-	58.85	0.07	0.02	3,253.99	3,312.93
Orangeburg	_	114.93	0.07	0.02	0.05	115.07
Pickens	1,200.00	729.88	0.07	908.34	163.05	3,001.34
Richland	_	829.29	0.07	2,925.77	2,988.02	6,743.15
Saluda	_	_	_	_	_	_
Spartanburg	-	803.11	-	-	4,372.82	5,175.93
Sumter	2,642.60	257.71	918.31	-	1,132.50	4,951.12
Union	-	59.20	0.07	0.02	0.05	59.34
Williamsburg	-	_	-	-	-	_
York	-	632.02	0.07	10.02	24,994.02	25,636.13
STATE TOTAL	13,120.25	18,253.37	6,467.31	122,687.05	87,524.85	248,052.83

COUNTY	APPLIANCES	ELECTRONICS	LEAD-ACID BATTERIES	TIRES	USED MOTOR OIL	TOTAL
Abbeville	_	38.70	32.26	272.65	30.50	374.1
Aiken	15.74	254.16	85.86	898.34	26.09	1,280.1
Allendale	_	21.46	0.15	23.75	0.99	46.3
Anderson	15.77	104.67	262.13	1,853.83	218.32	2,454.7
Bamberg	_	16.66	23.74	122.61	25.46	188.4
Barnwell	0.03	71.28	38.28	90.57	23.96	224.1
Beaufort	3.995.74	171.51	136.09	754.09	127.97	5,185.40
Berkeley	_	294.12	275.19	1,392.68	107.18	2,069.1
Calhoun	_	20.47	1.20	43.50	22.70	87.8
Charleston	2,021.45	423.35	394.57	3,196.06	202.55	6,237.9
Cherokee		34.71	471.27	758.75	22.45	1,287.1
Chester	44.23	75.65	35.40	352.79	36.20	544.2
Chesterfield	0.03	73.89	49.53	314.43	41.11	478.9
Clarendon	-	51.41	56.72	534.67	15.87	658.6
Colleton	_	432.57	58.56	804.47	26.23	1,321.8
Darlington	0.03	154.70	98.60	545.05	43.61	841.9
Dillon	0.03	61.04	45.97	321.78	20.94	449.70
Dorchester	1,259.63	144.54	55.28	264.15	75.28	1,798.8
Edgefield	1,233.03	4.16	39.74	164.00	7.89	215.79
Fairfield	0.03	85.84	0.51	294.62	49.76	430.7
Florence	1,833.90	369.20	245.74	1,118.53	71.94	3,639.3
Georgetown	0.38	147.17	95.88	518.50	113.79	875.7
Greenville	2,378.61	698.94	829.55	5,596.43	202.87	9,706.40
Greenwood	0.03	133.06	93.90	661.56	48.62	9,706.40
Hampton	0.03	103.55	26.14	271.47	17.10	418.20
•	E1 61			5,968.09		
Horry	51.61	874.42 0.59	401.98 45.37	439.62	178.45 31.54	7,474.5 517.1
Jasper						
Kershaw	0.03	0.98	118.26	328.52	90.38	538.1° 1.688.5
Lancaster	21.87	135.78	94.19	1,339.18	97.51	650.6
Laurens	0.28	110.94	78.42	431.20	29.78	
Lee	0.03	228.44	0.39	94.56	10.87	334.2
Lexington	2,986.23	391.30	521.77	2,385.92	267.71	6,552.9
Marion	-	40.14	48.15	383.68	1.10	473.0
Marlboro	-	2.25	58.35	74.24	2.46	137.30
McCormick	-	4.85	0.45	29.51	8.54	43.3
Newberry	-	98.09	49.00	192.11	39.37	378.5
Oconee	70.04	0.64	112.26	481.16	268.02	932.1
Orangeburg	0.03	680.69	103.80	466.06	97.50	1,348.0
Pickens	15.74	3.64	586.95	64.13	-	670.4
Richland	47.19	782.17	400.86	1,721.69	119.10	3,071.0
Saluda	-	5.25	0.40	108.14	18.62	132.4
Spartanburg	510.45	309.94	1,022.82	1,623.91	211.52	3,678.6
Sumter	1,528.50	220.67	96.50	537.21	86.58	2,469.4
Jnion	0.03	65.76	33.59	101.46	18.22	219.0
Williamsburg	-	-	23.74	745.23	30.20	799.1
York	26.54	495.81	577.96	1,427.38	190.06	2,717.7

COUNTY	ANTIFREEZE	CARPET	CARPET PADDING	COOKING OIL/GREASE	FLUORESCENT BULBS & CFLS	HOUSEHOLD HAZARDOUS MATERIALS	INKJET/ TONER CARTRIDGES	ITEMS NOT LISTED
Abbeville	0.05	-	-	3.13	-	-	0.08	5,420.84
Aiken	1.32	-	-	2.14	2.19	13.00	0.10	53.75
Allendale	-	-	-	-	0.02	-	-	0.84
Anderson	135.64	0.02	-	18.19	0.40	-	0.27	2,418.54
Bamberg	-	-	-	-	-	-	-	-
Barnwell	-	-	-	3.41	-	-	-	-
Beaufort	8.99	-	-	49.69	1.57	-	2.51	59.36
Berkeley	8.62	-	48.96	19.39	4.54		0.47	151.84
Calhoun	-	-	-	-	-	-	-	10.50
Charleston	41.40	1.00	-	58.14	30.75	_	3.82	3,618.38
Cherokee	7.95	-	-	1.66	1.62	-	0.05	-
Chester	_	-	-	_	0.03	12.00	0.04	-
Chesterfield	-	-	-	4.04	-	-	-	4,039.31
Clarendon	61.83	-	-	8.20	0.90	-	-	0.34
Colleton	13.10	-	_	3.15	0.03	-	0.03	0.48
Darlington	64.54	-	-	5.04	1.63	-	0.16	9.00
Dillon	1.33	-	-	1.35	-	-	0.03	-
Dorchester	61.41	-	70.00	23.26	0.90	-	-	2.25
Edgefield	-	-	-	0.34	_	-	-	0.34
Fairfield	-	-	-	6.30	-	-	-	-
Florence	294.13	0.02	-	26.86	0.47	-	1.05	0.95
Georgetown	71.19	1.00	0.15	16.97	1.12	5.66	0.23	0.05
Greenville	4.60	0.02	_	27.69	18.96	_	1.26	1,570.89
Greenwood	0.42	-	-	13.17	0.40	-	-	2,030.48
Hampton	-	-	-	0.43	_	-	-	-
Horry	1,095.14	8.36	0.15	624.29	2.14	4.75	1.28	18.93
Jasper	5.58	-	-	6.11	0.03	-	-	1.49
Kershaw	-	-	-	1.78	-	-	-	84.82
Lancaster	-	-	-	4.96	0.15	-	0.08	_
Laurens	-	-	-	6.56	0.23	-	0.05	0.60
Lee	6.10	-	-	-	0.39	-	0.12	0.34
Lexington	30.31	-	95.13	79.44	30.01	16.66	1,112.03	37.78
Marion	39.93	_	_	0.60	0.01	-	0.03	0.16
Marlboro	3.20	-	-	9.45	0.71	-	0.28	40.34
McCormick	-	_	_	_	-	-	0.01	0.34
Newberry	-	-	-	0.84	311.13	-	0.03	-
Oconee	1.43	-	-	3.56	0.48	-	0.04	72.57
Orangeburg	8.06	-	-	2.11	6.14	-	1.60	4,815.20
Pickens	0.90	-	-	11.17	3.29	-	0.15	109.29
Richland	81.66	0.02	22.12	75.29	8.88	16.30	8.37	6.71
Saluda	_	1.15	_	_	_	_	0.04	2.25
Spartanburg	12.91	0.02	_	36.05	7.07	-	0.74	2,099.19
Sumter	8.06	-	_	4.54	5.06	_	0.06	309.10
Union	_	-	_	2.90	0.01	_	-	_
Williamsburg	7.53	-	_	_	_	_	0.25	0.01
York	25.76	_	_	172.67	18.76	13.80	2.71	514.10
STATE TOTAL	2,103.09	11.61	236.51	1,334.87	460.02	82.17	1,137.97	27,501.36

Continued on the following page

TABLE 8.7 :	Miscellaneou	ıs Items Rec	ycled by Cou	nty in Tons ir	r FY21 (contir	nued)	
COUNTY	MATTRESSES & BOX SPRINGS	PAINT	RECHARGEABLE BATTERIES	TEXTILES (recycled)	USED OIL FILTERS	WOOD PACKAGING	TOTAL
Abbeville	-	-	-	-	1.01	0.55	5,425.66
Aiken	-	1.33	1.04	-	5.69	900.26	980.82
Allendale	-	-	-	-	0.04	19.38	20.28
Anderson	-	-	88.19	2.83	0.97	446.29	3,111.34
Bamberg	-	-	-	-	-	-	-
Barnwell	-	-	0.01	-	0.60	-	4.02
Beaufort	14.00	45.20	0.94	7.00	6.08	593.28	788.62
Berkeley	-	0.25	5.25	5.43	12.56	736.23	993.54
Calhoun	-	-	-	-	-	-	10.50
Charleston	-	-	12.62	1.92	111.73	5,123.94	9,003.70
Cherokee	-	-	0.01	-	23.70	1,707.89	1,742.88
Chester	-	-	0.01	-	3.00	14.22	29.30
Chesterfield	-	-	0.03	2.15	2.82	-	4,048.35
Clarendon	-	-	-	-	6.32	19.38	96.97
Colleton	-	-	-	-	18.99	-	35.78
Darlington	-	-	0.29	-	14.66	32.00	127.32
Dillon	-	-	-	-	5.45	-	8.16
Dorchester	-	_	0.32	-	8.73	201.87	368.74
Edgefield	-	-	0.01	-	1.99	19.38	22.06
Fairfield	-	_	-	-	1.64	-	7.94
Florence	-	-	0.73	-	32.70	1,060.69	1,417.60
Georgetown	-	5.24	0.04	47.74	12.71	303.15	465.25
Greenville	-	60.17	4.27	84.00	156.86	2,236.59	4,165.31
Greenwood	179.17	_	0.11	410.00	1.93	19.38	2,655.06
Hampton	-	0.02	-	-	1.19	-	1.64
Horry	42.16	68.45	57.49	940.52	246.34	818.28	3,928.28
Jasper	-	-	-	-	2.48	19.38	35.07
Kershaw	-	_	0.02	-	15.69	-	102.31
Lancaster	-	-	0.22	-	0.70	126.58	132.69
Laurens	-	0.15	1.79	212.20	39.67	2,917.86	3,179.11
Lee	-	-	-	-	1.55	35.42	43.92
Lexington	130.60	133.81	5.41	4,028.10	21.16	2,969.84	8,690.28
Marion	-	-	-	-	4.02	0.11	44.86
Marlboro	-	_	0.03	-	2.66	39.48	96.15
McCormick	-	-	-	-	0.14	19.41	19.90
Newberry	-	0.28	0.01	-	2.21	265.57	580.07
Oconee	-	-	0.12	127.00	29.05	167.78	402.03
Orangeburg	-	-	0.52	-	2.35	52.50	4,888.48
Pickens	_	-	0.58	-	1.95	300.20	427.53
Richland	279.07	88.96	2.00	-	12.52	671.87	1,273.77
Saluda	-	_	_	-	_	-	3.44
Spartanburg	-	100.00	19.86	0.27	8.23	8,443.45	10,727.79
Sumter	-	3.40	0.14	-	7.81	19.38	357.55
Union	_	_	0.02	-	0.13	_	3.06
Williamsburg	-	-	_	-	3.41	-	11.20
York	-	70.84	7.21	176.15	34.94	1,129.97	2,166.91
STATE TOTAL	645.00	578.10	209.29	6,045.31	868.38	31,431.56	72,645.24

TABLE 8.8: Commingled Items Recycled by County in Tons in FY21

III IOIIS III FYZ	
COUNTY	TOTAL
Abbeville	-
Aiken	2,380.48
Allendale	-
Anderson	60.16
Bamberg	-
Barnwell	-
Beaufort	4,912.49
Berkeley	127.54
Calhoun	-
Charleston	29,817.81
Cherokee	_
Chester	0.11
Chesterfield	288.19
Clarendon	_
Colleton	0.23
Darlington	237.42
Dillon	_
Dorchester	628.38
Edgefield	9.00
Fairfield	22.70
Florence	1.522.04
Georgetown	304.34
Greenville	11,532.87
Greenwood	2,254.07
Hampton	23.38
Horry	5,475.93
Jasper	0.23
Kershaw	1,063.12
Lancaster	37.33
Laurens	11.99
Lee	_
Lexington	9,931.73
Marion	8.40
Marlboro	0.40
McCormick	_
	639.73
Newberry	10.54
Oconee	
Orangeburg	3,381.15
Pickens	824.22
Richland	16,080.81
Saluda	_
Spartanburg	5,471.06
Sumter	116.00
Union	-
Williamsburg	18.62
York	2,767.17
TOTAL	2,707.17

FIGURE 8.9: Glass Recycled by FY

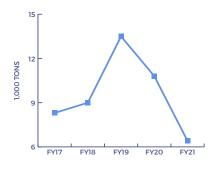


FIGURE 8.10: Metal Recycled by FY

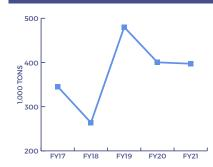


FIGURE 8.11: Paper Recycled by FY

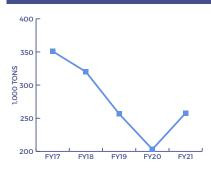


FIGURE 8.12: Plastic Recycled by FY



FIGURE 8.13: Banned Items Recycled by FY

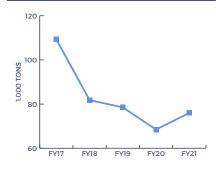


FIGURE 8.14: Miscellaneous Items Recycled by FY



FIGURE 8.15: Organics Recycled by FY

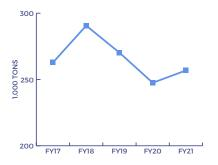
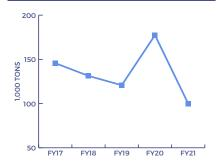


FIGURE 8.16: Commingled Recycling by FY



Recycling by State & County

Counties are required by the Act to submit annual reports to DHEC providing the amount and type of MSW recycled each fiscal year. See Tables 9.1 and 9.2 for an MSW residential recycling state overview from FY21.

TABLE 9.1: S	.C. MSW R	Recycling Ton	ınages
	TONS	+/- IN TONS FROM THE PREVIOUS FY	CHANGE FROM THE PREVIOUS FY
		FY17	
ALL MSW	1,325,823	+231,254	+21%
RESIDENTIAL ONLY	561,508	+76,165	+15.6%
		FY18	
ALL MSW	1,203,597	-122,226	-9.2%
RESIDENTIAL ONLY	495,247	-66,261	-11.8%
		FY19	
ALL MSW	1,308,986	+105,389	+8.8%
RESIDENTIAL ONLY	486,003	-9,244	-1.9%
	F	Y20	
ALL MSW	1,141,299	-167,687	-12.8%
RESIDENTIAL ONLY	501,689	+15,686	+3.2%
		FY21	
ALL MSW	1,183,984	+42,685	+3.7%
RESIDENTIAL ONLY	531,621	+29,932	+6.0%

TABLE 9.2: S.C. Residential Recycling as a
Percentage of Total MSW Recycled

FY17	FY18	FY19	FY20	FY21
42%	41%	37%	44%	45%

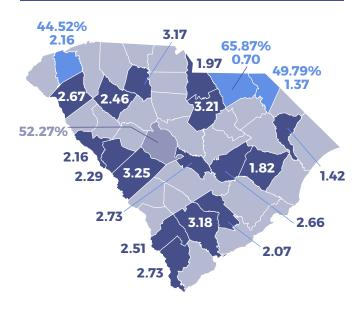
South Carolina has a 40 percent or more MSW recycling goal and 3.25 p/p/d or less disposal rate goal.
Since FY01, South Carolina has recycled more than 25 million tons of MSW.

In FY21:

- Four counties Chesterfield, Lexington, Marlboro, and Pickens - met the recycling rate goal of 40 percent or more MSW recycled:
- 19 counties Aiken, Anderson, Calhoun, Chesterfield, Clarendon, Colleton, Dorchester, Edgefield, Hampton, Kershaw, Jasper, Lancaster, Laurens, Marion, Marlboro, McCormick, Pickens, Union, and Williamsburg - met the disposal rate goal of 3.25 pounds per person per day (p/p/d) or less.

Figure 9.3 highlights the counties that met the waste reduction goal. Chesterfield, Marlboro, and Pickens met both goals in FY21.

FIGURE 9.3: S.C. Counties That Met the Waste Reduction Goals in FY21



■ RECYCLING (percent) & DISPOSAL GOALS (p/p/d)
■ RECYCLING GOAL (percent) ■ DISPOSAL GOAL (p/p/d)

MSW IN SOUTH CAROLINA

щ.	z	,,, σ	U.		ا	U	_	_	Z	Z
COUNTY OF	POPULATION	NO. OF CURBSIDE PROGRAMS	NO. OF DROP-OFF SITES	RECYCLED (tons)	RECYCLING RATE (percent)	RECYCLING RATE (p/p/d)	DISPOSAL (tons)	DISPOSAL RATE (p/p/d)	GENERATION (tons)	GENERATION RATE (p/p/d)
Abbeville	24,295	1	9	7,030.06	31.95	1.59	14,974	3.38	22,004	4.96
Aiken	168,808	2	10	13,741.97	12.06	0.45	100,166	3.25	113,908	3.70
Allendale	8,039	0	5	130.78	1.69	0.09	7,600	5.18	7,731	5.27
Anderson	203,718	2	17	19,160.10	16.19	0.52	99,150	2.67	118,310	3.18
Bamberg	13,311	0	8	415.7	3.78	0.17	10,577	4.35	10.993	4.53
Barnwell	20,589	0	9	1,276.77	8.04	0.34	14,613	3.89	15,890	4.23
Beaufort	187,117	3	11	29,848.05	17.85	0.87	137,410	4.02	167,258	4.90
Berkeley	229,861	4	17	27,771.42	11.50	0.66	213,691	5.09	241,462	5.76
Calhoun	14,119	0	10	408.43	5.49	0.16	7,035	2.73	7,443	2.89
Charleston	408,235	1	23	130,488.10	25.29	1.75	385,570	5.18	516,058	6.93
Cherokee	56,216	0	16	6,285.52	12.65	0.61	43,384	4.23	49,670	4.84
Chester	32,294	1	12	1,254.85	5.12	0.21	23,243	3.94	24,498	4.16
Chesterfield	43,273	0	7	10,718.25	65.87	1.36	5,553	0.70	16,271	2.06
Clarendon	31,144	0	12	1,970.84	11.54	0.35	15,103	2.66	17,074	3.00
Colleton	38,604	0	14	2,991.21	11.78	0.42	22,398	3.18	25,389	3.60
Darlington	62,905	2	14	4,560.22	10.75	0.40	37,846	3.30	42,406	3.69
Dillon	28,292	1	13	1,419.28	5.13	0.27	26,223	5.08	27,642	5.35
Dorchester	161,540	1	14	20,041.31	24.76	0.68	60,901	2.07	80,942	2.75
Edgefield	25,657	2	8	2,868.47	17.36	0.61	13,651	2.92	16,519	3.53
Fairfield	20,948	0	11	1,213.32	5.63	0.32	20,349	5.32	21,562	5.64
Florence	137,059	1	15	33,314.44	22.42	1.33	115,297	4.61	148,611	5.94
Georgetown	63,404	7*	14	15,978.02	28.47	1.38	40,149	3.47	56,127	4.85
Greenville	525,534		17 9	102,529.54 9,251.96	15.11	1.07	576,102	6.01 7.64	678,632	7.08 8.37
Greenwood	69,351	1			8.73	0.73	96,717		105,969	
Hampton	18,561 351,029	5	11 27	4,587.28 110,081.09	35.01 27.77	1.35	8,517 286,288	2.51 4.47	13,104 396,369	3.87 6.19
Horry Jasper	28,791	2	6	2,490.58	14.78	1.72 0.47	14,357	2.73	16,848	3.21
Kershaw	65,403	2	12	3,646.28	8.70	0.47	38,267	3.21	41,913	3.51
Lancaster	96,016	0	13	4,325.32	11.17	0.31	34,405	1.96	38,730	2.21
Laurens	67,539	0	11	15,539.90	33.91	1.26	30,282	2.46	45,822	3.72
Lee	16,531	0	9	1,351.11	10.17	0.45	11,935	3.96	13,286	4.40
Lexington	293,991	11	11	205,257.80	52.27	3.83	187,427	3.49	392,685	7.32
Marion	29,183	0	3	1,296.99	14.66	0.24	7,551	1.42	8,848	1.66
Marlboro	26,667	0	4	6,595.48	49.79	1.36	6,651	1.37	13,246	2.72
McCormick	9,526	0	4	611.73	14.02	0.35	3,750	2.16	4,362	2.51
Newberry	37,719	0	12	9,030.57	14.84	1.31	51,815	7.53	60,846	8.84
Oconee	78,607	0	11	10,430.22	16.78	0.73	51,732	3.61	62,162	4.33
Orangeburg	84,223	1	22	15,434.49	19.11	1.00	65,322	4.25	80,756	5.25
Pickens	131,404	4	9	41,657.74	44.52	1.74	51,910	2.16	93,568	3.90
Richland	416,147	3	6	50,874.40	15.52	0.67	276,954	3.65	327,828	4.32
Saluda	18,862	1	7	856.57	6.83	0.25	11,690	3.40	12,547	3.64
Spartanburg	327,997	1	18	152,998.96	35.85	2.56	273,783	4.57	426,782	7.13
Sumter	105,556	1	10	23,724.99	26.56	1.23	65,616	3.41	89,341	4.64
Union	27,244	0	10	1,271.35	7.47	0.26	15,749	3.17	17,020	3.42
Williamsburg	31,026	2	20	2,034.72	16.49	0.36	10,308	1.82	12,343	2.18
York	282,090	5	16	75,218.31	29.44	1.46	180,271	3.50	255,489	4.96
S.C. TOTAL	5,118,425	68*	547	1,183,984.49	23.89	1.27	3,772,282	4.04	4,956,266	5.31

*One curbside program ended during the fiscal year. Ended FY21 with 67 curbside programs.

TSW IN SOUTH CAROLINA

COUNTY	POPULATION	DISPOSED OF, INCINERATED, OR EXPORTED (tons)	RECYCLED (tons)	GENERATION (tons)	RECYCLING RATE (percent)	DISPOSED OF, INCINERATED, OR EXPORTED RATE (p/p/d)	RECYCLING RATE (p/p/d)	GENERATION RATE (p/p/d)
Abbeville	24,295	26,934	7,689.16	34,623	22.21	6.07	1.73	7.8
Aiken	168,808	352,001	42,341.21	394,342	10.74	11.43	1.37	12.80
Allendale	8,039	18,315	64,888.91	83,204	77.99	12.48	44.23	56.7
Anderson	203,718	265,832	41,200.44	307,033	13.42	7.15	1.11	8.2
Bamberg	13,311	27,703	630.1	28,333	2.22	11.40	0.26	11.6
Barnwell	20,589	33,535	1,493.12	35,028	4.26	8.92	0.40	9.3
Beaufort	187,117	285,725	85,495.82	371,221	23.03	8.37	2.50	10.8
Berkeley	229,861	615,016	714,566.12	1,329,582	53.74	14.66	17.03	31.6
Calhoun	14,119	13,570	625.08	14,195	4.40	5.27	0.24	5.5
Charleston	408,235	1,072,205	270,075.71	1,342,281	20.12	14.39	3.63	18.0
Cherokee	56,216	80,897	13,180.49	94,077	14.01	7.89	1.28	9.1
Chester	32,294	55,488	12,327.87	87,816	18.18	9.41	2.09	11.5
Chesterfield	43,273	43,113	10,950.02	53,063	20.25	5.46	1.39	6.8
Clarendon	31,144	37,762	2,197.34	39,959	5.50	6.64	0.39	7.0
Colleton	38,604	76,189	5,263.86	81,453	6.46	10.81	0.75	11.5
Darlington	62,905	1,576,240	133,128.85	1,709,368	7.79	137.30	11.60	148.9
Dillon	28,292	48,506	1,655.36	50,162	3.30	9.39	0.32	9.7
Dorchester	161,540	186,857	46,787.14	233,644	20.02	6.34	1.59	7.9
Edgefield	25,657	38,298	3,099.54	41,398	7.49	8.18	0.66	8.8
-airfield	20,948	44,186	1,429.67	45,616	3.13	11.56	0.37	11.9
Florence	137,059	307,503	48,005.83	355,509	13.50	12.29	1.92	14.2
Georgetown	63,404	1,144,567	152,361.60	1,296,929	11.75	98.91	13.17	112.0
Greenville	525,534	979,559	163,926.28	1,143,485	14.34	10.21	1.71	11.9
Greenwood	69,351	149,122	13,493.85	162,616	8.30	11.78	1.07	12.8
Hampton	18,561	13,372	4,801.71	18,174	26.42	3.95	1.42	5.3
Horry	351,029	529,457	653,568.80	1,183,026	55.25	8.26	10.20	18.4
Jasper	28,791	106,016	284,324.88	390,341	72.84	20.18	54.11	74.2
Kershaw	65,403	80,176	57,679.44	137,855	41.84	6.72	4.83	11.5
ancaster	96,016	74,381	4,561.01	78,942	5.78	4.24	0.26	4.5
_aurens _ee	67,539 16,531	64,801 108,208	16,081.68 1,573.01	80,883 109,781	19.88 1.43	5.26 35,87	1.30 0.52	6.5 36.3
.exington Marion	293,991 29,183	526,078 46,004	796,248.59 1,551.99	1,322,327 47,556	60.22 3.26	9.81 8.64	14.84 0.29	24.6 8.9
Marlboro	26,667	22,163	24,171.23	46,334	52.17	4.55	4.97	9.5
McCormick Newberry	9,526 37,719	5,861 70,083	826.66 92,809.85	6,688 162,893	12.36 56.98	3.37 10.18	0.48	3.8 23.6
Oconee	78,607	122,204	23,478.07	145,682	16.12	8.52	1.64	10.1
Drangeburg	84,223	203,481	41,000.17	244,481	16.77	13.24	2.67	15.9
Pickens	131,404	103,288	68,166.22	171,454	39.76	4.31	2.84	7.1
Richland	416,147	796,753	163,852.68	960,608	17.06	10.49	2.16	12.6
Saluda	18,862	13,986	1070.97	15,057	7.11	4.06	0.31	4.3
Spartanburg	327,997	623,368	245,324.58	868,693	28.24	10.41	4.10	14.5
Sumter	105,556	120,421	25,142.50	145,564	17.27	6.25	1.31	7.5
Jnion	27,244	19,353	1,487.70	20,841	7.14	3.89	0.30	4.1
Williamsburg	31,026	21,154	5,033.77	26,188	19.22	3.74	0.30	4.6
York	282,090	286,432	1,025,334.14	1,311,766	78.16	5.56	19.92	25.4
S.C. TOTAL	5,118,425	11,436,163	5,374,903.02	16,811,066	31.97	12.24	5.75	18.0

SOUTH CAROLINA

connection.	DEGIDEN:	COMMERCIAL/	INDUSTRIAL (OFFICE/	705
COMMODITY	RESIDENTIAL	INSTITUTIONAL	PACKAGING)	TOTAL
		ASS	201	
Containers & Packaging - Mixed	3,929.91	78.72	0.24	4,008.8
Containers & Packaging - Brown	496.27	3.00	11.39	510.6
Containers & Packaging - Clear	1,002.77	3.28	29.70	1,035.7
Containers & Packaging - Green	686.72	1.00	17.73	705.4
Glass from Furniture, Appliances, &	54.61	5.00	0.75	60.3
Electronics	6.100.00	07.00	F0.03	6 721 04
TOTAL GLASS	6,170.28	91.00	59.81	6,321.09
Aluminum Cans	1,622.06	288.96	498.78	2,409.80
Ferrous. Magnetic	3.540.48	17.027.72	237.668.30	258,236.50
Mixed Scrap Metal (if not listed)	77,159.78	17,354.44	38.739.00	133.253.2
Non-Ferrous, Non-Magnetic	77,133.70	1.819.99	113.53	1.933.5
Steel Cans	461.45	500.67	354.84	1,316.9
TOTAL METAL	82,783.77	36,991.78	277,374.45	397,150.00
		PER	277,07 11 10	357,133.13
Cardboard	41,253.65	172,473.86	23.436.09	237,163,60
Magazines	_	160.31	3.82	164.1
Mixed Paper (if not listed)	8,894.14	6,494.47	1,154.37	16,542.98
Newspaper & Inserts	3,889.27	63.81	1.29	3,954.3
Office Paper	3,548.40	5,259.29	223.52	9,031.2
Paperboard	13.44	5.26	1.10	19.80
TOTAL PAPER	57,598.90	184,457.00	24,820.19	266,876.09
	PLA	STIC		
HDPE #2	1,336.08	186.03	234.89	1,757.00
LDPE #4	-	1,345.94	36.79	1,382.7
PET #1	2,590.38	190.83	2,995.65	5,776.86
PP #5	-	-	162.00	162.00
PS #6	_	33.84	-	33.84
Vinyl #3	-	0.99	-	0.99
Commingled PET & HDPE	456.36	49.09	21.14	526.59
Mixed Plastic (if not listed)	961.57	2,131.35	3,667.03	6,759.95
TOTAL PLASTIC	5,344.39	3,938.07	7,117.50	16,399.96
Alternative Daily Cover (mulch, compost)	13,120.25	ANICS MSW Exemption	MSW Exemption	13,120.25
Food (if recycled into compost)	3,585.17	14,652.56	15.63	18,253.36
Yard Trimmings (for use as boiler fuel)	6,339.63	127.68	15.03	6,467.3
Yard Trimmings (for use as boiler fuer) Yard Trimmings (if recycled into compost)	121,740.91	946.14	_	122,687.0!
Yard Trimmings (if recycled into composi)	86,121.83	1,403.02		87,524.85
TOTAL ORGANICS	230,907.79	17,129.40	15.63	248,052.82
TOTAL ORGANICS		D ITEMS	15.05	240,032.02
Appliances	11,467.94	3,365.04	1.991.25	16,824.23
Electronics	7,864.34	489.37	85.46	8,439.17
Lead-Acid Batteries (automobiles, trucks,			001.10	0,100111
			00	
	362.79	7,090.89	373.80	7,827.48
motorcycles)	362.79 32,588.14	7,090.89 7,434.73	373.80 89.41	
motorcycles) Tires (automobiles, trucks, motorcycles)	32,588.14	7,434.73	89.41	40,112.28
motorcycles) Tires (automobiles, trucks, motorcycles) Used Motor Oil (automobiles, trucks, motorcycles)	32,588.14 3,376.90	7,434.73 MSW Exemption	89.41 MSW Exemption	7,827.48 40,112.28 3,376.90
motorcycles) Tires (automobiles, trucks, motorcycles) Used Motor Oil (automobiles, trucks, motorcycles)	32,588.14 3,376.90 55,660.11	7,434.73 MSW Exemption 18,380.03	89.41	40,112.28 3,376.90
motorcycles) Tires (automobiles, trucks, motorcycles) Used Motor Oil (automobiles, trucks, motorcycles) TOTAL BANNED ITEMS	32,588.14 3,376.90 55,660.11 MISCELI	7,434.73 MSW Exemption 18,380.03 LANEOUS	89.41 MSW Exemption 2,539.92	40,112.28 3,376.90 76,580.0 0
motorcycles) Tires (automobiles, trucks, motorcycles) Used Motor Oil (automobiles, trucks, motorcycles) TOTAL BANNED ITEMS Antifreeze	32,588.14 3,376.90 55,660.11 MISCELI 155.04	7,434.73 MSW Exemption 18,380.03 LANEOUS	89.41 MSW Exemption	40,112.28 3,376.90 76,580.0 2,103.09
motorcycles) Tires (automobiles, trucks, motorcycles) Used Motor Oil (automobiles, trucks, motorcycles) TOTAL BANNED ITEMS Antifreeze Carpet	32,588.14 3,376.90 55,660.11 MISCELI 155.04 5.36	7,434.73 MSW Exemption 18,380.03 LANEOUS 1,917.80 6.25	89.41 MSW Exemption 2,539.92	40,112.28 3,376.90 76,580.0 2,103.09 11.6
motorcycles) Tires (automobiles, trucks, motorcycles) Used Motor Oil (automobiles, trucks, motorcycles) TOTAL BANNED ITEMS Antifreeze Carpet Carpet Padding	32,588.14 3,376.90 55,660.11 MISCELI 155.04 5.36 236.21	7,434.73 MSW Exemption 18,380.03 LANEOUS 1,917.80 6.25 0.30	89.41 MSW Exemption 2,539.92 30.25	40,112.28 3,376.90 76,580.00 2,103.09 11.6 236.5
motorcycles) Tires (automobiles, trucks, motorcycles) Used Motor Oil (automobiles, trucks, motorcycles) TOTAL BANNED ITEMS Antifreeze Carpet Carpet Padding Cooking Oil/Grease	32,588.14 3,376.90 55,660.11 MISCELI 155.04 5.36 236.21 204.38	7,434.73 MSW Exemption 18,380.03 ANEOUS 1,917.80 6.25 0.30 1,087.21	89.41 MSW Exemption 2,539.92 30.25 - - - 43.28	40,112.20 3,376.90 76,580.0 0 2,103.00 11,6 236.5 1,334.8°
motorcycles) Tires (automobiles, trucks, motorcycles) Used Motor Oil (automobiles, trucks, motorcycles) TOTAL BANNED ITEMS Antifreeze Carpet Carpet Padding Cooking Oil/Grease Fluorescent Bulbs and CFLs	32,588.14 3,376.90 55,660.11 MISCELI 155.04 5.36 236.21 204.38 38.64	7,434.73 MSW Exemption 18,380.03 LANEOUS 1,917.80 6.25 0.30	89.41 MSW Exemption 2,539.92 30.25	40,112.20 3,376.90 76,580.0 0 2,103.00 11.6 236.5 1,334.8 460.0
motorcycles) Tires (automobiles, trucks, motorcycles) Used Motor Oil (automobiles, trucks, motorcycles) TOTAL BANNED ITEMS Antifreeze Carpet Carpet Padding Cooking Oil/Grease Fluorescent Bulbs and CFLs Household Hazardous Materials	32,588.14 3,376.90 55,660.11 MISCELI 155.04 5.36 236.21 204.38 38.64 82.17	7,434.73 MSW Exemption 18,380.03 .ANEOUS 1,917.80 6.25 0.30 1,087.21 95.80	89.41 MSW Exemption 2,539.92 30.25 - - 43.28 325.57	40,112.26 3,376.96 76,580.0 6 2,103.09 11.6 236.5 1,334.8 460.0 82.1
motorcycles) Tires (automobiles, trucks, motorcycles) Used Motor Oil (automobiles, trucks, motorcycles) TOTAL BANNED ITEMS Antifreeze Carpet Carpet Padding Cooking Oil/Grease Fluorescent Bulbs and CFLs Household Hazardous Materials Inkjet/Toner Cartridges	32,588.14 3,376.90 55,660.11 MISCELI 155.04 5.36 236.21 204.38 38.64 82.17 1.66	7,434.73 MSW Exemption 18,380.03 .ANEOUS 1,917.80 6.25 0.30 1,087.21 95.80 - 1,132.24	89.41 MSW Exemption 2,539.92 30.25 - 43.28 325.57 - 4.06	40,112.20 3,376.90 76,580.0 11.6 236.5 1,334.8 460.0 82.1 1,137.90
motorcycles) Tires (automobiles, trucks, motorcycles) Used Motor Oil (automobiles, trucks, motorcycles) TOTAL BANNED ITEMS Antifreeze Carpet Carpet Padding Cooking Oil/Grease Fluorescent Bulbs and CFLs Household Hazardous Materials Inkjet/Toner Cartridges Items Not Listed	32,588.14 3,376.90 55,660.11 MISCELI 155.04 5.36 236.21 204.38 38.64 82.17 1.66 2,163.92	7,434.73 MSW Exemption 18,380.03 LANEOUS 1,917.80 6.25 0.30 1,087.21 95.80 - 1,132.24 13,923.10	89.41 MSW Exemption 2,539.92 30.25 - - 43.28 325.57	40,112.26 3,376.96 76,580.0 6 2,103.09 11.6 236.5 1,334.5 460.0 82.1' 1,137.96 27,501.36
motorcycles) Tires (automobiles, trucks, motorcycles) Used Motor Oil (automobiles, trucks, motorcycles) TOTAL BANNED ITEMS Antifreeze Carpet Carpet Padding Cooking Oil/Grease Fluorescent Bulbs and CFLs Household Hazardous Materials Inkjet/Toner Cartridges Items Not Listed Mattresses & Box Springs	32,588.14 3,376.90 55,660.11 MISCELL 155.04 5.36 236.21 204.38 38.64 82.17 1.66 2,163.92 627.67	7,434.73 MSW Exemption 18,380.03 LANEOUS 1,917.80 6.25 0.30 1,087.21 95.80 - 1,132.24 13,923.10 17.33	89.41 MSW Exemption 2,539.92 30.25 - 43.28 325.57 - 4.06 11,414.34	40,112.26 3,376.90 76,580.0 0 11.6 236.5 1,334.8; 460.0 82.1; 1,137.9 27,501.30
motorcycles) Tires (automobiles, trucks, motorcycles) Used Motor Oil (automobiles, trucks, motorcycles) TOTAL BANNED ITEMS Antifreeze Carpet Carpet Padding Cooking Oil/Grease Fluorescent Bulbs and CFLs Household Hazardous Materials Inkjet/Toner Cartridges Items Not Listed Mattresses & Box Springs Paint	32,588.14 3,376.90 55,660.11 MISCELI 155.04 5.36 236.21 204.38 38.64 82.17 1.66 2,163.92 627.67 349.63	7,434.73 MSW Exemption 18,380.03 .ANEOUS 1,917.80 6.25 0.30 1,087.21 95.80 - 1,132.24 13,923.10 17.33 122.52	89.41 MSW Exemption 2,539.92 30.25 - 43.28 325.57 - 4.06 11,414.34 - 105.95	40,112.26 3,376.90 76,580.0 0 2,103.09 11.6 236.5 1,334.8' 460.0 82.1' 1,137.9 27,501.30 645.00 578.10
motorcycles) Tires (automobiles, trucks, motorcycles) Used Motor Oil (automobiles, trucks, motorcycles) TOTAL BANNED ITEMS Antifreeze Carpet Carpet Padding Cooking Oil/Grease Fluorescent Bulbs and CFLs Household Hazardous Materials Inkjet/Toner Cartridges Items Not Listed Mattresses & Box Springs Paint Rechargeable Batteries	32,588.14 3,376.90 55,660.11 MISCELI 155.04 5.36 236.21 204.38 38.64 82.17 1.66 2,163.92 627.67 349.63 29.77	7,434.73 MSW Exemption 18,380.03 ANEOUS 1,917.80 6.25 0.30 1,087.21 95.80 - 1,132.24 13,923.10 17.33 122.52 174.43	89.41 MSW Exemption 2,539.92 30.25 43.28 325.57 4.06 11,414.34 105.95 5.10	40,112.26 3,376.90 76,580.00 2,103.09 11.6 236.5 1,334.8' 460.0 82.1' 1,137.9 27,501.30 645.00 578.10
motorcycles) Tires (automobiles, trucks, motorcycles) Used Motor Oil (automobiles, trucks, motorcycles) TOTAL BANNED ITEMS Antifreeze Carpet Carpet Padding Cooking Oil/Grease Fluorescent Bulbs and CFLs Household Hazardous Materials Inkjet/Toner Cartridges Items Not Listed Mattresses & Box Springs Paint Rechargeable Batteries Textiles (recycled – not donated for reuse)	32,588.14 3,376.90 55,660.11 MISCELI 155.04 5.36 236.21 204.38 38.64 82.17 1.66 2,163.92 627.67 349.63 29.77 1,301.37	7,434.73 MSW Exemption 18,380.03 ANEOUS 1,917.80 6.25 0.30 1,087.21 95.80 - 1,132.24 13,923.10 17.33 122.52 174.43 290.84	89.41 MSW Exemption 2,539.92 30.25	40,112.28 3,376.90 76,580.00 2,103.09 11.6 236.5 1,334.87 460.0 82.17 1,137.90 27,501.36 645.00 578.10 209.30 6,045.3
motorcycles) Tires (automobiles, trucks, motorcycles) Used Motor Oil (automobiles, trucks, motorcycles) TOTAL BANNED ITEMS Antifreeze Carpet Carpet Padding Cooking Oil/Grease Fluorescent Bulbs and CFLs Household Hazardous Materials Inkjet/Toner Cartridges Items Not Listed Mattresses & Box Springs Paint Rechargeable Batteries Textiles (recycled - not donated for reuse) Used Oil Filters	32,588.14 3,376.90 55,660.11 MISCELI 155.04 5.36 236.21 204.38 38.64 82.17 1.66 2,163.92 627.67 349.63 29.77 1,301.37 152.43	7,434.73 MSW Exemption 18,380.03 .ANEOUS 1,917.80 6.25 0.30 1,087.21 95.80 - 1,132.24 13,923.10 17.33 122.52 174.43 290.84 707.81	89.41 MSW Exemption 2,539.92 30.25	40,112.28 3,376.90 76,580.00 2,103.09 11.6 236.5 1,334.8° 460.0 82.1° 1,137.90 27,501.30 645.00 578.10 209.30 6,045.3
motorcycles) Tires (automobiles, trucks, motorcycles) Used Motor Oil (automobiles, trucks, motorcycles) TOTAL BANNED ITEMS Antifreeze Carpet Carpet Padding Cooking Oil/Grease Fluorescent Bulbs and CFLs Household Hazardous Materials Inkjet/Toner Cartridges Items Not Listed Mattresses & Box Springs Paint Rechargeable Batteries Textiles (recycled – not donated for reuse) Used Oil Filters Wood Packaging (pallets, crates, barrels)	32,588.14 3,376.90 55,660.11 MISCELI 155.04 5.36 236.21 204.38 38.64 82.17 1.66 2,163.92 627.67 349.63 29.77 1,301.37 152.43 26.44	7,434.73 MSW Exemption 18,380.03 .ANEOUS 1,917.80 6.25 0.30 1,087.21 95.80 - 1,132.24 13,923.10 17.33 122.52 174.43 290.84 707.81 9,542.50	89.41 MSW Exemption 2,539.92 30.25 43.28 325.57 4.06 11,414.34 105.95 5.10 4,453.10 8.15 21,862.61	40,112.28 3,376.90 76,580.00 11.6 236.5 1,334.8' 460.0 82.1' 1,137.90 27,501.30 645.00 578.10 209.33 6,045.3 868.39
motorcycles) Tires (automobiles, trucks, motorcycles) Used Motor Oil (automobiles, trucks, motorcycles) TOTAL BANNED ITEMS Antifreeze Carpet Carpet Padding Cooking Oil/Grease Fluorescent Bulbs and CFLs Household Hazardous Materials Inkjet/Toner Cartridges Items Not Listed Mattresses & Box Springs Paint Rechargeable Batteries Textiles (recycled - not donated for reuse) Used Oil Filters	32,588.14 3,376.90 55,660.11 MISCELI 155.04 5.36 236.21 204.38 38.64 82.17 1.66 2,163.92 627.67 349.63 29.77 1,301.37 152.43 26.44 5,374.69	7,434.73 MSW Exemption 18,380.03 LANEOUS 1,917.80 6.25 0.30 1,087.21 95.80 - 1,132.24 13,923.10 17.33 122.52 174.43 290.84 707.81 9,542.50 29,018.13	89.41 MSW Exemption 2,539.92 30.25	40,112.28 3,376.90 76,580.00 11.6 236.5 1,334.8' 460.0 82.1' 1,137.90 27,501.30 645.00 578.10 209.33 6,045.3 868.39
motorcycles) Tires (automobiles, trucks, motorcycles) Used Motor Oil (automobiles, trucks, motorcycles) TOTAL BANNED ITEMS Antifreeze Carpet Carpet Padding Cooking Oil/Grease Fluorescent Bulbs and CFLs Household Hazardous Materials Inkjet/Toner Cartridges Items Not Listed Mattresses & Box Springs Paint Rechargeable Batteries Textiles (recycled – not donated for reuse) Used Oil Filters Wood Packaging (pallets, crates, barrels)	32,588.14 3,376.90 55,660.11 MISCELI 155.04 5.36 236.21 204.38 38.64 82.17 1.66 2,163.92 627.67 349.63 29.77 1,301.37 152.43 26.44 5,374.69	7,434.73 MSW Exemption 18,380.03 .ANEOUS 1,917.80 6.25 0.30 1,087.21 95.80 - 1,132.24 13,923.10 17.33 122.52 174.43 290.84 707.81 9,542.50	89.41 MSW Exemption 2,539.92 30.25 43.28 325.57 4.06 11,414.34 105.95 5.10 4,453.10 8.15 21,862.61	40,112.28 3,376.90 76,580.00 2,103.09 11.6 236.5 1,334.87 460.0 82.17 1,137.90 27,501.36 645.00 578.10 209.30 6,045.3

ABBEVILLE COUNTY

COMMODITY	DECIDENTAL	COMMERCIAL/	INDUSTRIAL (OFFICE/	TOTAL
COMMODITY	RESIDENTIAL	INSTITUTIONAL	PACKAGING)	TOTAL
	Gl	LASS		
Containers & Packaging - Mixed	-	-	-	
Containers & Packaging - Brown	-	-	-	
Containers & Packaging - Clear	-	-	-	
Containers & Packaging - Green	-	-	-	
Glass from Furniture, Appliances, & Electronics	_	_	_	
TOTAL GLASS	0.00	0.00	0.00	0.00
TO THE GENERAL		ETAL	0.00	0.00
Aluminum Cans	8.43	-	-	8.43
Ferrous, Magnetic	_	-	-	
Mixed Scrap Metal (if not listed)	951.57	2.00	-	953.5
Non-Ferrous, Non-Magnetic	-	-	_	
Steel Cans	-	-	-	
TOTAL METAL	960.00	2.00	0.00	962.00
		APER		
Cardboard	130.27	78.00	-	208.27
Magazines Mixed Paper (if not listed)	16.90	9.40	-	25.20
Mixed Paper (if not listed) Newspaper & Inserts	16.80	8.40	-	25.20
Office Paper	-	0.04	_	0.04
Paperboard	_	0.04	_	0.0-
TOTAL PAPER	147.07	86.44	0.00	233.51
		ASTIC		
HDPE #2	_	-	-	
LDPE #4	_	_	_	
PET #1	17.23	17.55	_	34.78
PP #5	-	-	-	
PS #6	-	-	-	
Vinyl #3	-	-	-	
Commingled PET & HDPE	-	-	-	
Mixed Plastic (if not listed) TOTAL PLASTIC	- 17.23	- 17.55	0.00	34.78
TOTAL PLASTIC		GANICS	0.00	34.70
Alternative Daily Cover (mulch, compost)	-	MSW Exemption	MSW Exemption	
Food (if recycled into compost)	_	_	_	
Yard Trimmings (for use as boiler fuel)	_	-	-	
Yard Trimmings (if recycled into compost)	-	-	-	
Yard Trimmings (if recycled into mulch)	_	-	_	
TOTAL ORGANICS	0.00	0.00	0.00	0.00
	BANN	ED ITEMS		
Appliances		-	-	
Electronics	38.70	-	-	38.70
Lead-Acid Batteries (automobiles, trucks,	6.50	25.76	_	32.26
motorcycles) Tires (automobiles, trucks, motorcycles)	272.65	_	_	272.65
Used Motor Oil (automobiles, trucks,				
motorcycles)	30.50	MSW Exemption	MSW Exemption	30.50
TOTAL BANNED ITEMS	348.35	25.76	0.00	374.1
	MISCEL	LANEOUS		
Antifreeze	-	0.05	-	0.0!
Carpet	-	-	-	
Carpet Padding		-	-	
Cooking Oil/Grease	3.13	-	-	3.13
Fluorescent Bulbs and CFLs	-	-	-	
Household Hazardous Materials Inkiet/Toner Cartridges	-	0.08	_	0.08
Items Not Listed	_	2.84	5.418.00	5,420.84
Mattresses & Box Springs		2.04	5,410.00	3,420.0-
Paint	_	_		
Rechargeable Batteries	_	_	_	
	_	_		
-			_	1.0
Textiles (recycled - not donated for reuse)	1.00	0.01		
Textiles (recycled - not donated for reuse) Used Oil Filters	1.00 0.50	0.01 0.05	_	0.55
Textiles (recycled - not donated for reuse) Used Oil Filters Wood Packaging (pallets, crates, barrels)			- 5,418.00	0.55
Textiles (recycled - not donated for reuse) Used Oil Filters Wood Packaging (pallets, crates, barrels) TOTAL MISCELLANEOUS	0.50 4.63 COMMINGLEI	0.05		0.55
Textiles (recycled - not donated for reuse) Used Oil Filters Wood Packaging (pallets, crates, barrels) TOTAL MISCELLANEOUS TOTAL COMMINGLED RECYCLABLES TOTAL FOR ALL	0.50 4.63	0.05 3.03	5,418.00 0.00 5,418.00	

AIKEN COUNTY

сомморіту	RESIDENTIAL	COMMERCIAL/	INDUSTRIAL (OFFICE/	TOTAL
		INSTITUTIONAL ASS	PACKAGING)	
ontainers & Packaging - Mixed	69.64	A33 _	_	69.
ontainers & Packaging - Brown	05.04	_	_	05.
ontainers & Packaging - Clear	_	_	_	
ontainers & Packaging - Green	_	_	_	
ilass from Furniture, Appliances, &				
lectronics	-	-	-	
OTAL GLASS	69.64	0.00	0.00	69.
	ME	TAL		
luminum Cans	8.62	0.25	-	8.
errous, Magnetic	-	-	-	
lixed Scrap Metal (if not listed)	2,751.96	27.62	-	2,779
on-Ferrous, Non-Magnetic	-	-	-	
teel Cans	2 500 50	-	-	2 500
OTAL METAL	2,760.58	27.87 PER	0.00	2,788.
ardboard	1.101.87	4,497.91	_	5.599
Magazines	1,101.07	-,457.51		3,333.
Nixed Paper (if not listed)	_	24.75	_	24
lewspaper & Inserts		24.75		27
Office Paper		2.18		2
Paperboard	_	2.10	_	
OTAL PAPER	1,101.87	4,524.84	0.00	5,626
	PLA	STIC		
IDPE #2	26.45	0.99	-	27.
DPE #4	-	36.67	-	36
PET #1	80.27	0.40	-	80
PP #5	-	-	-	
PS #6	-	-	-	
'inyl #3	-	-	-	
Commingled PET & HDPE	-	-	-	
Mixed Plastic (if not listed)		37.30	-	37.
OTAL PLASTIC	106.72	75.36 ANICS	0.00	182.
Alternative Daily Cover (mulch, compost)	ORGA	MSW Exemption	MSW Exemption	
ood (if recycled into compost)	_	433.46	WOW Exemption	433
ard Trimmings (for use as boiler fuel)	_	0.07	_	0
ard Trimmings (if recycled into compost)	_	0.02	_	0
'ard Trimmings (if recycled into mulch)	_	0.05	_	0
OTAL ORGANICS	0.00	433.60	0.00	433.
	BANNE	DITEMS		
ppliances	_	15.74	_	15
lectronics	252.85	1.01	0.30	254
ead-Acid Batteries (automobiles, trucks,	8.10	75.67	2.09	85.
notorcycles)			2.03	
ires (automobiles, trucks, motorcycles)	589.13	309.21	-	898
Jsed Motor Oil (automobiles, trucks,	26.09	MSW Exemption	MSW Exemption	26.
notorcycles) OTAL BANNED ITEMS	876.17	401.63	2.39	1,280
O TAE DARRIED ITEMS		ANEOUS	2.33	1,200
ntifreeze	1.32	-	_	1
arpet	_	_	_	
Carpet Padding	_	-	_	
cooking Oil/Grease	_	2.14	_	2
luorescent Bulbs and CFLs	_	1.35	0.84	2
lousehold Hazardous Materials	13.00	-	-	13.
nkjet/Toner Cartridges	_	0.10	_	C
	-	52.48	1.27	53
	_	-	-	
lattresses & Box Springs			1.27	1
lattresses & Box Springs aint	-	0.06		1
lattresses & Box Springs aint echargeable Batteries	-	0.06 0.92	0.12	
fattresses & Box Springs laint lechargeable Batteries extiles (recycled - not donated for reuse)	-	0.92 -	-	
fattresses & Box Springs aint lechargeable Batteries extiles (recycled - not donated for reuse) lsed Oil Filters	-	0.92 - 5.55	- 0.14	5
ems Not Listed Mattresses & Box Springs aint lechargeable Batteries extiles (recycled - not donated for reuse) Ised Oil Filters Vood Packaging (pallets, crates, barrels)	-	0.92 - 5.55 234.78	- 0.14 665.48	5 900
lattresses & Box Springs aint echargeable Batteries extiles (recycled - not donated for reuse) sed Oil Filters /ood Packaging (pallets, crates, barrels)	- - - - - 14.32	0.92 - 5.55 234.78 297.38	- 0.14	5
lattresses & Box Springs aint echargeable Batteries extiles (recycled - not donated for reuse) sed Oil Filters		0.92 - 5.55 234.78	- 0.14 665.48	5 900

ALLENDALE COUNTY

COMMODITY	RESIDENTIAL	COMMERCIAL/	INDUSTRIAL (OFFICE/	TOTAL
COMMODITY		INSTITUTIONAL	PACKAGING)	TOTAL
	Gl	LASS		
Containers & Packaging - Mixed	-	-	-	
Containers & Packaging - Brown	-	-	-	
Containers & Packaging - Clear	-	-	-	
Containers & Packaging - Green	-	-	-	
Glass from Furniture, Appliances &	_	_	_	
Electronics				
TOTAL GLASS	0.00	0.00	0.00	0.0
Alumainum Coma	MI	ETAL 0.13		0.1
Aluminum Cans Ferrous, Magnetic	_	22.28	_	22.2
Mixed Scrap Metal (if not listed)	7.43	22.20	_	7.4
Non-Ferrous, Non-Magnetic	7.45	-	_	7
Steel Cans		5.32	_	5.3
TOTAL METAL	7.43	27.73	0.00	35.1
TO TAL METAL		APER	0.00	55.1
Cardboard	-	21.48	_	21.4
Magazines	_		_	21.1
Mixed Paper (if not listed)	_	-	-	
Newspaper & Inserts	_	_	_	
Office Paper	_	5.86	_	5.8
Paperboard	_	-	_	5.0
TOTAL PAPER	0.00	27.34	0.00	27.3
		ASTIC		27.0
HDPE #2	-	-	-	
LDPE #4	_	_	_	
PET #1	-	-	-	
PP #5	-	-	-	
PS #6	-	-	-	
Vinyl #3	_	-	-	
Commingled PET & HDPE	_	1.65	-	1.6
Mixed Plastic (if not listed)	_	-	-	
TOTAL PLASTIC	0.00	1.65	0.00	1.6
	ORG	ANICS		
Alternative Daily Cover (mulch, compost)	-	MSW Exemption	MSW Exemption	
Food (if recycled into compost)	-	-	-	
Yard Trimmings (for use as boiler fuel)	-	-	-	
Yard Trimmings (if recycled into compost) Yard Trimmings (if recycled into mulch)	_	_	-	
TOTAL ORGANICS	0.00	0.00	0.00	0.0
TOTAL ORGANICS		ED ITEMS	0.00	0.0
Appliances	DAININ	ED ITEMS	_	
Electronics	21.30	0.16	_	21.4
Lead-Acid Batteries (automobiles, trucks,	21.50	0.10		
motorcycles)	-	-	0.15	0.
Tires (automobiles, trucks, motorcycles)	23.14	0.61	-	23.7
Used Motor Oil (automobiles, trucks,			MCM Evenenticu	
motorcycles)	0.99	MSW Exemption	MSW Exemption	0.9
TOTAL BANNED ITEMS	45.43	0.77	0.15	46.3
	MISCEL	LANEOUS		
Antifreeze	-	-	-	
Carpet	-	-	-	
Carpet Padding	-	-	-	
Cooking Oil/Grease	-	-	-	
Fluorescent Bulbs and CFLs	-	-	0.02	0.0
Household Hazardous Materials	-	-	-	
nkjet/Toner Cartridges	-	-	-	
tems Not Listed	-	0.34	0.50	0.0
Mattresses & Box Springs	-	-	-	
	_	-	-	
		_	-	
Rechargeable Batteries	-			
Rechargeable Batteries Textiles (recycled - not donated for reuse)	-	-	-	
Rechargeable Batteries Textiles (recycled - not donated for reuse) Used Oil Filters	- - -	- 0.04	_ 	0.0
Rechargeable Batteries Textiles (recycled - not donated for reuse) Used Oil Filters Wood Packaging (pallets, crates, barrels)	- - -	19.38	- - -	19.3
Rechargeable Batteries Textiles (recycled - not donated for reuse) Used Oil Filters Wood Packaging (pallets, crates, barrels)	- - - - 0.00	19.38 19.76	- - - 0.52	
Rechargeable Batteries Textiles (recycled - not donated for reuse) Used Oil Filters Wood Packaging (pallets, crates, barrels) TOTAL MISCELLANEOUS	COMMINGLE	19.38 1 9.76 D RECYCLABLES		19.3 20. 2
Paint Rechargeable Batteries Textiles (recycled - not donated for reuse) Used Oil Filters Wood Packaging (pallets, crates, barrels) TOTAL MISCELLANEOUS TOTAL COMMINGLED RECYCLABLES TOTAL FOR ALL		19.38 19.76	0.52 0.67	19.3

ANDERSON COUNTY

COMMODITY	RESIDENTIAL	COMMERCIAL/	INDUSTRIAL (OFFICE/	TOTAL
СОММОВІТТ		INSTITUTIONAL	PACKAGING)	TOTAL
Containors ⁹ Dackaging Mixed	GL	.ASS		
ontainers & Packaging - Mixed		-	-	0.7
Containers & Packaging - Brown	91.66	-	-	91
ontainers & Packaging - Clear	167.01	-	-	16'
ontainers & Packaging - Green	140.71	-	-	140
lass from Furniture, Appliances &	_	_	_	
lectronics				
OTAL GLASS	399.38	0.00	0.00	399
	1	ETAL		
luminum Cans	28.26	0.20	81.21	109
errous, Magnetic	-	32.28	6,171.82	6,20
ixed Scrap Metal (if not listed)	2,841.80	12.62	111.00	2,96
on-Ferrous, Non-Magnetic	-	-	-	
teel Cans	-	5.32	-	
OTAL METAL	2,870.06	50.42	6,364.03	9,28
		\PER		
ardboard	1,486.99	1,335.48	156.00	2,97
agazines	_	-	_	
ixed Paper (if not listed)	615.22	41.93	39.72	69
ewspaper & Inserts	_	-	_	
ffice Paper	_	30.92	_	30
aperboard	_	_	_	
OTAL PAPER	2,102.21	1,408.33	195.72	3,700
	,	ASTIC		
DPE #2	_	41.09	-	4
DPE #4	_	_	_	
ET#1	_	0.43	0.33	(
P #5	_	_	_	
S #6	_	_	_	
inyl #3	_	_	_	
ommingled PET & HDPE	54.72	1.65	_	5
fixed Plastic (if not listed)	31.72	35.08	6.83	4
OTAL PLASTIC	54.72	78.25	7.16	14
OTAL PLASTIC		ANICS	7.10	17
Iternative Daily Cover (mulch, compost)		MSW Exemption	MSW Exemption	
ood (if recycled into compost)		3.46	WOW Exemption	
ard Trimmings (for use as boiler fuel)	_	0.07	-	
	_	0.07	_	
ard Trimmings (if recycled into compost)	-		-	
ard Trimmings (if recycled into mulch)	-	0.05	-	(
OTAL ORGANICS	0.00	3.60	0.00	į
	BANNE	ED ITEMS		
ppliances	-	15.77	-	1
lectronics	104.50	0.17	-	10
ead-Acid Batteries (automobiles, trucks,		215.25	46.88	26
notorcycles)			40.00	
res (automobiles, trucks, motorcycles)	1,720.19	133.64	-	1,85
Ised Motor Oil (automobiles, trucks,	218.32	MSW Exemption	MSW Exemption	21
notorcycles)				
OTAL BANNED ITEMS	2,043.01	364.83	46.88	2,45
	MISCEL	LANEOUS		
ntifreeze	-	135.64	_	13
arpet	-	0.02	-	(
arpet Padding	-	-	-	
ooking Oil/Grease	6.70	11.49	-	1
luorescent Bulbs and CFLs	_	0.40	_	(
ousehold Hazardous Materials	_	-	-	
kjet/Toner Cartridges		0.27		
ems Not Listed	_	2,105.11	313.43	2,41
attresses & Box Springs	_	_	_	
aint	_	_	_	
echargeable Batteries	_	88.19	_	8
extiles (recycled - not donated for reuse)	_	2.83	_	
sed Oil Filters	_	0.97	_	
/ood Packaging (pallets, crates, barrels)		148.23	298.06	44
OTAL MISCELLANEOUS	6.70	2,493.15	611.49	3,11
- INE MINOREFURIE		RECYCLABLES	011.49	3,11
		2 N = 5 N 5 F A 19 F = 5		
OTAL COMMINGLED RECYCLABLES	59.36	0.80	0.00	6

BAMBERG COUNTY

COMMODITY	DECIDENT	COMMERCIAL/	INDUSTRIAL (OFFICE/	TOTAL
COMMODITY	RESIDENTIAL	INSTITUTIONAL	PACKAGING)	TOTAL
	GI	LASS		
Containers & Packaging - Mixed	-	-	-	
Containers & Packaging - Brown	-	-	-	
Containers & Packaging - Clear	-	-	-	
Containers & Packaging - Green	-	-	-	
Glass from Furniture, Appliances &	_	_	_	
Electronics				
TOTAL GLASS	0.00	0.00	0.00	0.00
Alumainum Coma	MI	ETAL		
Aluminum Cans Ferrous, Magnetic	-	_	_	
Mixed Scrap Metal (if not listed)	80.54	0.52	_	81.0
Non-Ferrous, Non-Magnetic	80.54	0.32	_	81.00
Steel Cans	_	_	_	
TOTAL METAL	80.54	0.52	0.00	81.00
TOTAL METAL		APER	0.00	01.00
Cardboard	58.77	78.78	_	137.55
Magazines	-	75.75	_	.57.5
Mixed Paper (if not listed)	-	-	-	
Newspaper & Inserts	_	_	_	
Office Paper	_	-	-	
Paperboard	_	_	_	
TOTAL PAPER	58.77	78.78	0.00	137.5
		ASTIC		
HDPE #2	-	-	-	
LDPE #4	-	-	_	
PET #1	-	-	-	
PP #5	-	-	_	
PS #6	-	-	_	
Vinyl #3	-	-	_	
Commingled PET & HDPE	-	-	-	
Mixed Plastic (if not listed)	7.01	1.61	_	8.62
TOTAL PLASTIC	7.01	1.61	0.00	8.62
	ORC	SANICS		
Alternative Daily Cover (mulch, compost)	-	MSW Exemption	MSW Exemption	
Food (if recycled into compost)	-	-	-	
Yard Trimmings (for use as boiler fuel)	-	-	-	
Yard Trimmings (if recycled into compost)	-	-	-	
Yard Trimmings (if recycled into mulch)	-	-	-	
TOTAL ORGANICS	0.00	0.00	0.00	0.00
Appliances	BANNI	ED ITEMS		
Appliances Electronics	16.66	_	_	16.66
	10.00	-	-	
Lead-Acid Batteries (automobiles, trucks, motorcycles)	-	23.74	-	23.74
Tires (automobiles, trucks, motorcycles)	19.66	102.95	_	122.6
Used Motor Oil (automobiles, trucks,				
motorcycles)	25.46	MSW Exemption	MSW Exemption	25.46
TOTAL BANNED ITEMS	61.78	126.69	0.00	188.4
	MISCEL	LANEOUS		
Antifreeze	-	-	-	
Carpet	_	_	_	
Carpet Padding	_	-	_	
Cooking Oil/Grease	-	_	_	
Fluorescent Bulbs and CFLs	_	_	_	
Household Hazardous Materials	-	-	-	
nkjet/Toner Cartridges	-	-	_	
tems Not Listed	_	_	_	
Mattresses & Box Springs	-	-	_	
Paint	_	_	_	
Rechargeable Batteries	-	-	-	
/	-	_	_	
lextiles (recycled - not donated for reuse)		_	-	
Used Oil Filters	-	_	_	
Used Oil Filters Wood Packaging (pallets, crates, barrels)	- - 0.00	- 0.00	- 0.00	0.00
Textiles (recycled - not donated for reuse) Used Oil Filters Wood Packaging (pallets, crates, barrels) TOTAL MISCELLANEOUS		O.00 D RECYCLABLES	0.00	0.00
Used Oil Filters Wood Packaging (pallets, crates, barrels)			0.00	0.00

BARNWELL COUNTY

		COMMERCIAL/	INDUSTRIAL (OFFICE/	
COMMODITY	RESIDENTIAL	INSTITUTIONAL	PACKAGING)	TOTAL
	GI	LASS		
Containers & Packaging - Mixed	-	-	-	
Containers & Packaging - Brown	-	-	-	
Containers & Packaging - Clear	_	-	_	
Containers & Packaging - Green	-	-	-	
lass from Furniture, Appliances &				
lectronics	-	-	-	
OTAL GLASS	0.00	0.00	0.00	0.0
	M	ETAL		
luminum Cans	-	0.03	_	0.
errous, Magnetic	_	_	_	
Mixed Scrap Metal (if not listed)	230.31	-	-	230
Ion-Ferrous, Non-Magnetic	_	-	_	
Steel Cans	_	_	_	
OTAL METAL	230.31	0.03	0.00	230.
	P/	APER		
ardboard	232.41	487.75	-	720
Magazines	_	_	_	
Aixed Paper (if not listed)	_	0.61	_	0
Newspaper & Inserts	_	_	_	
Office Paper	_	1.69	_	1.
Paperboard		1.03		1.
TOTAL PAPER	232.41	490.05	0.00	722.
OIALPAPER		ASTIC 450.05	0.00	722.
IDPE #2	PL/	0.24		0.
DPE #4	-	31.55	_	31.
PET #1	_	0.09	_	0.0
PP #5	_	0.09	_	0.0
	-	-	-	
PS #6	-	-	-	
/inyl #3	-	-	-	
Commingled PET & HDPE	-	_	-	_
Mixed Plastic (if not listed)		0.95	-	0.
TOTAL PLASTIC	0.00	32.83	0.00	32.
	ORG	ANICS		
Alternative Daily Cover (mulch, compost)	-	MSW Exemption	MSW Exemption	
Food (if recycled into compost)	-	62.86	-	62.
'ard Trimmings (for use as boiler fuel)	-	0.07	-	0.
(ard Trimmings (if recycled into compost)	-	0.02	-	0.0
(ard Trimmings (if recycled into mulch)	-	0.05	-	0.0
OTAL ORGANICS	0.00	63.00	0.00	63.0
	BANNI	ED ITEMS		
Appliances	-	0.03	-	0.
Electronics	71.28	-	_	71.
ead-Acid Batteries(automobiles, trucks,		38.28		38.
notorcycles)	-	30.28	-	
ires (automobiles, trucks, motorcycles)	90.57	-		90.
Jsed Motor Oil (automobiles, trucks,	23.96	MSW Exemption	MSW Exemption	23.9
notorcycles)			-	
OTAL BANNED ITEMS	185.81	38.31	0.00	224
	MISCEL	LANEOUS		
ntifreeze	-	-	-	
Carpet	-	-	-	
Carpet Padding	-	-	_	
Cooking Oil/Grease	_	3.41	_	3
luorescent Bulbs and CFLs	-	-	_	
Household Hazardous Materials	_	_	_	
nkjet/Toner Cartridges	_	-	_	
tems Not Listed	_	_	_	
Mattresses & Box Springs				
Paint	_		_	
echargeable Batteries	-	0.01	-	0
extiles (recycled - not donated for reuse)	-	0.01	_	U
	-	-	-	
Jsed Oil Filters	0.60	-	-	0.
Vood Packaging (pallets, crates, barrels)	-			
OTAL MISCELLANEOUS	0.60	3.42	0.00	4.
		O RECYCLABLES		
OTAL COMMINGLED RECYCLABLES	0.00	0.00	0.00	0.0
TOTAL FOR ALL	649.13	627.64	0.00	1,276.

BEAUFORT COUNTY

СОММОДІТУ	RESIDENTIAL	COMMERCIAL/ INSTITUTIONAL	INDUSTRIAL (OFFICE/ PACKAGING)	TOTAL
	GL	ASS	PACKAGING	
Containers & Packaging - Mixed	963.77	60.00	-	1,023.
Containers & Packaging - Brown	-	-	-	
Containers & Packaging - Clear	_	-	-	
Containers & Packaging - Green	_	-	-	
Class from Furniture, Appliances &				
lectronics	_	_	-	
OTAL GLASS	963.77	60.00	0.00	1,023.
		TAL		
luminum Cans	129.43	3.57	-	133.0
errous, Magnetic	-	0.65	-	0.
Nixed Scrap Metal (if not listed)	0.88	418.10	-	418.
Non-Ferrous, Non-Magnetic	-	40.00	-	40.0
OTAL METAL	130.31	462.32	0.00	40.0 592 .
OTAL METAL		PER 402.32	0.00	392.
ardboard	1,789.64	5,425.46	_	7.215.
Magazines	1,700.04	5, 125.40	_	7,213.
Nixed Paper (if not listed)	776.02	86.54	_	862.
lewspaper & Inserts	732.04	_	_	732.
Office Paper	27.74	1,591.40	0.10	1,619.
Paperboard	13.44	-	-	13.
OTAL PAPER	3,338.88	7,103.40	0.10	10,442.
	PLA	STIC		
IDPE #2	-	1.27	-	1.
DPE #4	-	43.23	-	43.
PET #1	-	1.15	-	1
PP #5	-	-	-	
PS #6	-	-	-	
/inyl #3	-	-	-	
Commingled PET & HDPE	401.64	-	-	401.
Mixed Plastic (if not listed)	-	39.35	0.00	39.
TOTAL PLASTIC	401.64	85.00 ANICS	0.00	486.0
Alternative Daily Cover (mulch, compost)	-	MSW Exemption	MSW Exemption	
ood (if recycled into compost)	_	665.66		665.
'ard Trimmings (for use as boiler fuel)	5,421.32	0.07	_	5,421.
'ard Trimmings (if recycled into compost)	_	0.02	-	0.
'ard Trimmings (if recycled into mulch)	_	329.05	-	329.
OTAL ORGANICS	5,421.32	994.80	0.00	6,416
		DITEMS		
Appliances	1,990.00	2,005.74	-	3,995.
Electronics	164.04	7.47	-	171
ead-Acid Batteries (automobiles, trucks,	_	136.09	-	136.
notorcycles)				
	197.32	F60.96		75/
ires (automobiles, trucks, motorcycles)	184.23	569.86	_	
ires (automobiles, trucks, motorcycles) Used Motor Oil (automobiles, trucks,	184.23 127.97	569.86 MSW Exemption	- MSW Exemption	754. 127.
ires (automobiles, trucks, motorcycles) Ised Motor Oil (automobiles, trucks, notorcycles)			- MSW Exemption 0.00	
ires (automobiles, trucks, motorcycles) Ised Motor Oil (automobiles, trucks, notorcycles)	127.97 2,466.24	MSW Exemption		127.
rires (automobiles, trucks, motorcycles) Jsed Motor Oil (automobiles, trucks, notorcycles) OTAL BANNED ITEMS	127.97 2,466.24	MSW Exemption 2,719.16		127.
iries (automobiles, trucks, motorcycles) Jsed Motor Oil (automobiles, trucks, notorcycles) FOTAL BANNED ITEMS Antifreeze Carpet	127.97 2,466.24	MSW Exemption 2,719.16 LANEOUS		127. 5,185 .
ires (automobiles, trucks, motorcycles) Jsed Motor Oil (automobiles, trucks, notorcycles) FOTAL BANNED ITEMS Antifreeze Garpet Carpet Padding	127.97 2,466.24	MSW Exemption 2,719.16 LANEOUS		127. 5,185 .
ires (automobiles, trucks, motorcycles) Used Motor Oil (automobiles, trucks, notorcycles) OTAL BANNED ITEMS Antifreeze Carpet Carpet Padding Cooking Oil/Grease	127.97 2,466.24	MSW Exemption 2,719.16 LANEOUS		127. 5,185. 8.
ires (automobiles, trucks, motorcycles) Ised Motor Oil (automobiles, trucks, notorcycles) OTAL BANNED ITEMS Intifreeze arpet arpet Padding ooking Oil/Grease luorescent Bulbs and CFLs	127.97 2,466.24 MISCELL - - -	MSW Exemption 2,719.16 LANEOUS 8.99 -		127 5,185. 8. 49.
ires (automobiles, trucks, motorcycles) Ised Motor Oil (automobiles, trucks, notorcycles) IOTAL BANNED ITEMS Intifreeze Itarpet Itarpet Padding Itarpet Paddin	127.97 2,466.24 MISCELL - - -	MSW Exemption 2,719.16 LANEOUS 8.99 - - 49.49 1.57		127 5,185. 8. 49
ires (automobiles, trucks, motorcycles) Ised Motor Oil (automobiles, trucks, motorcycles) OTAL BANNED ITEMS Intifreeze Itarpet Padding Itarp	127.97 2,466.24 MISCELL 0.20	MSW Exemption 2,719.16 LANEOUS 8.99 - - 49.49 1.57 - 2.51		127. 5,185. 8. 49. 1.
ires (automobiles, trucks, motorcycles) Ised Motor Oil (automobiles, trucks, notorcycles) OTAL BANNED ITEMS Intifreeze I	127.97 2,466.24 MISCELL - - -	MSW Exemption 2,719.16 LANEOUS 8.99		127 5,185. 8. 49. 1
ires (automobiles, trucks, motorcycles) Ised Motor Oil (automobiles, trucks, notorcycles) OTAL BANNED ITEMS Intifreeze I	127.97 2,466.24 MISCELL 0.20 53.88	MSW Exemption 2,719.16 LANEOUS 8.99 - - 49.49 1.57 - 2.51		127 5,185. 8. 49. 1 2 59
ires (automobiles, trucks, motorcycles) sed Motor Oil (automobiles, trucks, notorcycles) OTAL BANNED ITEMS ntifreeze arpet arpet Padding ooking Oil/Grease luorescent Bulbs and CFLs ousehold Hazardous Materials nkjet/Toner Cartridges ems Not Listed lattresses & Box Springs aint	127.97 2,466.24 MISCELL 0.20	MSW Exemption 2,719.16 LANEOUS 8.99		127 5,185. 8 49 1 2 59 14.
ires (automobiles, trucks, motorcycles) Used Motor Oil (automobiles, trucks, notorcycles) USOTAL BANNED ITEMS Antifreeze Carpet Carpet Padding Cooking Oil/Grease Uuorescent Bulbs and CFLs Household Hazardous Materials hkjet/Toner Cartridges Leems Not Listed Mattresses & Box Springs Lechargeable Batteries	127.97 2,466.24 MISCELL 0.20 53.88	MSW Exemption 2,719.16 LANEOUS 8.99		127 5,185. 8. 49. 1 2 59. 14. 45.
ires (automobiles, trucks, motorcycles) Used Motor Oil (automobiles, trucks, notorcycles) USED MOTOR ITEMS Antifreeze Carpet Carpet Padding Cooking Oil/Grease Uluorescent Bulbs and CFLs Household Hazardous Materials hkjet/Toner Cartridges Ceems Not Listed Mattresses & Box Springs Valuet Sp	127.97 2,466.24 MISCELL 0.20 53.88 - 45.20	MSW Exemption 2,719.16 LANEOUS 8.99 - 49.49 1.57 - 2.51 5.48 14.00 - 0.94 7.00		127. 5,185. 8. 49. 1. 2. 59. 14. 45. 0.
ires (automobiles, trucks, motorcycles) Ised Motor Oil (automobiles, trucks, motorcycles) OTAL BANNED ITEMS Intifreeze Itarpet Padding Itarp	127.97 2,466.24 MISCELL 0.20 53.88	MSW Exemption 2,719.16 LANEOUS 8.99 - 49.49 1.57 - 2.51 5.48 14.00 - 0.94 7.00 2.73		127. 5,185. 8. 49. 1. 2 59. 14. 45. 0. 7. 6.
ires (automobiles, trucks, motorcycles) Ised Motor Oil (automobiles, trucks, motorcycles) OTAL BANNED ITEMS Intifreeze Itarpet Padding Itarp	127.97 2,466.24 MISCELL 0.20 53.88 - 45.20 - 3.35	MSW Exemption 2,719.16 LANEOUS 8.99	- - - - - - - - - -	127. 5,185. 8. 49. 1. 2 59. 14. 45. 0. 7. 6.
ires (automobiles, trucks, motorcycles) Ised Motor Oil (automobiles, trucks, notorcycles) OTAL BANNED ITEMS Intifreeze arpet Padding ooking Oil/Grease Iluorescent Bulbs and CFLs Iousehold Hazardous Materials nkjet/Toner Cartridges Items Not Listed Itetresses & Box Springs aint echargeable Batteries echargeable Batteries echarges (recycled - not donated for reuse) Ised Oil Filters Vood Packaging (pallets, crates, barrels)	127.97 2,466.24 MISCELL 0.20 53.88 - 45.20 - 3.35 - 102.63	MSW Exemption 2,719.16 LANEOUS 8.99		127 5,185. 8. 49. 1 2 59 14. 45. 0 7. 6. 593.
rires (automobiles, trucks, motorcycles) Jsed Motor Oil (automobiles, trucks, notorcycles) OTAL BANNED ITEMS Antifreeze	127.97 2,466.24 MISCELL 0.20 53.88 - 45.20 - 3.35 - 102.63	MSW Exemption 2,719.16 LANEOUS 8.99	- - - - - - - - - - -	127. 5,185. 8. 49. 1. 2 59. 14. 45. 0. 7. 6.

BERKELEY COUNTY

TABLE 9.14: Berkeley County M		COMMERCIAL/	INDUSTRIAL (OFFICE/	
COMMODITY	RESIDENTIAL	INSTITUTIONAL	PACKAGING)	TOTAL
	GL	.ASS		
Containers & Packaging - Mixed	-	-	-	
Containers & Packaging - Brown	-	-	-	
Containers & Packaging - Clear	-	-	-	
Containers & Packaging - Green	-	-	-	
Glass from Furniture, Appliances & Electronics	_	-	-	
TOTAL GLASS	0.00	0.00	0.00	0.0
TO THE GEAGS		TAL	0.00	0.0
Aluminum Cans	906.10	0.95	-	907.0
Ferrous, Magnetic	2,150.40	1,911.14	14.30	4,075.8
Mixed Scrap Metal (if not listed)	1,848.92	247.00	802.93	2,898.8
Non-Ferrous, Non-Magnetic	_	-	-	
Steel Cans	-	-	-	
TOTAL METAL	4,905.42	2,159.09	817.23	7,881.7
		PER		
Cardboard	5,808.80	4,507.99	207.89	10,524.68
Magazines	-	7010	-	70.1
Mixed Paper (if not listed)	-	30.18	-	30.18
Newspaper & Inserts Office Paper	3,293.10	- 2.27	-	3,295.3
Paperboard	3,293.10	2.21	_	3,293.3
TOTAL PAPER	9,101.90	4,540.44	207.89	13,850.2
		ASTIC 4,540.44	207.03	15,050.2
HDPE #2	815.30	2.27	_	817.5
LDPE #4	-	84.59	-	84.59
PET #1	1,299.20	65.65	_	1,364.8
PP #5	-	-	-	
PS #6	-	-	-	
Vinyl #3	-	-	-	
Commingled PET & HDPE	-	15.00	-	15.00
Mixed Plastic (if not listed)	- 27/ 50	29.66	-	29.60
TOTAL PLASTIC	2,114.50	197.17 ANICS	0.00	2,311.67
Alternative Daily Cover (mulch, compost)	OKO.	MSW Exemption	MSW Exemption	
Food (if recycled into compost)	_	537.53		537.5
Yard Trimmings (for use as boiler fuel)	_	-	_	
Yard Trimmings (if recycled into compost)	-	-	-	
Yard Trimmings (if recycled into mulch)	-	-	-	
TOTAL ORGANICS	0.00	537.53	0.00	537.5
	BANNE	DITEMS		
Appliances	-	-	-	
Electronics	225.31	57.45	11.36	294.12
Lead-Acid Batteries (automobiles, trucks,	15.84	253.04	6.31	275.19
motorcycles) Tires (automobiles, trucks, motorcycles)	1,222.00	170.68		1,392.6
Used Motor Oil (automobiles, trucks, motorcycles)			-	
motorcycles)	107.18	MSW Exemption	MSW Exemption	107.1
TOTAL BANNED ITEMS	1,570.33	481.17	17.67	2,069.1
	MISCEL	LANEOUS		
Antifreeze	7.92	0.20	0.50	8.6
Carpet	-	-	-	
Carpet Padding	48.96	-	-	48.9
Cooking Oil/Grease	-	15.56	3.83	19.3
Fluorescent Bulbs and CFLs	-	2.55	1.99	4.5
		- 0.20	-	0.4
Household Hazardous Materials	0.03		0.26	
Household Hazardous Materials nkjet/Toner Cartridges	0.01	0.20	0.56	151 0
Household Hazardous Materials Inkjet/Toner Cartridges Items Not Listed	0.01 0.01	151.27	0.56	151.8
Household Hazardous Materials nkjet/Toner Cartridges tems Not Listed Mattresses & Box Springs			-	
Household Hazardous Materials Inkjet/Toner Cartridges Items Not Listed Mattresses & Box Springs Paint	0.01	151.27 - -	0.56 - 0.25	0.2
Household Hazardous Materials nkjet/Toner Cartridges tems Not Listed Mattresses & Box Springs Paint Rechargeable Batteries		151.27 - - 5.24	-	0.2 5.2
Household Hazardous Materials nkjet/Toner Cartridges tems Not Listed Mattresses & Box Springs Paint Rechargeable Batteries Fextiles (recycled - not donated for reuse)	0.01 - - 0.01 -	151.27 - - 5.24 5.43	- 0.25 - -	0.2 5.2 5.4
Household Hazardous Materials Inkjet/Toner Cartridges Items Not Listed Mattresses & Box Springs Paint Rechargeable Batteries Textiles (recycled - not donated for reuse) Used Oil Filters	0.01	151.27 - - 5.24	-	0.2 5.2 5.4 12.5
Household Hazardous Materials Inkjet/Toner Cartridges Items Not Listed Mattresses & Box Springs Paint Rechargeable Batteries Textiles (recycled - not donated for reuse) Used Oil Filters Wood Packaging (pallets, crates, barrels)	0.01 - - 0.01 -	151.27 - - 5.24 5.43 3.00	- 0.25 - - 6.09	0.2 5.2 5.4 12.5 736.2
Household Hazardous Materials Inkjet/Toner Cartridges Items Not Listed Mattresses & Box Springs Paint Rechargeable Batteries Textiles (recycled - not donated for reuse) Used Oil Filters Wood Packaging (pallets, crates, barrels)	0.01 - - 0.01 - 3.47 - 60.38	151.27 - - 5.24 5.43 3.00 267.88	- 0.25 - - 6.09 468.35	0.2 5.2 5.4 12.5 736.2
Household Hazardous Materials Inkjet/Toner Cartridges Items Not Listed Mattresses & Box Springs Paint Rechargeable Batteries Textiles (recycled - not donated for reuse) Used Oil Filters Wood Packaging (pallets, crates, barrels) TOTAL MISCELLANEOUS TOTAL COMMINGLED RECYCLABLES TOTAL FOR ALL	0.01 - - 0.01 - 3.47 - 60.38	151.27 - 5.24 5.43 3.00 267.88 451.33	- 0.25 - - 6.09 468.35	151.8- 0.2- 5.2- 5.4- 12.5- 736.2 993.5- 127.5- 27,771.42

CALHOUN COUNTY

COMMODITY	DECIDENTIAL	COMMERCIAL/	INDUSTRIAL (OFFICE/	T0711
COMMODITY	RESIDENTIAL	INSTITUTIONAL	PACKAGING)	TOTAL
	G	LASS		
Containers & Packaging - Mixed	-	-	-	
Containers & Packaging - Brown	-	-	-	
Containers & Packaging - Clear	-	-	-	
Containers & Packaging - Green	-	-	-	
Glass from Furniture, Appliances &	_	_	_	
Electronics				
TOTAL GLASS	0.00	0.00	0.00	0.00
Aluminum Cans	3.95	ETAL		7.0
Ferrous, Magnetic	5.95	_	-	3.9
Mixed Scrap Metal (if not listed)	262.39		_	262.3
Non-Ferrous, Non-Magnetic	202.39	_	_	202.3
Steel Cans	_	_	_	
TOTAL METAL	266.34	0.00	0.00	266.3
O A E ME IA E		APER	0.00	200.5
Cardboard	12.80	30.92	_	43.77
Magazines		-	_	13.77
Mixed Paper (if not listed)	_	-	_	
Newspaper & Inserts	_	_	_	
Office Paper	_	-	_	
Paperboard	_	_	_	
TOTAL PAPER	12.80	30.92	0.00	43.7
		ASTIC	3.00	10.7
HDPE #2	_	_	_	
LDPE #4	_	_	_	
PET #1	_	_	-	
PP #5	_	_	_	
PS #6	_	_	_	
/inyl #3	_	_	_	
Commingled PET & HDPE	_	_	-	
Mixed Plastic (if not listed)	_	_	-	
TOTAL PLASTIC	0.00	0.00	0.00	0.00
	ORC	GANICS		
Alternative Daily Cover (mulch, compost)	-	MSW Exemption	MSW Exemption	
Food (if recycled into compost)	-	-	-	
(ard Trimmings (for use as boiler fuel)	-	-	-	
Yard Trimmings (if recycled into compost)	-	-	-	
Yard Trimmings (if recycled into mulch)	_	_	-	
TOTAL ORGANICS	0.00	0.00	0.00	0.0
	BANN	ED ITEMS		
Appliances		-		
Electronics	18.41	-	2.06	20.4
Lead-Acid Batteries (automobiles, trucks,	1.20	_	_	1.2
notorcycles)				
Fires (automobiles, trucks, motorcycles) Used Motor Oil (automobiles, trucks,	43.50	-	-	43.5
motorcycles)	22.70	MSW Exemption	MSW Exemption	22.7
TOTAL BANNED ITEMS	85.81	0.00	2.06	87.8
OTAL BANNED ITEMS		LLANEOUS	2.00	07.0
	MISCEL			
Antifreeze	MISCE	LLANEOUS	_	
	MISCE -	LLANEOUS -	-	
Carpet	MISCE	- - -	- -	
Carpet Carpet Padding	MISCE - - -	- - - -	- - -	
Carpet Carpet Padding Cooking Oil/Grease	MISCE - - - -	- - - - -	-	
Carpet Carpet Padding Cooking Oil/Grease Fluorescent Bulbs and CFLs	MISCE - - - - -	- - - - -	- - -	
Carpet Carpet Padding Cooking Oil/Grease Fluorescent Bulbs and CFLs Household Hazardous Materials	MISCE - - - - -	- - - - - -	- - - -	
Carpet Carpet Padding Cooking Oil/Grease Fluorescent Bulbs and CFLs Household Hazardous Materials nkjet/Toner Cartridges	MISCE		- - - - - 10 50	10.5
Carpet Carpet Padding Cooking Oil/Grease Fluorescent Bulbs and CFLs Household Hazardous Materials nkjet/Toner Cartridges tems Not Listed	MISCE		- - - - - 10.50	10.5
Carpet Carpet Padding Cooking Oil/Grease Fluorescent Bulbs and CFLs Household Hazardous Materials nkjet/Toner Cartridges tems Not Listed Mattresses & Box Springs	MISCE		- - - - - 10.50	10.5
Carpet Carpet Padding Cooking Oil/Grease Fluorescent Bulbs and CFLs Household Hazardous Materials nkjet/Toner Cartridges tems Not Listed Mattresses & Box Springs	MISCE		- - - - - 10.50	10.5
Carpet Carpet Padding Cooking Oil/Grease Fluorescent Bulbs and CFLs Household Hazardous Materials nkjet/Toner Cartridges tems Not Listed Mattresses & Box Springs Paint Rechargeable Batteries	MISCE		- - - - - 10.50 - -	10.5
Carpet Carpet Padding Cooking Oil/Grease Fluorescent Bulbs and CFLs Household Hazardous Materials Inkjet/Toner Cartridges Items Not Listed Mattresses & Box Springs Paint Rechargeable Batteries Textiles (recycled – not donated for reuse)	MISCE		- - - - 10.50 - - -	10.50
Antifreeze Carpet Carpet Carpet Padding Cooking Oil/Grease Fluorescent Bulbs and CFLs Household Hazardous Materials Inkjet/Toner Cartridges Items Not Listed Mattresses & Box Springs Paint Rechargeable Batteries Textiles (recycled – not donated for reuse) Used Oil Filters	MISCE		- - - - 10.50 - - - -	10.50
Carpet Carpet Padding Cooking Oil/Grease Fluorescent Bulbs and CFLs Household Hazardous Materials Inkjet/Toner Cartridges Items Not Listed Mattresses & Box Springs Paint Rechargeable Batteries Textiles (recycled - not donated for reuse) Used Oil Filters Wood Packaging (pallets, crates, barrels)	- - - - - - - - - -	- - - - - - - - - - -	- - - - -	
Carpet Carpet Padding Cooking Oil/Grease Fluorescent Bulbs and CFLs Household Hazardous Materials Inkjet/Toner Cartridges Items Not Listed Mattresses & Box Springs Paint Rechargeable Batteries Textiles (recycled - not donated for reuse) Used Oil Filters	- - - - - - - - - - - - - - - - - - -	- - - - - - - - - - - - - - - - - - -	- - - - 10.50 - - - - - 10.50	10.5
Carpet Carpet Padding Cooking Oil/Grease Fluorescent Bulbs and CFLs Household Hazardous Materials Inkjet/Toner Cartridges Items Not Listed Mattresses & Box Springs Paint Rechargeable Batteries Textiles (recycled – not donated for reuse) Used Oil Filters Wood Packaging (pallets, crates, barrels)	- - - - - - - - - - - - - - - - - - -	- - - - - - - - - - -	- - - - -	

CHARLESTON COUNTY

0011115	DECIDE:	COMMERCIAL/	INDUSTRIAL (OFFICE/	705
COMMODITY	RESIDENTIAL	INSTITUTIONAL	PACKAGING)	TOTAL
	GL	.ASS		
Containers & Packaging - Mixed	-	-	-	
Containers & Packaging - Brown	-	-	-	
Containers & Packaging - Clear	-	-	-	
Containers & Packaging - Green	-	-	-	
Glass from Furniture, Appliances &	_	_	0.75	0.7
Electronics				
TOTAL GLASS	0.00	0.00	0.75	0.7
Aluminum Cans	MI	ETAL	0.10	1.11
	-	1.02 66.36	0.10	1.1 66.3
Ferrous, Magnetic Mixed Scrap Metal (if not listed)	2.093.05	191.07	3.918.00	6.202.1
Non-Ferrous, Non-Magnetic	2,093.03	191.07	3,918.00	0,202.1
Steel Cans	_	_	_	
TOTAL METAL	2,093.05	258.45	3,918.10	6,269.60
O IAE ME IAE		APER	3,310.10	0,205.00
Cardboard	-	8,309.50	574.25	8.883.7
Magazines	_	-	0.50	0.5
Mixed Paper (if not listed)	_	47.99	0.25	48.2
Newspaper & Inserts	_	_	=	
Office Paper	_	287.93	0.75	288.6
Paperboard	_		=	200.0
TOTAL PAPER	0.00	8,645.42	575.75	9,221.1
	PL/	ASTIC		
HDPE #2	_	2.26	_	2.20
_DPE #4	_	83.97	-	83.9
PET #1	_	0.18	-	0.1
PP #5	_	_	-	
PS #6	_	_	-	
Vinyl #3	_	-	_	
Commingled PET & HDPE	_	_	_	
Mixed Plastic (if not listed)	-	587.57	271.35	858.9
TOTAL PLASTIC	0.00	673.98	271.35	945.33
	ORG	ANICS		
Alternative Daily Cover (mulch, compost)	1,005 (0	MSW Exemption	MSW Exemption	0.51/.0
Food (if recycled into compost)	1,896.49	818.16	-	2,714.6
/ard Trimmings (for use as boiler fuel)	-	0.07	-	0.0
Yard Trimmings (if recycled into compost)	66,146.47	0.02 130.55	-	66,146.49 130.5
Yard Trimmings (if recycled into mulch)	68.043.06	948.80	0.00	
TOTAL ORGANICS	68,042.96	948.80 ED ITEMS	0.00	68,991.7
Appliances	BANN	31.45	1,990.00	2.021.4
Electronics	338.60	84.75	1,990.00	423.3
Lead-Acid Batteries (automobiles, trucks,				
motorcycles)	0.85	393.72	-	394.5
Fires (automobiles, trucks, motorcycles)	2,782.63	413.43	_	3,196.0
Jsed Motor Oil (automobiles, trucks,			N4614/ E	
motorcycles)	202.55	MSW Exemption	MSW Exemption	202.5
TOTAL BANNED ITEMS	3,324.63	923.35	1,990.00	6,237.9
	MISCEL	LANEOUS		
Antifreeze	0.98	40.42	_	41.4
Carpet	_	1.00	-	1.00
Carpet Padding	_	-	-	
Cooking Oil/Grease	-	58.14	-	58.1
Fluorescent Bulbs and CFLs	5.50	25.25	_	30.7
Household Hazardous Materials	-	-	-	
nkjet/Toner Cartridges	_	3.73	0.09	3.8
tems Not Listed	_	2,066.38	1,552.00	3,618.3
Mattresses & Box Springs	_	-	_	
Paint	_	_	_	
	9.25	3.37	_	12.6
Rechargeable Batteries		1.92	_	1.9
	-			111.7
Textiles (recycled - not donated for reuse)	- 7.50	104.23	_	111.7
Rechargeable Batteries Textiles (recycled - not donated for reuse) Used Oil Filters Wood Packaging (pallets, crates, barrels)	7.50 -	104.23 290.94	4,833.00	5,123.9
Textiles (recycled - not donated for reuse) Used Oil Filters Wood Packaging (pallets, crates, barrels)	- 7.50 - 23.23		4,833.00 6,385.09	5,123.9
Textiles (recycled - not donated for reuse) Used Oil Filters Wood Packaging (pallets, crates, barrels)	- 23.23 COMMINGLEI	290.94		5,123.9
Textiles (recycled - not donated for reuse) Used Oil Filters	- 23.23	290.94 2,595.38		

CHEROKEE COUNTY

COMMODITY	RESIDENTIAL	COMMERCIAL/	INDUSTRIAL (OFFICE/	TOTAL
COMMODITY		INSTITUTIONAL	PACKAGING)	TOTAL
Containers 9 Dealessing Missel	GL,	ASS		
Containers & Packaging - Mixed	- 11 70	-	- 11.70	22.57
Containers & Packaging - Brown	11.39	-	11.39	22.78
Containers & Packaging - Clear	27.44	-	27.44	54.8
Containers & Packaging - Green	17.73	-	17.73	35.4
Class from Furniture, Appliances &	_	_	_	
Electronics	FC FC	0.00	FC FC	117.1
TOTAL GLASS	56.56	0.00	56.56	113.13
Aluminum Cans	1.90	TAL 0.06	1.91	3.8'
Ferrous, Magnetic	1.90	0.06	354.47	354.4°
Mixed Scrap Metal (if not listed)	203.73	1.04	207.34	412.1
Non-Ferrous, Non-Magnetic	203.73	1.04	207.54	412.1
Steel Cans	4.93	_	4.93	9.8
TOTAL METAL	210.56	1.10	568.65	780.3
IOIALMEIAL		PER	500.05	780.3
Cardboard	158.34	1,006.47	919.30	2,084.1
Magazines	150.54	1,000.47	919.50	2,084.1
Mixed Paper (if not listed)	38.37	- 5.67	38.37	82.4
Newspaper & Inserts	30.37	3.07	30.37	02.4
Office Paper	-	0.49	13.50	13.9
	_	0.49	13.50	15.9
Paperboard TOTAL PAPER	196.71	1,012.63	971.17	2,180.5
IOIAL PAPER		ASTIC 1,012.65	971.17	2,100.5
HDPE #2	PEA	0.47	6.75	7.2
LDPE #4	_	17.64	0.75	17.6
PET #1	-	17.04	_	17.0
PP #5	_	_	_	
PS #6	_	_	-	
Vinyl #3	_	_	_	
Commingled PET & HDPE	-	-	_	
Mixed Plastic (if not listed)	14.08	12.18	72.33	98.5
TOTAL PLASTIC	14.08	30.29	79.08	123.4
TOTAL PLASTIC		ANICS	75.08	125.4
Alternative Daily Cover (mulch, compost)		MSW Exemption	MSW Exemption	
Food (if recycled into compost)	_	58.07	_	58.0
Yard Trimmings (for use as boiler fuel)	_	-	_	30.0
Yard Trimmings (if recycled into compost)	_	_	_	
Yard Trimmings (if recycled into mulch)	_	_	_	
TOTAL ORGANICS	0.00	58.07	0.00	58.0
		DITEMS	5,55	55.5
Appliances	_	_	_	
Electronics	31.46	_	3.25	34.7
Lead-Acid Batteries (automobiles, trucks,				
notorcycles)	2.00	449.64	19.63	471.2
Fires (automobiles, trucks, motorcycles)	720.19	38.56	_	758.7
Used Motor Oil (automobiles, trucks,	22.45		MSW Everentian	
motorcycles)	22.45	MSW Exemption	MSW Exemption	22.4
TOTAL BANNED ITEMS	776.10	488.20	22.88	1,287.1
	MISCELL	LANEOUS		
Antifreeze	1.20	-	6.75	7.9
Carpet	_	-	-	
Carpet Padding	_	_	_	
Cooking Oil/Grease	-	1.66	-	1.6
Fluorescent Bulbs and CFLs	_	1.59	0.03	1.6
Household Hazardous Materials	-	-	-	
nkjet/Toner Cartridges	_	0.05	_	0.0
tems Not Listed	-	-	-	
terris Not Listed	_	-	_	
		_	_	
Mattresses & Box Springs	_		_	0.0
Mattresses & Box Springs	-	0.01	=	
Mattresses & Box Springs Paint Rechargeable Batteries	-	0.01	_	
Mattresses & Box Springs Paint Rechargeable Batteries Textiles (recycled – not donated for reuse)	- - - 22.45	0.01 - 1.25	-	
Mattresses & Box Springs Paint Rechargeable Batteries Textiles (recycled - not donated for reuse) Used Oil Filters	- - - 22.45 5.84	-	1,702.00	23.70 1,707.8
Mattresses & Box Springs Paint Rechargeable Batteries Textiles (recycled - not donated for reuse) Used Oil Filters Wood Packaging (pallets, crates, barrels)		- 1.25	1,702.00 1,708.78	23.7
Mattresses & Box Springs Paint Rechargeable Batteries Textiles (recycled - not donated for reuse) Used Oil Filters Wood Packaging (pallets, crates, barrels)	5.84 29.49	1.25 0.05	-	23.7 1,707.8
Mattresses & Box Springs Paint Rechargeable Batteries Textiles (recycled - not donated for reuse) Used Oil Filters Wood Packaging (pallets, crates, barrels) TOTAL MISCELLANEOUS	5.84 29.49	- 1.25 0.05 4.61	-	23.7 1,707.8

CHESTER COUNTY

сомморіту	RESIDENTIAL	COMMERCIAL/	INDUSTRIAL (OFFICE/	TOTAL
		INSTITUTIONAL ASS	PACKAGING)	
Containers & Packaging - Mixed	_	.A33 _	_	
Containers & Packaging - Brown	_	_	_	
Containers & Packaging - Clear	_	-	_	
Containers & Packaging - Green	_	-	_	
Glass from Furniture, Appliances &				
lectronics	-	-	_	
OTAL GLASS	0.00	0.00	0.00	0.0
lumainum Cana		TAL		
luminum Cans errous, Magnetic	4.20	0.02	3.80	4.: 3.8
Aixed Scrap Metal (if not listed)	57.00	-	5.60	57.0
Ion-Ferrous, Non-Magnetic	57.00	_	_	57.0
iteel Cans	52.00	_	44.81	96.
OTAL METAL	113.20	0.02	48.61	161.
	PA	PER		
Cardboard	15.09	385.76	-	400.
/lagazines	-	-	-	
Nixed Paper (if not listed)	-	0.50	-	0.
lewspaper & Inserts	-	-	-	
Office Paper	-	0.19	-	0
Paperboard	-	700 (=	-	/ 07
TOTAL PAPER	15.09	386.45 ASTIC	0.00	401.
HDPE #2	PLA	0.19		0.
DPE #4		7.24	-	7.
PET#1		7.27	_	7.
PP #5	_	_	_	
PS #6	_	-	_	
/inyl #3	-	-	-	
Commingled PET & HDPE	-	-	-	
Mixed Plastic (if not listed)	52.00	2.07	2.10	56
TOTAL PLASTIC	52.00	9.50	2.10	63.6
VI VI D. II G. (ORG	ANICS	MOWE	
Alternative Daily Cover (mulch, compost)	-	MSW Exemption	MSW Exemption	F/ /
food (if recycled into compost) Yard Trimmings (for use as boiler fuel)	-	54.06 0.07	-	54.0 O.
ard Trimmings (for use as boiler ruer) (ard Trimmings (if recycled into compost)		0.07	_	0.0
'ard Trimmings (if recycled into mulch)	_	0.05	_	0.0
OTAL ORGANICS	0.00	54.20	0.00	54.3
		DITEMS		
appliances	44.20	0.03	-	44.
Electronics	75.60	-	0.05	75.
ead-Acid Batteries (automobiles, trucks,	2.00	33.36	0.04	35.4
notorcycles)		55.50	5.04	
Fires (automobiles, trucks, motorcycles)	352.79	-	-	352.
Jsed Motor Oil (automobiles, trucks, notorcycles)	36.20	MSW Exemption	MSW Exemption	36.2
OTAL BANNED ITEMS	510.79	33.39	0.09	544.
		LANEOUS	2.00	3111
ntifreeze	-	-	-	
Carpet	_	-	_	
Carpet Padding	_	-	-	
Cooking Oil/Grease	-	-	-	
luorescent Bulbs and CFLs	-	-	0.03	0.
Iousehold Hazardous Materials	12.00	-	_	12.
nkjet/Toner Cartridges	-	-	0.04	0.
ems Not Listed	-	-	-	
lattresses & Box Springs	-	-	-	
echargeable Batteries	-	0.01	-	0
echargeable batteries	-	0.01	-	U
	-	-	-	3.
extiles (recycled - not donated for reuse)	7 00		-	٥.
extiles (recycled - not donated for reuse) Jsed Oil Filters	3.00		14 22	1/4
extiles (recycled - not donated for reuse) Used Oil Filters Vood Packaging (pallets, crates, barrels)	-	0.01	14.22 14.29	14. 29 .
extiles (recycled - not donated for reuse) Ised Oil Filters Vood Packaging (pallets, crates, barrels)	- 15.00	O.01 RECYCLABLES	14.22 14.29	
Textiles (recycled - not donated for reuse) Used Oil Filters Wood Packaging (pallets, crates, barrels) TOTAL MISCELLANEOUS TOTAL COMMINGLED RECYCLABLES	- 15.00		14.29	14. 29 .

CHESTERFIELD COUNTY

сомморіту	RESIDENTIAL	COMMERCIAL/	INDUSTRIAL (OFFICE/	TOTAL
СОММОВПУ		INSTITUTIONAL	PACKAGING)	IOIAL
	G	LASS		
Containers & Packaging - Mixed	-	-	-	
Containers & Packaging - Brown	-	-	-	
Containers & Packaging - Clear	-	-	-	
Containers & Packaging - Green	-	-	-	
Glass from Furniture, Appliances &	_	_	_	
Electronics TOTAL GLASS	0.00	0.00	0.00	0.00
TOTAL GLASS		ETAL 0.00	0.00	0.00
Aluminum Cans		0.03	_	0.03
Ferrous, Magnetic	_	-	_	0.0
Mixed Scrap Metal (if not listed)	249.37	1,317.45	_	1,566.8
Non-Ferrous, Non-Magnetic		_	_	1,22212.
Steel Cans	-	_	_	
TOTAL METAL	249.37	1,317.48	0.00	1,566.8
	P/	APER		
Cardboard	_	816.58	_	816.58
Magazines	_	-	-	
Mixed Paper (if not listed)	-	181.94	-	181.94
Newspaper & Inserts	-	-	-	
Office Paper	-	0.22	-	0.2
Paperboard	-	-	-	
TOTAL PAPER	0.00	998.74	0.00	998.74
	PL	ASTIC		
HDPE #2	-	0.22	-	0.22
LDPE #4	-	8.05	-	8.0
PET #1	-	-	-	
PP #5	-	-	-	
PS #6	_	-	-	
Vinyl #3 Commingled PET & HDPE	_	_	_	
Mixed Plastic (if not listed)		307.27		307.2'
TOTAL PLASTIC	0.00	315.54	0.00	315.54
		CANICS	5.60	0.0.0
Alternative Daily Cover (mulch, compost)	-	MSW Exemption	MSW Exemption	
Food (if recycled into compost)	-	3,021.45	_	3,021.4
Yard Trimmings (for use as boiler fuel)	_	0.07	_	0.0
Yard Trimmings (if recycled into compost)	-	0.02	-	0.03
Yard Trimmings (if recycled into mulch)	-	0.05	-	0.0
TOTAL ORGANICS	0.00	3,021.59	0.00	3,021.59
	BANN	ED ITEMS		
Appliances	-	0.03	-	0.03
Electronics	73.89	-	-	73.89
Lead-Acid Batteries (automobiles, trucks, motorcycles)	4.33	45.20	-	49.5
Tires (automobiles, trucks, motorcycles)	272.14	42.29	_	314.43
Used Motor Oil (automobiles, trucks,				
motorcycles)	41.11	MSW Exemption	MSW Exemption	41.1
TOTAL BANNED ITEMS	391.47	87.52	0.00	478.99
	MISCEL	LLANEOUS		
Antifreeze	_	_	_	
Carpet	-	-	-	
Carpet Padding	-	-	-	
Cooking Oil/Grease	1.62	2.42	-	4.04
Fluorescent Bulbs and CFLs	-	-	-	
Household Hazardous Materials	-	-	-	
Inkjet/Toner Cartridges	_	-	-	
tems Not Listed	-	4,039.31	-	4,039.3
Mattresses & Box Springs	-	-	-	
Paint	-	_	-	
Rechargeable Batteries	-	0.03	-	0.0
	-	2.15	-	2.1
Textiles (recycled - not donated for reuse)		1.95	-	2.83
Textiles (recycled - not donated for reuse) Used Oil Filters	0.87	1.95		
Textiles (recycled - not donated for reuse) Used Oil Filters Wood Packaging (pallets, crates, barrels)	-	-	_	
Textiles (recycled - not donated for reuse) Used Oil Filters Wood Packaging (pallets, crates, barrels)	2.49	- 4,045.86	- 0.00	4,048.3
Textiles (recycled - not donated for reuse) Used Oil Filters Wood Packaging (pallets, crates, barrels) TOTAL MISCELLANEOUS	2.49 COMMINGLE	- 4,045.86 D RECYCLABLES		4,048.35
TOTAL FOR ALL	2.49	- 4,045.86	0.00	4,048.3 288.1 10,718.2

CLARENDON COUNTY

COMMODITY	RESIDENTIAL	COMMERCIAL/	INDUSTRIAL (OFFICE/	TOTAL
		INSTITUTIONAL ASS	PACKAGING)	
ontainers & Packaging - Mixed	-	-	_	
Containers & Packaging - Brown	_	_	_	
Containers & Packaging - Clear	_	-	_	
Containers & Packaging - Green	-	-	-	
class from Furniture, Appliances &	_	_	_	
lectronics	2.22	0.00	0.00	
OTAL GLASS	0.00	0.00	0.00	0.0
luminum Cans	- MI	0.15	_	0
errous, Magnetic	_	22.28	_	22.
lixed Scrap Metal (if not listed)	360.90	-	-	360.
Ion-Ferrous, Non-Magnetic	_	-	_	
teel Cans	-	5.32	-	5.
OTAL METAL	360.90	27.75	0.00	388.
a valla a a val		APER 64E 03		726
ardboard Magazines	81.60	645.02	-	726.
Aixed Paper (if not listed)	_	0.49	_	0.
Nixed Paper (Il Not listed)	_	-		0.
Office Paper	-	6.05	-	6.
Paperboard	-	-	_	
TOTAL PAPER	81.60	651.56	0.00	733
IDDE III	PL	ASTIC		
HDPE #2 LDPE #4	-	0.19 7.05	-	O 7.
PET #1	_	7.05	_	7.
PP #5		_		
PS #6	_	_	_	
/inyl #3	-	-	-	
Commingled PET & HDPE	_	1.65	_	1.
Mixed Plastic (if not listed)	-	0.76	-	0.
TOTAL PLASTIC	0.00	9.65 ANICS	0.00	9.
Alternative Daily Cover (mulch, compost)	ORC	MSW Exemption	MSW Exemption	
food (if recycled into compost)	_	83.74	-	83
ard Trimmings (for use as boiler fuel)	-	-	-	
'ard Trimmings (if recycled into compost)	-	-	-	
ard Trimmings (if recycled into mulch)	-	-	-	
OTAL ORGANICS	0.00	83.74	0.00	83.
nnliances	BANNI	ED ITEMS		
Appliances Electronics	51.25	0.16	_	51
ead-Acid Batteries (automobiles, trucks,	51.25			
notorcycles)	-	56.72	-	56
ires (automobiles, trucks, motorcycles)	510.31	24.36	-	534.
Jsed Motor Oil (automobiles, trucks,	15.87	MSW Exemption	MSW Exemption	15.
notorcycles) OTAL BANNED ITEMS	577.43	81.24	0.00	658.
OTAL BANNED ITEMS		LANEOUS	0.00	030.
intifreeze	-	61.83	_	61.
Carpet	-	_	_	
Carpet Padding	-	_	-	
Cooking Oil/Grease	6.18	2.02	-	8.
	0.90	-	-	0.
		-	-	
Iousehold Hazardous Materials	-		-1	
lousehold Hazardous Materials nkjet/Toner Cartridges	-	- 0.34		0
lousehold Hazardous Materials nkjet/Toner Cartridges tems Not Listed	- - -	- 0.34 -	-	0
lousehold Hazardous Materials nkjet/Toner Cartridges tems Not Listed Mattresses & Box Springs	-	- 0.34 - -	- - -	0
Household Hazardous Materials nkjet/Toner Cartridges tems Not Listed Mattresses & Box Springs Paint	- - - -	- 0.34 - - -	- - - -	0
Household Hazardous Materials Inkjet/Toner Cartridges Items Not Listed Mattresses & Box Springs Paint Rechargeable Batteries	- - - - -	- 0.34 - - - -	- - - -	0
lousehold Hazardous Materials nkjet/Toner Cartridges tems Not Listed fattresses & Box Springs teint techargeable Batteries extiles (recycled - not donated for reuse) Used Oil Filters	- - - - - - 2.55	- - - - 3.77	- - - - -	6
lousehold Hazardous Materials nkjet/Toner Cartridges tems Not Listed flattresses & Box Springs taint techargeable Batteries extiles (recycled - not donated for reuse) Used Oil Filters Vood Packaging (pallets, crates, barrels)	-	- - - - 3.77 19.38	-	6 19
lousehold Hazardous Materials nkjet/Toner Cartridges lems Not Listed flattresses & Box Springs laint lechargeable Batteries extiles (recycled - not donated for reuse) lised Oil Filters Vood Packaging (pallets, crates, barrels)	- 9.63	- - - 3.77 19.38 87.34	- - - - - - 0.00	6 19
Cluorescent Bulbs and CFLs Household Hazardous Materials Inkjet/Toner Cartridges Items Not Listed Mattresses & Box Springs Paint Rechargeable Batteries Fextiles (recycled - not donated for reuse) Used Oil Filters Vood Packaging (pallets, crates, barrels) FOTAL MISCELLANEOUS	- 9.63	- - - - 3.77 19.38	- - - - - 0.00	6 19. 96. 0 .

COLLETON COUNTY

		COMMERCIAL/	INDUSTRIAL (OFFICE/	
COMMODITY	RESIDENTIAL	INSTITUTIONAL	PACKAGING)	TOTAL
	G	LASS		
Containers & Packaging - Mixed	-	-	-	
Containers & Packaging - Brown	-	-	-	
Containers & Packaging - Clear	-	-	-	
Containers & Packaging - Green	-	-	-	
Class from Furniture, Appliances &				
Electronics	_	_	_	
TOTAL GLASS	0.00	0.00	0.00	0.00
		ETAL		
Aluminum Cans	9.19	0.70	-	9.89
Ferrous, Magnetic	-	-	-	F10 F
Mixed Scrap Metal (if not listed)	701.09	9.48	-	710.5
Non-Ferrous, Non-Magnetic	-	-	-	
Steel Cans	710.20	-	-	720 //
TOTAL METAL	710.28	10.18 APER	0.00	720.46
Cardboard	Ρ/	809.06		809.00
	_	809.06	-	809.00
Magazines	-	- 0.63	-	0.6
Mixed Paper (if not listed)	-	0.62	-	0.6
Newspaper & Inserts	-	-	-	0.7
Office Paper	-	0.73	-	0.7
Paperboard	-	- 810.41	0.00	010 /
TOTAL PAPER	0.00	ASTIC 810.41	0.00	810.4
HDPE #2	PL	0.22		0.2
LDPE #4	_	6.92	-	6.9
PET #1	-	6.92	-	6.9.
PP #5	-	-	-	
PS #6	-	-	-	
	-	-	-	
Vinyl #3 Commingled PET & HDPE	-	0.05	-	0.0
Mixed Plastic (if not listed)	_	2.03	_	
TOTAL PLASTIC	0.00	9.22	0.00	2.03 9.2 3
TOTAL PLASTIC		GANICS	0.00	5.22
Alternative Daily Cover (mulch, compost)		MSW Exemption	MSW Exemption	
Food (if recycled into compost)	_	93.28	MOW Exemplien	93.2
Yard Trimmings (for use as boiler fuel)		93.20		33.20
Yard Trimmings (if recycled into compost)	_	_	_	
Yard Trimmings (if recycled into mulch)	_	_	_	
TOTAL ORGANICS	0.00	93.28	0.00	93.2
TO THE OTTOMICS		ED ITEMS	5.55	33.2
Appliances			_	
Electronics	432.14	0.43	_	432.5'
Lead-Acid Batteries (automobiles, trucks,				
motorcycles)	1.80	56.76	-	58.50
Fires (automobiles, trucks, motorcycles)	765.24	39.23	-	804.4
Used Motor Oil (automobiles, trucks,			MCM Evenention	20.0
motorcycles)	26.23	MSW Exemption	MSW Exemption	26.23
TOTAL BANNED ITEMS			0.00	1,321.8
O IAL DAILILED II LING	1,225.41	96.42		
THE DATTIES IT ENG		96.42 LANEOUS		
			-	13.10
Antifreeze		LANEOUS	-	13.10
Antifreeze Carpet Carpet Padding		.LANEOUS 13.10 - -	-	
Antifreeze Carpet Carpet Padding		LANEOUS	- - -	
Antifreeze Carpet Carpet Padding Cooking Oil/Grease		.LANEOUS 13.10 - -	- - - -	3.1
Antifreeze Carpet Carpet Padding Cooking Oil/Grease Fluorescent Bulbs and CFLs		.LANEOUS 13.10 - - - 3.15	- - - -	3.1
Antifreeze Carpet Carpet Padding Cooking Oil/Grease Fluorescent Bulbs and CFLs Household Hazardous Materials nkjet/Toner Cartridges		.LANEOUS 13.10 3.15 0.03 - 0.03	- - - - -	3.1 0.0
Antifreeze Carpet Carpet Padding Cooking Oil/Grease Fluorescent Bulbs and CFLs Household Hazardous Materials Inkjet/Toner Cartridges		.LANEOUS 13.10 3.15 0.03	- - - - - -	3.1 0.0 0.0
Antifreeze Carpet Carpet Padding Cooking Oil/Grease Fluorescent Bulbs and CFLs Household Hazardous Materials Inkjet/Toner Cartridges		.LANEOUS 13.10 3.15 0.03 - 0.03	- - - - - - -	3.1 0.0 0.0
Antifreeze Carpet Carpet Padding Cooking Oil/Grease Fluorescent Bulbs and CFLs Household Hazardous Materials nkjet/Toner Cartridges tems Not Listed Mattresses & Box Springs		.LANEOUS 13.10 3.15 0.03 - 0.03	- - - - - - -	3.1 0.0 0.0
Antifreeze Carpet Carpet Padding Cooking Oil/Grease Fluorescent Bulbs and CFLs Household Hazardous Materials Inkjet/Toner Cartridges Items Not Listed Mattresses & Box Springs Paint		.LANEOUS 13.10 3.15 0.03 - 0.03	- - - - - - - -	3.1 0.0 0.0
Antifreeze Carpet Carpet Padding Cooking Oil/Grease Fluorescent Bulbs and CFLs Household Hazardous Materials nkjet/Toner Cartridges tems Not Listed Mattresses & Box Springs Paint Rechargeable Batteries		.LANEOUS 13.10 3.15 0.03 - 0.03	- - - - - - - -	3.1 0.0 0.0
Antifreeze Carpet Carpet Padding Cooking Oil/Grease Fluorescent Bulbs and CFLs Household Hazardous Materials Inkjet/Toner Cartridges tems Not Listed Mattresses & Box Springs Paint Rechargeable Batteries Textiles (recycled - not donated for reuse)		.LANEOUS 13.10 3.15 0.03 - 0.03	- - - - - - - - -	3.1 0.0 0.0 0.4
Antifreeze Carpet Carpet Padding Cooking Oil/Grease Fluorescent Bulbs and CFLs Household Hazardous Materials Inkjet/Toner Cartridges Items Not Listed Mattresses & Box Springs Paint Rechargeable Batteries Textiles (recycled - not donated for reuse) Used Oil Filters	MISCE	.LANEOUS 13.10 3.15 0.03 - 0.03 0.48	- - - - - - - - - -	3.1 0.0 0.0 0.4
Antifreeze Carpet Carpet Padding Cooking Oil/Grease Fluorescent Bulbs and CFLs Household Hazardous Materials Inkjet/Toner Cartridges Items Not Listed Mattresses & Box Springs Paint Rechargeable Batteries Textiles (recycled – not donated for reuse) Used Oil Filters Wood Packaging (pallets, crates, barrels) TOTAL MISCELLANEOUS	MISCEI 12.75	.LANEOUS 13.10 3.15 0.03 - 0.03 0.48 6.24 - 23.03	- - - - - - - - - - - - - - - - -	13.10 3.11 0.00 0.04 18.91 35.74
Antifreeze Carpet Carpet Padding Cooking Oil/Grease Fluorescent Bulbs and CFLs Household Hazardous Materials Inkjet/Toner Cartridges Items Not Listed Mattresses & Box Springs Paint Rechargeable Batteries Textiles (recycled – not donated for reuse) Used Oil Filters Wood Packaging (pallets, crates, barrels)	MISCEI 12.75	.LANEOUS 13.10 3.15 0.03 - 0.03 0.48 6.24 - 23.03	- - - - - - - - - - - 0.00	3.1 0.0 0.0 0.4
Antifreeze Carpet Carpet Padding Cooking Oil/Grease Fluorescent Bulbs and CFLs Household Hazardous Materials Inkjet/Toner Cartridges Items Not Listed Mattresses & Box Springs Paint Rechargeable Batteries Textiles (recycled – not donated for reuse) Used Oil Filters Wood Packaging (pallets, crates, barrels)	MISCEI 12.75	.LANEOUS 13.10 3.15 0.03 - 0.03 0.48 6.24	- - - - - - - - - - 0.00	3.1 0.0 0.0 0.4

DARLINGTON COUNTY

TABLE 9.22: Darlington County				
COMMODITY	RESIDENTIAL	COMMERCIAL/ INSTITUTIONAL	INDUSTRIAL (OFFICE/ PACKAGING)	TOTAL
	G	LASS		
Containers & Packaging - Mixed	-	-	_	
Containers & Packaging - Brown	-	_	-	
Containers & Packaging - Clear	_	_	_	
Containers & Packaging - Green	-	-	-	
Glass from Furniture, Appliances &				
Electronics	-	_	_	
TOTAL GLASS	0.00	0.00	0.00	0.0
		ETAL		
Aluminum Cans	4.58	2.31	0.79	7.6
Ferrous, Magnetic	-	-	58.40	58.4
Mixed Scrap Metal (if not listed)	689.63	2.34	1.00	692.9
Non-Ferrous, Non-Magnetic	-	-	_	
Steel Cans	-	-	0.08	0.0
TOTAL METAL	694.21	4.65 APER	60.27	759.
Cardboard	P	2,380.64	51.40	2,432.0
Magazines	_	2,380.04	31.40	2,432.0
Mixed Paper (if not listed)	_	2.45	_	2.4
Newspaper & Inserts	_	2.43	_	۷.۰
Office Paper	-	0.51	-	0
Paperboard	-	0.51	-	U.
TOTAL PAPER	0.00	2,383.60	51.40	2,435.0
VIGETALEN		ASTIC 2,585.60	31.40	2,433.0
HDPE #2	_	0.51	_	0.
DPE #4	_	19.05	_	19.0
PET #1	_	0.40	_	0.4
PP #5	_	-	_	
PS #6	_	_	_	
/inyl #3	_	_	_	
Commingled PET & HDPE	_	_	3.60	3.6
Mixed Plastic (if not listed)	_	8.48	_	8.4
TOTAL PLASTIC	0.00	28.44	3.60	32.0
	ORC	CANICS		
Alternative Daily Cover (mulch, compost)	-	MSW Exemption	MSW Exemption	
Food (if recycled into compost)	-	127.18	-	127
ard Trimmings (for use as boiler fuel)	_	0.07	_	0.
(ard Trimmings (if recycled into compost)	-	0.02	-	0.0
(ard Trimmings (if recycled into mulch)	-	0.05	_	0.0
TOTAL ORGANICS	0.00	127.32	0.00	127.
	BANN	ED ITEMS		
Appliances	-	0.03	-	0.
Electronics	153.70	-	1.00	154.
ead-Acid Batteries (automobiles, trucks,	7.43	89.87	1.30	98.
notorcycles)			1.50	
Fires (automobiles, trucks, motorcycles)	506.96	38.09	-	545.0
Used Motor Oil (automobiles, trucks,	43.61	MSW Exemption	MSW Exemption	43.
rotal Banned ITEMS	711.70	127.99	2.30	841.9
VIAL DAMILED HEMO		LANEOUS	2.30	041.
ntifreeze	1.62	48.92	14.00	64.
Carpet	-	5.52		01
Carpet Padding	_	-	_	
Cooking Oil/Grease	1.55	3.49	_	5.0
luorescent Bulbs and CFLs	-	1.23	0.40	1.
Household Hazardous Materials	_		_	
nkjet/Toner Cartridges	-	0.06	0.10	0
tems Not Listed	_	_	9.00	9.
Mattresses & Box Springs	_	_	_	
Paint	_	_	_	
Rechargeable Batteries	-	0.01	0.28	0.
extiles (recycled - not donated for reuse)	_	_		
Jsed Oil Filters	1.23	13.37	0.06	14
Vood Packaging (pallets, crates, barrels)	-	.5.57	32.00	32.
OTAL MISCELLANEOUS	4.40	67.08	55.84	127.
		D RECYCLABLES	20.31	
OTAL COMMINGLED RECYCLABLES	221.42	0.00	16.00	237.

DILLON COUNTY

TABLE 9.23: Dillon County MSW		COMMERCIAL/	INDUSTRIAL (OFFICE/	
COMMODITY	RESIDENTIAL	INSTITUTIONAL	PACKAGING)	TOTAL
	G	LASS		
Containers & Packaging - Mixed	-	-	-	
Containers & Packaging - Brown	-	-	-	
Containers & Packaging - Clear	-	-	-	
Containers & Packaging - Green	-	-	-	
Glass from Furniture, Appliances &	_	_	_	
Electronics TOTAL GLASS	0.00	0.00	0.00	0.00
IOTAL GLASS		IETAL	0.00	0.00
Aluminum Cans		0.02	_	0.02
Ferrous, Magnetic	-	-	_	-
Mixed Scrap Metal (if not listed)	261.27	-	_	261.27
Non-Ferrous, Non-Magnetic	-	-	_	
Steel Cans	-	=	=	
TOTAL METAL	261.27	0.02	0.00	261.29
	P	APER		
Cardboard	-	605.89	-	605.89
Magazines	-	_	-	
Mixed Paper (if not listed)	-	0.46	-	0.46
Newspaper & Inserts	-	-	-	0.10
Office Paper	-	0.18	-	0.18
Paperboard TOTAL PAPER	0.00	606.53	0.00	606.53
IVIAL PAPER		ASTIC	0.00	000.53
HDPE #2	_	0.18	_	0.18
LDPE #4	-	6.70	_	6.70
PET #1	-	_	-	-
PP #5	-	=	_	
PS #6	-	-	-	
Vinyl #3	-	-	-	-
Commingled PET & HDPE	-	-	-	-
Mixed Plastic (if not listed)	-	5.86	-	5.86
TOTAL PLASTIC	0.00	12.74	0.00	12.74
Alternative Daily Cover (mulch, compost)	OR	GANICS MSW Everantian	MSW Exemption	
Food (if recycled into compost)	-	MSW Exemption 80.66	MSW Exemption	80.66
Yard Trimmings (for use as boiler fuel)	_	0.07	_	0.07
Yard Trimmings (if recycled into compost)	_	0.02	_	0.02
Yard Trimmings (if recycled into mulch)	_	0.05	_	0.05
TOTAL ORGANICS	0.00	80.80	0.00	80.80
	BANN	ED ITEMS		
Appliances	-	0.03	-	0.03
Electronics	61.04	-	-	61.04
Lead-Acid Batteries (automobiles, trucks,	_	45.97	_	45.97
motorcycles)	700//			
Tires (automobiles, trucks, motorcycles) Used Motor Oil (automobiles, trucks,	300.44	21.34	-	321.78
motorcycles)	20.94	MSW Exemption	MSW Exemption	20.94
TOTAL BANNED ITEMS	382.42	67.34	0.00	449.76
		LLANEOUS		
:6		1.33	-	1.33
Antifreeze	-	1.55		
Antifreeze Carpet	- -	1.33	-	
Carpet Padding	- - -	- -	-	-
Carpet Carpet Padding Cooking Oil/Grease	- - -	1.55 - - 1.35	- - -	- - 1.35
Carpet Carpet Padding Cooking Oil/Grease Fluorescent Bulbs and CFLs	- - -	- -	- - -	1.35
Carpet Carpet Padding Cooking Oil/Grease Fluorescent Bulbs and CFLs Household Hazardous Materials	-	- - 1.35 - -	- - - -	
Carpet Carpet Padding Cooking Oil/Grease Fluorescent Bulbs and CFLs Household Hazardous Materials Inkjet/Toner Cartridges	- - - - -	- -	- - - - -	-
Carpet Carpet Padding Cooking Oil/Grease Fluorescent Bulbs and CFLs Household Hazardous Materials Inkjet/Toner Cartridges Items Not Listed	- - - - -	- - 1.35 - -	- - - - -	-
Carpet Carpet Padding Cooking Oil/Grease Fluorescent Bulbs and CFLs Household Hazardous Materials Inkjet/Toner Cartridges Items Not Listed Mattresses & Box Springs	- - - - - -	- - 1.35 - -	- - - - - -	-
Carpet Carpet Padding Cooking Oil/Grease Fluorescent Bulbs and CFLs Household Hazardous Materials Inkjet/Toner Cartridges Items Not Listed Mattresses & Box Springs Paint	- - - - - -	- - 1.35 - -	- - - - - - -	
Carpet Carpet Padding Cooking Oil/Grease Fluorescent Bulbs and CFLs Household Hazardous Materials Inkjet/Toner Cartridges Items Not Listed Mattresses & Box Springs Paint Rechargeable Batteries	- - - - - - -	- - 1.35 - -	- - - - - - -	
Carpet Carpet Padding Cooking Oil/Grease Fluorescent Bulbs and CFLs Household Hazardous Materials Inkjet/Toner Cartridges Items Not Listed Mattresses & Box Springs Paint Rechargeable Batteries Textiles (recycled - not donated for reuse)	- - - - - - - -	- 1.35 - 0.03 - - - -	- - - - - - - -	0.03 - - -
Carpet Carpet Padding Cooking Oil/Grease Fluorescent Bulbs and CFLs Household Hazardous Materials Inkjet/Toner Cartridges Items Not Listed Mattresses & Box Springs Paint Rechargeable Batteries Textiles (recycled – not donated for reuse) Used Oil Filters	- - - - - - - - -	- - 1.35 - -	- - - - - - - - -	- 0.03 - - - -
	- - - - - - - - - - - - - - - - - - -	- 1.35 - 0.03 - - - -	- - - - - - - - - 0.00	0.03 - - - - - - 5.45
Carpet Carpet Padding Cooking Oil/Grease Fluorescent Bulbs and CFLs Household Hazardous Materials Inkjet/Toner Cartridges Items Not Listed Mattresses & Box Springs Paint Rechargeable Batteries Textiles (recycled - not donated for reuse) Used Oil Filters Wood Packaging (pallets, crates, barrels)		- 1.35 - 0.03 - - - - - 5.45	- - - - - - - - - 0.00	1.35
Carpet Carpet Padding Cooking Oil/Grease Fluorescent Bulbs and CFLs Household Hazardous Materials Inkjet/Toner Cartridges Items Not Listed Mattresses & Box Springs Paint Rechargeable Batteries Textiles (recycled - not donated for reuse) Used Oil Filters Wood Packaging (pallets, crates, barrels)		- 1.35 - 0.03 - - - - 5.45 - 8.16	- - - - - - - - 0.00	 0.03 5.45

DORCHESTER COUNTY

сомморіту	RESIDENTIAL	COMMERCIAL/	INDUSTRIAL (OFFICE/	TOTAL
33111132111		INSTITUTIONAL ASS	PACKAGING)	
Containers & Packaging - Mixed	394.79	.A33 _	_	394.
Containers & Packaging - Brown	334.73	_	_	354
Containers & Packaging - Clear	_	_	_	
Containers & Packaging - Green	_	_	_	
Glass from Furniture, Appliances &				
Electronics	-	-	-	
TOTAL GLASS	394.79	0.00	0.00	394.
	ME	TAL		
luminum Cans	-	1.74	0.23	1.
errous, Magnetic	-	22.28 16.67	143.80 7.22	166. 23.
Mixed Scrap Metal (if not listed) Non-Ferrous, Non-Magnetic	_	10.07	1.22	25.0
Steel Cans	87.28	5.32	3	92.
TOTAL METAL	87.28	46.01	151.25	284.
		PER	101120	
Cardboard	890.70	2,680.63	1,028.76	4,600.0
Magazines	-	-	-	
Mixed Paper (if not listed)	325.96	7.81	819.59	1,153.
Newspaper & Inserts	-	-	-	
Office Paper	-	6.95	19.10	26.
Paperboard	1 010 00	2 605 70		r pro
TOTAL PAPER	1,216.66	2,695.39 ASTIC	1,867.45	5,779.
HDPE #2	PLA	1.09		1.0
DPE #4		40.65	-	40.
PET #1	_	0.05	_	0.
PP #5	_	-	_	<u> </u>
PS #6	_	-	_	
/inyl #3	-	-	-	
Commingled PET & HDPE	-	1.65	_	1.
Mixed Plastic (if not listed)	243.58	22.46	14.31	280.
TOTAL PLASTIC	243.58	65.90	14.31	323.
Alta-mattive Daily Cover (may laborate as man and	ORG	ANICS	MCW/Firementies	
Alternative Daily Cover (mulch, compost) Food (if recycled into compost)	-	MSW Exemption 302.90	MSW Exemption 13.00	315.
and Trimmings (for use as boiler fuel)	_	302.90	15.00	313.
/ard Trimmings (ior use as boiler ruer)		_		
/ard Trimmings (if recycled into mulch)	10,146.79	-	_	10,146.
TOTAL ORGANICS	10,146.79	302.90	13.00	10,462.0
	BANNE	DITEMS		
Appliances	1,243.92	15.71	_	1,259.
Electronics	142.65	0.59	1.30	144.
ead-Acid Batteries (automobiles, trucks,	_	54.61	0.67	55.
notorcycles)	105.00			264
Fires (automobiles, trucks, motorcycles) Jsed Motor Oil (automobiles, trucks,	195.60	67.24	1.31	264
notorcycles)	75.28	MSW Exemption	MSW Exemption	75.
TOTAL BANNED ITEMS	1,657.45	138.15	3.28	1,798.8
		LANEOUS		
Antifreeze	16.59	44.82	-	61
Carpet	-	-	-	
Carpet Padding	70.00	-	-	70.0
Cooking Oil/Grease	17.50	5.76	-	23.
Fluorescent Bulbs and CFLs	-	0.26	0.64	0.
Household Hazardous Materials	-	-	-	
nkjet/Toner Cartridges	-	- 0.00	1/7	2
tems Not Listed	-	0.82	1.43	2.
Mattresses & Box Springs Paint	-	-	-	
Rechargeable Batteries	_	0.30	0.02	0.
extiles (recycled - not donated for reuse)		0.30	0.02	0.
	6.25	2.48		8
			55.05	
Jsed Oil Filters		145.81	56.06	ZUL
Used Oil Filters Nood Packaging (pallets, crates, barrels)	110.34	145.81 200.25	58.15	201. 368 .
Used Oil Filters Wood Packaging (pallets, crates, barrels)	- 110.34			
Jsed Oil Filters Nood Packaging (pallets, crates, barrels) TOTAL MISCELLANEOUS TOTAL COMMINGLED RECYCLABLES TOTAL FOR ALL	- 110.34	200.25		

EDGEFIELD COUNTY

сомморіту	RESIDENTIAL	COMMERCIAL/	INDUSTRIAL (OFFICE/	TOTAL
COMMODITY		INSTITUTIONAL	PACKAGING)	IOIAL
	GI	LASS		
Containers & Packaging - Mixed	-	-	-	
Containers & Packaging - Brown	-	-	-	
Containers & Packaging - Clear	-	-	-	
Containers & Packaging - Green	-	-	-	
Glass from Furniture, Appliances &	_	_	_	
Electronics	0.00	2.22	0.00	0.00
TOTAL GLASS	0.00	0.00 ETAL	0.00	0.00
Aluminum Cans	4.59	0.16	_	4.75
Ferrous, Magnetic	425.87	22.28		448.15
Mixed Scrap Metal (if not listed)	423.07		_	440.15
Non-Ferrous, Non-Magnetic	_	_	_	_
Steel Cans		5.32		5.32
TOTAL METAL	430.46	27.76	0.00	458.22
		APER	5.55	
Cardboard	197.05	1,188.26	_	1,385.31
Magazines	_	_	_	
Mixed Paper (if not listed)	51.03	0.54	_	51.57
Newspaper & Inserts	79.90	_	_	79.90
Office Paper	_	584.53	_	584.53
Paperboard	_	_	_	
TOTAL PAPER	327.98	1,773.33	0.00	2,101.31
	PL	ASTIC		
HDPE #2	-	0.21	-	0.21
LDPE #4	_	7.89	-	7.89
PET #1	-	-	-	-
PP #5	_	-	-	
PS #6	-	-	-	
Vinyl #3	_	-	-	-
Commingled PET & HDPE	-	1.65	-	1.65
Mixed Plastic (if not listed)	_	0.85	-	0.85
TOTAL PLASTIC	0.00	10.60	0.00	10.60
	ORC	CANICS		
Alternative Daily Cover (mulch, compost)	-	MSW Exemption	MSW Exemption	-
Food (if recycled into compost)	-	51.49	-	51.49
Yard Trimmings (for use as boiler fuel)	-	-	-	
Yard Trimmings (if recycled into compost)	-	-	-	
Yard Trimmings (if recycled into mulch)	-		-	
TOTAL ORGANICS	0.00	51.49	0.00	51.49
Annling	BANN	ED ITEMS		
Appliances	- / 00	- 0.16	-	- 10
Electronics	4.00	0.16	-	4.16
Lead-Acid Batteries (automobiles, trucks,	0.50	39.24	-	39.74
motorcycles) Tires (automobiles, trucks, motorcycles)	109.66	54.34		164.00
Used Motor Oil (automobiles, trucks,			_	
motorcycles)	7.89	MSW Exemption	MSW Exemption	7.89
TOTAL BANNED ITEMS	122.05	93.74	0.00	215.79
			312.2	
		LANEOUS		
Antifreeze		LANEOUS -	_	-
		LANEOUS -	-	
Antifreeze Carpet		LANEOUS - -	- - -	
Antifreeze Carpet Carpet Padding			- - -	0.34
Antifreeze		- - -	- - - -	0.34
Antifreeze Carpet Carpet Padding Cooking Oil/Grease Fluorescent Bulbs and CFLs		- - -	- - - -	0.34
Antifreeze Carpet Carpet Padding Cooking Oil/Grease Fluorescent Bulbs and CFLs Household Hazardous Materials		- - -	- - - - -	0.34
Antifreeze Carpet Carpet Padding Cooking Oil/Grease Fluorescent Bulbs and CFLs Household Hazardous Materials Inkjet/Toner Cartridges		- - -	- - - - -	
Antifreeze Carpet Carpet Padding Cooking Oil/Grease Fluorescent Bulbs and CFLs Household Hazardous Materials nkjet/Toner Cartridges tems Not Listed		- - 0.34 - -	- - - - - -	
Antifreeze Carpet Carpet Padding Cooking Oil/Grease Fluorescent Bulbs and CFLs Household Hazardous Materials nkjet/Toner Cartridges tems Not Listed Mattresses & Box Springs		- - 0.34 - -	- - - - - - -	
Antifreeze Carpet Carpet Padding Cooking Oil/Grease Fluorescent Bulbs and CFLs Household Hazardous Materials nkjet/Toner Cartridges tems Not Listed Mattresses & Box Springs		- - 0.34 - - 0.34 -	- - - - - - -	0.34
Antifreeze Carpet Carpet Padding Cooking Oil/Grease Fluorescent Bulbs and CFLs Household Hazardous Materials nkjet/Toner Cartridges tems Not Listed Mattresses & Box Springs Paint Rechargeable Batteries		- - 0.34 - -	- - - - - - - -	0.34
Antifreeze Carpet Carpet Padding Cooking Oil/Crease Fluorescent Bulbs and CFLs Household Hazardous Materials nkjet/Toner Cartridges tems Not Listed Mattresses & Box Springs Paint Rechargeable Batteries Fextiles (recycled – not donated for reuse)	MISCEL	- 0.34 - 0.34 - 0.34 - 0.01	- - - - - - - -	0.34
Antifreeze Carpet Carpet Padding Cooking Oil/Crease Fluorescent Bulbs and CFLs Household Hazardous Materials Inkjet/Toner Cartridges Items Not Listed Mattresses & Box Springs Paint Rechargeable Batteries Textiles (recycled - not donated for reuse) Used Oil Filters		- 0.34 - - 0.34 - 0.01 - 1.89	- - - - - - - - -	0.34 0.034 0.00
Antifreeze Carpet Carpet Padding Cooking Oil/Grease Fluorescent Bulbs and CFLs Household Hazardous Materials Inkjet/Toner Cartridges Items Not Listed Mattresses & Box Springs Paint Rechargeable Batteries Textiles (recycled – not donated for reuse) Used Oil Filters Wood Packaging (pallets, crates, barrels)	MISCEL	- 0.34 - - 0.34 - 0.01 - 1.89	- - - - - - - - - - -	0.34 0.0 0.0 1.99 19.38
Antifreeze Carpet Carpet Padding Cooking Oil/Grease Fluorescent Bulbs and CFLs Household Hazardous Materials Inkjet/Toner Cartridges Items Not Listed Mattresses & Box Springs Paint Rechargeable Batteries Textiles (recycled – not donated for reuse) Used Oil Filters Wood Packaging (pallets, crates, barrels)	MISCEL	- 0.34 - 0.34 - 0.34 - 0.01 - 1.89 19.38 21.96	- - - - - - - - - - - - 0.00	0.34 0.0 0.0 1.99 19.38
Antifreeze Carpet Carpet Padding Cooking Oil/Crease Fluorescent Bulbs and CFLs Household Hazardous Materials Inkjet/Toner Cartridges Items Not Listed Mattresses & Box Springs Paint Rechargeable Batteries Textiles (recycled - not donated for reuse) Used Oil Filters	MISCEL	- 0.34 - - 0.34 - 0.01 - 1.89	- - - - - - - - - 0.00	0.3 ² 0.00 0.00

FAIRFIELD COUNTY

COMMODITY	RESIDENTIAL	COMMERCIAL/	INDUSTRIAL (OFFICE/	TOTAL
COMMODITY		INSTITUTIONAL	PACKAGING)	TOTAL
	GL	-ASS		
Containers & Packaging - Mixed	-	-	-	
ontainers & Packaging - Brown	-	-	-	
Containers & Packaging - Clear	-	-	-	
Containers & Packaging - Green	-	-	-	
Class from Furniture, Appliances &	54.61	_	_	54
Electronics				
OTAL GLASS	54.61	0.00	0.00	54.
	MI	ETAL		
lluminum Cans	-	-	-	
errous, Magnetic	-	-	-	
Mixed Scrap Metal (if not listed)	383.65	-	-	383.
Non-Ferrous, Non-Magnetic	-	-	-	
Steel Cans	-	-	-	
OTAL METAL	383.65	0.00	0.00	383.
		APER		710
Cardboard	260.86	51.37	-	312.
Magazines	-	-	-	
Aixed Paper (if not listed)	-	-	-	
Newspaper & Inserts	-	-	-	
Office Paper	-	-	-	
Paperboard	-	-	-	
TOTAL PAPER	260.86	51.37	0.00	312.
	PL/	ASTIC		
HDPE #2	-	-	-	
.DPE #4	-	-	-	
PET #1	-	-	-	
PP #5	-	-	-	
PS #6	-	-	-	
/inyl #3	-	-	-	
Commingled PET & HDPE	-	-	-	
Mixed Plastic (if not listed)	-	1.29	-	1.1
TOTAL PLASTIC	0.00	1.29	0.00	1.3
	ORG	ANICS		
Alternative Daily Cover (mulch, compost)	-	MSW Exemption	MSW Exemption	
Food (if recycled into compost)	-	-	-	
/ard Trimmings (for use as boiler fuel)	-	0.07	-	0.0
/ard Trimmings (if recycled into compost)	-	0.02	-	0.0
/ard Trimmings (if recycled into mulch)	-	0.05	-	0.0
TOTAL ORGANICS	0.00	0.14	0.00	0.
	BANN	ED ITEMS		
Appliances	-	0.03	-	0.
Electronics	85.84	-	-	85.8
ead-Acid Batteries (automobiles, trucks,	0.50	0.01		0.
motorcycles)		3.01		
Tires (automobiles, trucks, motorcycles)	294.62	-	-	294.
Jsed Motor Oil (automobiles, trucks,	49.76	MSW Exemption	MSW Exemption	49.'
notorcycles)				
OTAL BANNED ITEMS	430.72	0.04 LANEOUS	0.00	430.
ntifreeze	MISCEL	LANEOUS	_	
Carpet	-	-	_	
Carpet Padding	_	-	_	
	6.30	_	_	C
Cooking Oil/Grease	6.30	-	-	6.
luorescent Bulbs and CFLs	-	-	-	
Household Hazardous Materials	_	-	-	
nkjet/Toner Cartridges	-	-	-	
tems Not Listed	-	-	-	
Mattresses & Box Springs	-	-	-	
Paint	-	-	-	
Rechargeable Batteries	-	-	-	
Textiles (recycled - not donated for reuse)	-	-	-	
Jsed Oil Filters	1.64	-	-	1.
Vood Packaging (pallets, crates, barrels)	-	-	-	
OTAL MISCELLANEOUS	7.94	0.00	0.00	7.9
		RECYCLABLES		
OTAL COMMINGLED RECYCLABLES	22.70	0.00	0.00	22.
OTAL FOR ALL	1,160.48	52.84	0.00	1,213.

FLORENCE COUNTY

COMMODITY	RESIDENTIAL	COMMERCIAL/	INDUSTRIAL (OFFICE/	TOTAL
COMMODITY		INSTITUTIONAL	PACKAGING)	TOTAL
Containers & Packaging - Mixed	GL/s	ASS		
Containers & Packaging - Mixed Containers & Packaging - Brown	_	-	_	•
Containers & Packaging - Blown Containers & Packaging - Clear	_	_	_	
Containers & Packaging - Green	_	_	_	
Glass from Furniture, Appliances &				
Electronics	-	-	-	-
TOTAL GLASS	0.00	0.00	0.00	0.00
	ME			
Aluminum Cans	-	0.87	11.79	12.66
Ferrous, Magnetic	22.73	86.15 41.13	15,606.72	15,692.87 63.86
Mixed Scrap Metal (if not listed) Non-Ferrous, Non-Magnetic	22.73	41.13	_	03.00
Steel Cans		6.92		6.92
TOTAL METAL	22.73	135.07	15,618.51	15,776.31
	PAF		15,016.61	10,770.0
Cardboard	_	4,442.76	-	4,442.76
Magazines	_	0.23	-	0.23
Mixed Paper (if not listed)	-	28.03	-	28.03
Newspaper & Inserts	-	-	-	
Office Paper	_	171.29	-	171.29
Paperboard	-		-	
TOTAL PAPER	0.00 PLA:	4,642.31	0.00	4,642.31
HDPE #2	PLA	1.37		1.37
LDPE #4		41.78	_	41.78
PET #1	_	41.70	_	41.70
PP #5	_	_	_	
PS #6	_	-	-	-
Vinyl #3	_	-	-	-
Commingled PET & HDPE	_	1.70	-	1.70
Mixed Plastic (if not listed)	-	34.14	-	34.14
TOTAL PLASTIC	0.00	78.99	0.00	78.99
Alternative Daily Cover (mulch, compost)	ORGA	MSW Exemption	MSW Exemption	_
Food (if recycled into compost)	_	MOW Exemption	MOW Exemption	
	_	386 38	_	386 38
	-	386.38	-	386.38
Yard Trimmings (for use as boiler fuel) Yard Trimmings (if recycled into compost)	-	386.38 - -	- - -	386.38 - -
Yard Trimmings (for use as boiler fuel) Yard Trimmings (if recycled into compost)	- - - 5,850.00	386.38 - - - 1.50	- - -	386.38 - - - 5,851.50
Yard Trimmings (for use as boiler fuel)	5,850.00 5,850.00	- -	- - - 0.00	-
Yard Trimmings (for use as boiler fuel) Yard Trimmings (if recycled into compost) Yard Trimmings (if recycled into mulch) TOTAL ORGANICS	5,850.00 BANNE	- 1.50 387.88 DITEMS	- - - 0.00	5,851.50 6,237.88
Yard Trimmings (for use as boiler fuel) Yard Trimmings (if recycled into compost) Yard Trimmings (if recycled into mulch) TOTAL ORGANICS Appliances	5,850.00 BANNE 1,818.00	1.50 387.88 D ITEMS	- - 0.00	5,851.50 6,237.88 1,833.90
Yard Trimmings (for use as boiler fuel) Yard Trimmings (if recycled into compost) Yard Trimmings (if recycled into mulch) TOTAL ORGANICS Appliances Electronics	5,850.00 BANNE	- 1.50 387.88 DITEMS	- - 0.00 - -	5,851.50 6,237.88 1,833.90
Yard Trimmings (for use as boiler fuel) Yard Trimmings (if recycled into compost) Yard Trimmings (if recycled into mulch) TOTAL ORGANICS Appliances Electronics Lead-Acid Batteries (automobiles, trucks,	5,850.00 BANNE 1,818.00	1.50 387.88 D ITEMS	- - 0.00 - - 10.77	5,851.50 6,237.88 1,833.90 369.20
Yard Trimmings (for use as boiler fuel) Yard Trimmings (if recycled into compost) Yard Trimmings (if recycled into mulch) TOTAL ORGANICS Appliances Electronics Lead-Acid Batteries (automobiles, trucks, motorcycles)	5,850.00 BANNEI 1,818.00 365.86	1.50 387.88 D ITEMS 15.90 3.34 234.97	-	5,851.50 6,237.88 1,833.90 369.20 245.74
Yard Trimmings (for use as boiler fuel) Yard Trimmings (if recycled into compost) Yard Trimmings (if recycled into mulch) TOTAL ORGANICS Appliances Electronics Lead-Acid Batteries (automobiles, trucks, motorcycles) Tires (automobiles, trucks, motorcycles)	5,850.00 BANNEI 1,818.00 365.86 - 969.56	1.50 387.88 D ITEMS 15.90 3.34 234.97 148.97	- - 10.77 -	5,851.50 6,237.88 1,833.90 369.20 245.74 1,118.53
Yard Trimmings (for use as boiler fuel) Yard Trimmings (if recycled into compost) Yard Trimmings (if recycled into mulch) TOTAL ORGANICS Appliances Electronics Lead-Acid Batteries (automobiles, trucks, motorcycles)	5,850.00 BANNEI 1,818.00 365.86	1.50 387.88 D ITEMS 15.90 3.34 234.97	-	- - 5,851.50
Yard Trimmings (for use as boiler fuel) Yard Trimmings (if recycled into compost) Yard Trimmings (if recycled into mulch) TOTAL ORGANICS Appliances Electronics Lead-Acid Batteries (automobiles, trucks, motorcycles) Tires (automobiles, trucks, motorcycles) Used Motor Oil (automobiles, trucks,	5,850.00 BANNEI 1,818.00 365.86 - 969.56 71.94 3,225.36	1.50 387.88 DITEMS 15.90 3.34 234.97 148.97 MSW Exemption 403.18	- - 10.77 -	5,851.50 6,237.88 1,833.90 369.20 245.74 1,118.53
Yard Trimmings (for use as boiler fuel) Yard Trimmings (if recycled into compost) Yard Trimmings (if recycled into mulch) TOTAL ORGANICS Appliances Electronics Lead-Acid Batteries (automobiles, trucks, motorcycles) Tires (automobiles, trucks, motorcycles) Used Motor Oil (automobiles, trucks, motorcycles) TOTAL BANNED ITEMS	5,850.00 BANNEI 1,818.00 365.86 - 969.56 71.94 3,225.36	1.50 387.88 DITEMS 15.90 3.34 234.97 148.97 MSW Exemption 403.18 ANEOUS	- 10.77 - MSW Exemption	5,851.50 6,237.88 1,833.90 369.20 245.74 1,118.53 71.94 3,639. 31
Yard Trimmings (for use as boiler fuel) Yard Trimmings (if recycled into compost) Yard Trimmings (if recycled into mulch) TOTAL ORGANICS Appliances Electronics Lead-Acid Batteries (automobiles, trucks, motorcycles) Tires (automobiles, trucks, motorcycles) Used Motor Oil (automobiles, trucks, motorcycles) TOTAL BANNED ITEMS Antifreeze	5,850.00 BANNEI 1,818.00 365.86 - 969.56 71.94 3,225.36	1.50 387.88 DITEMS 15.90 3.34 234.97 148.97 MSW Exemption 403.18 ANEOUS	- 10.77 - MSW Exemption	5,851.50 6,237.88 1,833.90 369.20 245.74 1,118.53 71.94 3,639.3 1
Yard Trimmings (for use as boiler fuel) Yard Trimmings (if recycled into compost) Yard Trimmings (if recycled into mulch) TOTAL ORGANICS Appliances Electronics Lead-Acid Batteries (automobiles, trucks, motorcycles) Tires (automobiles, trucks, motorcycles) Used Motor Oil (automobiles, trucks, motorcycles) TOTAL BANNED ITEMS Antifreeze Carpet	5,850.00 BANNEI 1,818.00 365.86 - 969.56 71.94 3,225.36	1.50 387.88 DITEMS 15.90 3.34 234.97 148.97 MSW Exemption 403.18 ANEOUS	- 10.77 - MSW Exemption	5,851.50 6,237.88 1,833.90 369.20 245.74 1,118.53 71.94 3,639.3 1
Yard Trimmings (for use as boiler fuel) Yard Trimmings (if recycled into compost) Yard Trimmings (if recycled into mulch) TOTAL ORGANICS Appliances Electronics Lead-Acid Batteries (automobiles, trucks, motorcycles) Tires (automobiles, trucks, motorcycles) Used Motor Oil (automobiles, trucks, motorcycles) TOTAL BANNED ITEMS Antifreeze Carpet Carpet Padding	5,850.00 BANNEI 1,818.00 365.86 - 969.56 71.94 3,225.36	1.50 387.88 D ITEMS 15.90 3.34 234.97 148.97 MSW Exemption 403.18 ANEOUS 294.13 0.02	- 10.77 - MSW Exemption	5,851.50 6,237.88 1,833.90 369.20 245.7 ⁴ 1,118.53 71.9 ⁴ 3,639.31
Yard Trimmings (for use as boiler fuel) Yard Trimmings (if recycled into compost) Yard Trimmings (if recycled into mulch) TOTAL ORGANICS Appliances Electronics Lead-Acid Batteries (automobiles, trucks, motorcycles) Tires (automobiles, trucks, motorcycles) Used Motor Oil (automobiles, trucks, motorcycles) TOTAL BANNED ITEMS Antifreeze Carpet Carpet Padding Cooking Oil/Grease	5,850.00 BANNEI 1,818.00 365.86 - 969.56 71.94 3,225.36	- 1.50 387.88 D ITEMS 15.90 3.34 234.97 148.97 MSW Exemption 403.18 ANEOUS 294.13 0.02 - 26.86	- 10.77 - MSW Exemption	5,851.50 6,237.88 1,833.90 369.20 245.74 1,118.53 71.94 3,639.31 0.02
Yard Trimmings (for use as boiler fuel) Yard Trimmings (if recycled into compost) Yard Trimmings (if recycled into mulch) TOTAL ORGANICS Appliances Electronics Lead-Acid Batteries (automobiles, trucks, motorcycles) Tires (automobiles, trucks, motorcycles) Used Motor Oil (automobiles, trucks, motorcycles) TOTAL BANNED ITEMS Antifreeze Carpet Carpet Padding Cooking Oil/Grease Fluorescent Bulbs and CFLs	5,850.00 BANNEI 1,818.00 365.86 - 969.56 71.94 3,225.36	1.50 387.88 D ITEMS 15.90 3.34 234.97 148.97 MSW Exemption 403.18 ANEOUS 294.13 0.02	- 10.77 - MSW Exemption	5,851.50 6,237.88 1,833.90 369.20 245.74 1,118.53 71.94 3,639.31 0.02
Yard Trimmings (for use as boiler fuel) Yard Trimmings (if recycled into compost) Yard Trimmings (if recycled into mulch) TOTAL ORGANICS Appliances Electronics Lead-Acid Batteries (automobiles, trucks, motorcycles) Tires (automobiles, trucks, motorcycles) Used Motor Oil (automobiles, trucks, motorcycles) TOTAL BANNED ITEMS Antifreeze Carpet Carpet Padding Cooking Oil/Grease Fluorescent Bulbs and CFLs Household Hazardous Materials	5,850.00 BANNEI 1,818.00 365.86 - 969.56 71.94 3,225.36 MISCELL	1.50 387.88 DITEMS 15.90 3.34 234.97 148.97 MSW Exemption 403.18 ANEOUS 294.13 0.02 - 26.86 0.47	- 10.77 - MSW Exemption	5,851.50 6,237.88 1,833.90 369.20 245.74 1,118.53 71.94 3,639.31 294.13 0.02 26.86 0.47
Yard Trimmings (for use as boiler fuel) Yard Trimmings (if recycled into compost) Yard Trimmings (if recycled into mulch) TOTAL ORGANICS Appliances Electronics Lead-Acid Batteries (automobiles, trucks, motorcycles) Tires (automobiles, trucks, motorcycles) Used Motor Oil (automobiles, trucks, motorcycles) TOTAL BANNED ITEMS Antifreeze Carpet Carpet Padding Cooking Oil/Grease Fluorescent Bulbs and CFLs Household Hazardous Materials Inkjet/Toner Cartridges	5,850.00 BANNEI 1,818.00 365.86 - 969.56 71.94 3,225.36	- 1.50 387.88 D ITEMS 15.90 3.34 234.97 148.97 MSW Exemption 403.18 ANEOUS 294.13 0.02 - 26.86	- 10.77 - MSW Exemption	5,851.50 6,237.88 1,833.90 369.20 245.74 1,118.53 71.94 3,639.31 294.13 0.02 26.86 0.47
Yard Trimmings (for use as boiler fuel) Yard Trimmings (if recycled into compost) Yard Trimmings (if recycled into mulch) TOTAL ORGANICS Appliances Electronics Lead-Acid Batteries (automobiles, trucks, motorcycles) Tires (automobiles, trucks, motorcycles) Used Motor Oil (automobiles, trucks, motorcycles) TOTAL BANNED ITEMS Antifreeze Carpet Carpet Padding Cooking Oil/Grease Fluorescent Bulbs and CFLs Household Hazardous Materials Inkjet/Toner Cartridges Items Not Listed	5,850.00 BANNEI 1,818.00 365.86 - 969.56 71.94 3,225.36 MISCELL	1.50 387.88 DITEMS 15.90 3.34 234.97 148.97 MSW Exemption 403.18 ANEOUS 294.13 0.02 - 26.86 0.47 - 0.20	- 10.77 - MSW Exemption	5,851.50 6,237.88 1,833.90 369.20 245.74 1,118.53 71.94 3,639.31 294.13 0.02
Yard Trimmings (for use as boiler fuel) Yard Trimmings (if recycled into compost) Yard Trimmings (if recycled into mulch) TOTAL ORGANICS Appliances Electronics Lead-Acid Batteries (automobiles, trucks, motorcycles) Tires (automobiles, trucks, motorcycles) Used Motor Oil (automobiles, trucks, motorcycles) TOTAL BANNED ITEMS Antifreeze Carpet Carpet Padding Cooking Oil/Grease Fluorescent Bulbs and CFLs Household Hazardous Materials Inkjet/Toner Cartridges Items Not Listed Mattresses & Box Springs Paint	5,850.00 BANNEI 1,818.00 365.86 - 969.56 71.94 3,225.36 MISCELL	1.50 387.88 DITEMS 15.90 3.34 234.97 148.97 MSW Exemption 403.18 ANEOUS 294.13 0.02 - 26.86 0.47 - 0.20	- 10.77 - MSW Exemption	5,851.50 6,237.88 1,833.90 369.20 245.74 1,118.53 71.94 3,639.31 294.13 0.02 26.86 0.47
Yard Trimmings (for use as boiler fuel) Yard Trimmings (if recycled into compost) Yard Trimmings (if recycled into mulch) TOTAL ORGANICS Appliances Electronics Lead-Acid Batteries (automobiles, trucks, motorcycles) Tires (automobiles, trucks, motorcycles) Used Motor Oil (automobiles, trucks, motorcycles) TOTAL BANNED ITEMS Antifreeze Carpet Carpet Padding Cooking Oil/Grease Fluorescent Bulbs and CFLs Household Hazardous Materials Inkjet/Toner Cartridges Items Not Listed Mattresses & Box Springs Paint Rechargeable Batteries	5,850.00 BANNEI 1,818.00 365.86 - 969.56 71.94 3,225.36 MISCELL	1.50 387.88 DITEMS 15.90 3.34 234.97 148.97 MSW Exemption 403.18 ANEOUS 294.13 0.02 - 26.86 0.47 - 0.20	- 10.77 - MSW Exemption	5,851.50 6,237.88 1,833.90 369.20 245.74 1,118.53 71.94 3,639.31 0.02 26.86 0.47
Yard Trimmings (for use as boiler fuel) Yard Trimmings (if recycled into compost) Yard Trimmings (if recycled into mulch) TOTAL ORGANICS Appliances Electronics Lead-Acid Batteries (automobiles, trucks, motorcycles) Tires (automobiles, trucks, motorcycles) Used Motor Oil (automobiles, trucks, motorcycles) TOTAL BANNED ITEMS Antifreeze Carpet Carpet Padding Cooking Oil/Grease Fluorescent Bulbs and CFLs Household Hazardous Materials Inkjet/Toner Cartridges Items Not Listed Mattresses & Box Springs Paint Rechargeable Batteries Textiles (recycled – not donated for reuse)	5,850.00 BANNEI 1,818.00 365.86 - 969.56 71.94 3,225.36 MISCELL 0.85	- 1.50 387.88 DITEMS 15.90 3.34 234.97 148.97 MSW Exemption 403.18 ANEOUS 294.13 0.02 - 26.86 0.47 - 0.20 0.95 0.73	- 10.77 - MSW Exemption	5,851.50 6,237.88 1,833.90 369.20 245.74 1,118.53 71.94 3,639.31 294.13 0.02 26.86 0.47
Yard Trimmings (for use as boiler fuel) Yard Trimmings (if recycled into compost) Yard Trimmings (if recycled into mulch) TOTAL ORGANICS Appliances Electronics Lead-Acid Batteries (automobiles, trucks, motorcycles) Tires (automobiles, trucks, motorcycles) Used Motor Oil (automobiles, trucks, motorcycles) TOTAL BANNED ITEMS Antifreeze Carpet Carpet Padding Cooking Oil/Grease Fluorescent Bulbs and CFLs Household Hazardous Materials Inkjet/Toner Cartridges Items Not Listed Mattresses & Box Springs Paint Rechargeable Batteries Textiles (recycled - not donated for reuse) Used Oil Filters	5,850.00 BANNEI 1,818.00 365.86 - 969.56 71.94 3,225.36 MISCELL		- 10.77 - MSW Exemption	5,851.50 6,237.88 1,833.90 369.20 245.74 1,118.53 71.94 3,639.31 294.13 0.02 26.86 0.47 1.05 0.95
Yard Trimmings (for use as boiler fuel) Yard Trimmings (if recycled into compost) Yard Trimmings (if recycled into mulch) TOTAL ORGANICS Appliances Electronics Lead-Acid Batteries (automobiles, trucks, motorcycles) Tires (automobiles, trucks, motorcycles) Used Motor Oil (automobiles, trucks, motorcycles) TOTAL BANNED ITEMS Antifreeze Carpet Carpet Padding Cooking Oil/Grease Fluorescent Bulbs and CFLs Household Hazardous Materials Inkjet/Toner Cartridges Items Not Listed Mattresses & Box Springs Paint Rechargeable Batteries Textiles (recycled – not donated for reuse) Used Oil Filters Wood Packaging (pallets, crates, barrels)	5,850.00 BANNE 1,818.00 365.86 - 969.56 71.94 3,225.36 MISCELL 0.85 2.44	1.50 387.88 DITEMS 15.90 3.34 234.97 148.97 MSW Exemption 403.18 ANEOUS 294.13 0.02 26.86 0.47 0.20 0.95 0.73 30.26 1,060.69	- 10.77 - MSW Exemption 10.77 - - - - - - - - - - -	5,851.50 6,237.88 1,833.90 369.20 245.74 1,118.53 71.94 3,639.31 0.02
Yard Trimmings (for use as boiler fuel) Yard Trimmings (if recycled into compost) Yard Trimmings (if recycled into mulch) TOTAL ORGANICS Appliances Electronics Lead-Acid Batteries (automobiles, trucks, motorcycles) Tires (automobiles, trucks, motorcycles) Used Motor Oil (automobiles, trucks, motorcycles) TOTAL BANNED ITEMS Antifreeze Carpet Carpet Padding Cooking Oil/Grease Fluorescent Bulbs and CFLs Household Hazardous Materials Inkjet/Toner Cartridges Items Not Listed Mattresses & Box Springs Paint Rechargeable Batteries Textiles (recycled – not donated for reuse) Used Oil Filters	5,850.00 BANNEI 1,818.00 365.86 - 969.56 71.94 3,225.36 MISCELL		- 10.77 - MSW Exemption	5,851.50 6,237.88 1,833.90 369.20 245.74 1,118.53
Yard Trimmings (for use as boiler fuel) Yard Trimmings (if recycled into compost) Yard Trimmings (if recycled into mulch) TOTAL ORGANICS Appliances Electronics Lead-Acid Batteries (automobiles, trucks, motorcycles) Tires (automobiles, trucks, motorcycles) Used Motor Oil (automobiles, trucks, motorcycles) TOTAL BANNED ITEMS Antifreeze Carpet Carpet Padding Cooking Oil/Grease Fluorescent Bulbs and CFLs Household Hazardous Materials Inkjet/Toner Cartridges Items Not Listed Mattresses & Box Springs Paint Rechargeable Batteries Textiles (recycled - not donated for reuse) Used Oil Filters Wood Packaging (pallets, crates, barrels)	5,850.00 BANNEI 1,818.00 365.86 - 969.56 71.94 3,225.36 MISCELL	1.50 387.88 DITEMS 15.90 3.34 234.97 148.97 MSW Exemption 403.18 ANEOUS 294.13 0.02 26.86 0.47 0.20 0.95 0.73 30.26 1,060.69	- 10.77 - MSW Exemption 10.77 - - - - - - - - - - -	5,851.50 6,237.88 1,833.90 369.20 245.74 1,118.53 71.94 3,639.31 0.02

GEORGETOWN COUNTY

COMMODITY	DECIDENTIAL	COMMERCIAL/	INDUSTRIAL (OFFICE/	TOTAL
COMMODITY	RESIDENTIAL	INSTITUTIONAL	PACKAGING)	TOTAL
Santainana () Dankaninan Missal		ASS		700.0
Containers & Packaging - Mixed	380.94	-	-	380.9
Containers & Packaging - Brown	-	-	-	
Containers & Packaging - Clear	-	-	-	
Containers & Packaging - Green	-	-	-	
Glass from Furniture, Appliances &	_	_	_	
Electronics TOTAL GLASS	790.04	0.00	0.00	700.0
IOIAL GLASS	380.94	0.00	0.00	380.94
Aluminum Cans	19.15	0.04	_	19.19
Ferrous, Magnetic	15.15	0.04		15.1
Mixed Scrap Metal (if not listed)	1.594.11	20.07	586.32	2.200.5
Non-Ferrous, Non-Magnetic	1,354.11	20.07	500.52	2,200.50
Steel Cans			7.00	7.00
TOTAL METAL	1,613.26	20.11	593.32	2,226.69
O IAL METAL		PER	555.52	_,
Cardboard	1,164,01	1,673.80	71.20	2,909.0
Magazines	-	-	-	_,= = 0.0
Mixed Paper (if not listed)	33.88	9.74	-	43.6
Newspaper & Inserts	100.42	-	_	100.4
Office Paper	-	1.79	-	1.7
Paperboard	_	-	_	
TOTAL PAPER	1,298.31	1,685.33	71.20	3,054.84
	PLA	ASTIC		
HDPE #2	34.49	0.29	111.00	145.7
LDPE #4	_	10.75	-	10.7
PET #1	13.37	-	-	13.3
PP #5	_	-	-	
PS #6	-	-	-	
Vinyl #3	-	-	-	
Commingled PET & HDPE	_	-	-	
Mixed Plastic (if not listed)	29.51	35.15	_	64.6
TOTAL PLASTIC	77.37	46.19	111.00	234.50
		ANICS		
Alternative Daily Cover (mulch, compost)	8,351.65	MSW Exemption	MSW Exemption	8,351.6
Food (if recycled into compost)	-	83.47	-	83.4
(ard Trimmings (for use as boiler fuel)	-	0.07	-	0.0
Yard Trimmings (if recycled into compost)	-	0.42	-	0.4
Yard Trimmings (if recycled into mulch)	-	0.07	-	0.0
TOTAL ORGANICS	8,351.65	84.03	0.00	8,435.6
	BANNE	DITEMS		
Appliances		0.38		0.3
Electronics	116.03	29.64	1.50	147.1
Lead-Acid Batteries (automobiles, trucks,	-	95.68	0.20	95.8
motorcycles)	F18.40		0.10	F10 F
Fires (automobiles, trucks, motorcycles)	518.40	-	0.10	518.5
Used Motor Oil (automobiles, trucks,	113.79	MSW Exemption	MSW Exemption	113.7
TOTAL BANNED ITEMS	748.22	125.70	1.80	875.7
TO TAL BANNED ITEMS		LANEOUS	1.50	075.7
Antifreeze	MISCEL	71.19	_	71.1
Carpet	_	1.00	_	1.0
Carpet Padding	_	0.15	_	0.1
Cooking Oil/Grease	13.14	3.83	_	16.9
Fluorescent Bulbs and CFLs	13.14	0.75	0.37	1.1
Household Hazardous Materials	5.66	0.73	0.57	5.6
nkjet/Toner Cartridges	5.00	0.23		0.2
tems Not Listed	_	0.23	0.05	0.0
Mattresses & Box Springs			0.03	0.0
		_	_	5.2
	5 7/.		-	0.0
Paint	5.24	0.04		0.0
Paint Rechargeable Batteries	-	0.04		477
Paint Rechargeable Batteries Textiles (recycled – not donated for reuse)	5.24 - 47.74	-	-	47.7- 12 7
Paint Rechargeable Batteries Textiles (recycled – not donated for reuse) Used Oil Filters	-	- 12.71	- - 302 / 0	12.7
Paint Rechargeable Batteries Textiles (recycled – not donated for reuse) Used Oil Filters Wood Packaging (pallets, crates, barrels)	- 47.74 - -	- 12.71 0.75	- - 302.40 302.82	12.7 303.1
Paint Rechargeable Batteries Textiles (recycled – not donated for reuse) Used Oil Filters Wood Packaging (pallets, crates, barrels)	- 47.74 - - 71.78	- 12.71 0.75 90.65	302.40 302.82	12.7 303.1
Paint Rechargeable Batteries Textiles (recycled – not donated for reuse) Used Oil Filters	- 47.74 - - 71.78	- 12.71 0.75		47.7 12.7 303.1 465.2 304.3

GREENVILLE COUNTY

TABLE 9.29: Greenville County I		COMMERCIAL/	INDUSTRIAL (OFFICE/	
COMMODITY	RESIDENTIAL	INSTITUTIONAL	PACKAGING)	TOTAL
	G	LASS		
Containers & Packaging - Mixed	-	-	-	
Containers & Packaging - Brown	-	-	-	
Containers & Packaging - Clear	-	-	-	
Containers & Packaging - Green	-	-	-	
Glass from Furniture, Appliances & Electronics	-	-	-	
TOTAL GLASS	0.00	0.00	0.00	0.0
		ETAL		
Aluminum Cans	-	21.73	0.25	21.9
Ferrous, Magnetic	-	4,831.65	2.50	4,834.1
Mixed Scrap Metal (if not listed)	19.00	67.98	31,512.06	31,599.0
Non-Ferrous, Non-Magnetic	-	851.00	0.50	851.5
Steel Cans	-			
TOTAL METAL	19.00	5,772.36 APER	31,515.31	37,306.6
Cardboard	601.55	11,132.35	1.019.96	12,753.8
Cardboard Magazines	001.55	0.02	1,019.96	12,753.8
Mixed Paper (if not listed)	_	136.76	11.00	147.7
Newspaper & Inserts	_	-	-	177.7
Office Paper	_	37.59	48.37	85.9
Paperboard	-	0.65	-	0.6
TOTAL PAPER	601.55	11,307.37	1,079.33	12,988.2
	PL	ASTIC		
HDPE #2	-	3.74	-	3.74
LDPE #4	-	138.94	-	138.9
PET #1	-	0.09	2,912.00	2,912.0
PP #5	-	-	-	
PS #6	-	-	-	
Vinyl #3 Commingled PET & HDPE	-	-	-	
Mixed Plastic (if not listed)	-	- 126.47	91.00	217.4'
TOTAL PLASTIC	0.00	269.24	3,003.00	3,272.24
		GANICS	3,000.00	5,272.12
Alternative Daily Cover (mulch, compost)	-	MSW Exemption	MSW Exemption	
Food (if recycled into compost)	1,508.35	1,259.81	-	2,768.1
Yard Trimmings (for use as boiler fuel)	-	0.07	-	0.0
Yard Trimmings (if recycled into compost)	2,012.26	0.02	-	2,012.2
Yard Trimmings (if recycled into mulch)	18,777.24	0.05	-	18,777.2
TOTAL ORGANICS	22,297.85	1,259.95	0.00	23,557.80
Ampliances	1,821.00	ED ITEMS 557.61		2,378.6
Appliances Electronics	632.69	54.49	11.76	2,378.6 698.9
Lead-Acid Batteries (automobiles, trucks,				
motorcycles)	1.04	827.81	0.70	829.5
Tires (automobiles, trucks, motorcycles)	5,072.26	524.17	-	5,596.4
Used Motor Oil (automobiles, trucks,	202.87	MSW Exemption	MSW Exemption	202.8
motorcycles)			·	
TOTAL BANNED ITEMS	7,729.86	1,964.08	12.46	9,706.40
Antifusors		LLANEOUS		
Antifreeze	2.82	1.78	-	4.60
Carpet Padding	-	0.02	-	0.03
Cooking Oil/Grease	5.42	- 12.67	9.60	27.6
2229 011/01/0400	11.00	5.54	2.42	18.9
Fluorescent Bulbs and CFLs		5.54	2.72	10.5
	-	-		
Household Hazardous Materials	0.50	0.41	0.35	1.2
Household Hazardous Materials Inkjet/Toner Cartridges	-	- 0.41 1,103.47	0.35 467.42	
Household Hazardous Materials Inkjet/Toner Cartridges Items Not Listed	-			
Household Hazardous Materials Inkjet/Toner Cartridges Items Not Listed Mattresses & Box Springs Paint	-	1,103.47 - 0.92		1,570.8
Household Hazardous Materials Inkjet/Toner Cartridges Items Not Listed Mattresses & Box Springs Paint Rechargeable Batteries	- 0.50 - -	1,103.47 - 0.92 1.97	467.42 -	1,570.8 60.1 4.2
Household Hazardous Materials Inkjet/Toner Cartridges Items Not Listed Mattresses & Box Springs Paint Rechargeable Batteries Textiles (recycled - not donated for reuse)	- 0.50 - - 59.00 2.00	1,103.47 - 0.92 1.97 84.00	467.42 - 0.25	1,570.8 60.1 4.2 84.0
Household Hazardous Materials Inkjet/Toner Cartridges Items Not Listed Mattresses & Box Springs Paint Rechargeable Batteries Textiles (recycled - not donated for reuse) Used Oil Filters	- 0.50 - - 59.00	1,103.47 - 0.92 1.97 84.00 152.19	467.42 - 0.25 0.30 - -	1.2 1,570.8 60.1 4.2 84.0 156.8
Household Hazardous Materials Inkjet/Toner Cartridges Items Not Listed Mattresses & Box Springs Paint Rechargeable Batteries Textiles (recycled - not donated for reuse) Used Oil Filters Wood Packaging (pallets, crates, barrels)	- 0.50 - 59.00 2.00 - 4.67	1,103.47 - 0.92 1.97 84.00 152.19 753.66	467.42 - 0.25 0.30 - - 1,482.93	1,570.89 60.1' 4.2' 84.00 156.80 2,236.59
Household Hazardous Materials Inkjet/Toner Cartridges Items Not Listed Mattresses & Box Springs Paint Rechargeable Batteries Textiles (recycled - not donated for reuse) Used Oil Filters Wood Packaging (pallets, crates, barrels)	- 0.50 - 59.00 2.00 - 4.67 - 85.41	1,103.47 - 0.92 1.97 84.00 152.19 755.66 2,116.63	467.42 - 0.25 0.30 - -	1,570.89 60.1' 4.2' 84.00 156.80
Fluorescent Bulbs and CFLs Household Hazardous Materials Inkjet/Toner Cartridges Items Not Listed Mattresses & Box Springs Paint Rechargeable Batteries Textiles (recycled - not donated for reuse) Used Oil Filters Wood Packaging (pallets, crates, barrels) TOTAL MISCELLANEOUS TOTAL COMMINGLED RECYCLABLES	- 0.50 - 59.00 2.00 - 4.67 - 85.41	1,103.47 - 0.92 1.97 84.00 152.19 753.66	467.42 - 0.25 0.30 - - 1,482.93	1,570.8' 60.1 4.2 84.0' 156.8 2,236.5'

GREENWOOD COUNTY

сомморіту	RESIDENTIAL	COMMERCIAL/	INDUSTRIAL (OFFICE/	TOTAL
COMMODITY		INSTITUTIONAL	PACKAGING)	IOIAL
	G	LASS		
Containers & Packaging - Mixed	-	-	-	
Containers & Packaging - Brown	-	-	-	
Containers & Packaging - Clear	-	-	-	
Containers & Packaging - Green	-	-	-	-
Class from Furniture, Appliances &	_	_	_	_
Electronics				
TOTAL GLASS	0.00	0.00	0.00	0.00
	М	ETAL		
Aluminum Cans	-	0.19	1.50	1.69
Ferrous, Magnetic	-	22.28	7.00	29.28
Mixed Scrap Metal (if not listed)	577.04	13.80	-	590.84
Non-Ferrous, Non-Magnetic	-	- - 72	-	-
Steel Cans	-	5.32		5.32
TOTAL METAL	577.04	41.59	8.50	627.13
Canalla a and		APER	1.50	2.506.76
Cardboard	763.24	1,821.62	1.50	2,586.36
Magazines (if a like in)	-	-	-	-
Mixed Paper (if not listed)	-	12.91	-	12.91
Newspaper & Inserts	=	10.00	-	10.00
Office Paper	7.28	12.27	-	19.55
Paperboard	-	-	-	
TOTAL PAPER	770.52	1,856.80	1.50	2,628.82
HDDE #8	PL	ASTIC		0.51
HDPE #2	-	0.51	-	0.51
LDPE #4	-	19.10	-	19.10
PET #1	-	0.01	-	0.01
PP #5	-	-	-	-
PS #6	-	-	-	
Vinyl #3	-	1.65	-	-
Commingled PET & HDPE	-	1.65	-	1.65
Mixed Plastic (if not listed)	-	20.62	-	20.62
TOTAL PLASTIC	0.00	41.89 GANICS	0.00	41.89
Alternative Daily Cover (mulch, compost)	ORC	MSW Exemption	MSW Exemption	
Food (if recycled into compost)	_	107.68	MSW Exemption	107.68
Yard Trimmings (for use as boiler fuel)	_	0.07	-	0.07
Yard Trimmings (if recycled into compost)	_	0.07	_	0.07
Yard Trimmings (if recycled into compost) Yard Trimmings (if recycled into mulch)	_	0.02	-	0.02
TOTAL ORGANICS	0.00	107.82	0.00	107.82
TOTAL ORGANICS		ED ITEMS	0.00	107.82
Appliances	BANN	0.03		0.03
Electronics	131.65	0.03	1.00	133.06
Lead-Acid Batteries (automobiles, trucks,	151.05	0.41	1.00	133.06
motorcycles)	6.39	87.49	0.02	93.90
	0.00	071.10		
Tires (automobiles trucks motorcycles)			_	661 56
Tires (automobiles, trucks, motorcycles)	636.03	25.53	-	661.56
Used Motor Oil (automobiles, trucks,			- MSW Exemption	
Used Motor Oil (automobiles, trucks, motorcycles)	636.03 48.62	25.53 MSW Exemption		48.62
Used Motor Oil (automobiles, trucks,	636.03 48.62 822.69	25.53 MSW Exemption 113.46	MSW Exemption	
Used Motor Oil (automobiles, trucks, motorcycles) TOTAL BANNED ITEMS	636.03 48.62 822.69 MISCEL	25.53 MSW Exemption		48.62 937.17
Used Motor Oil (automobiles, trucks, motorcycles) TOTAL BANNED ITEMS Antifreeze	636.03 48.62 822.69	25.53 MSW Exemption 113.46		48.62 937.17
Used Motor Oil (automobiles, trucks, motorcycles) TOTAL BANNED ITEMS Antifreeze Carpet	636.03 48.62 822.69 MISCEL	25.53 MSW Exemption 113.46		48.62 937.17
Used Motor Oil (automobiles, trucks, motorcycles) TOTAL BANNED ITEMS Antifreeze Carpet Carpet Padding	636.03 48.62 822.69 MISCEL 0.42	25.53 MSW Exemption 113.46 .LANEOUS		48.62 937.17 0.42 -
Used Motor Oil (automobiles, trucks, motorcycles) TOTAL BANNED ITEMS Antifreeze Carpet Carpet Padding Cooking Oil/Grease	636.03 48.62 822.69 MISCEL	25.53 MSW Exemption 113.46 .LANEOUS - - - - 3.86	1.02 - - - -	48.62 937.17 0.42 - - 13.17
Used Motor Oil (automobiles, trucks, motorcycles) TOTAL BANNED ITEMS Antifreeze Carpet Carpet Padding Cooking Oil/Grease Fluorescent Bulbs and CFLs	636.03 48.62 822.69 MISCEL 0.42	25.53 MSW Exemption 113.46 .LANEOUS		48.62 937.17 0.42 - - 13.17
Used Motor Oil (automobiles, trucks, motorcycles) TOTAL BANNED ITEMS Antifreeze Carpet Carpet Padding Cooking Oil/Grease Fluorescent Bulbs and CFLs Household Hazardous Materials	636.03 48.62 822.69 MISCEL 0.42	25.53 MSW Exemption 113.46 .LANEOUS - - - - 3.86	1.02 - - - -	48.62 937.17 0.42 - - 13.17
Used Motor Oil (automobiles, trucks, motorcycles) TOTAL BANNED ITEMS Antifreeze Carpet Carpet Padding Cooking Oil/Grease Fluorescent Bulbs and CFLs Household Hazardous Materials Inkjet/Toner Cartridges	636.03 48.62 822.69 MISCEL 0.42	25.53 MSW Exemption 113.46 .LANEOUS - - - - 3.86	1.02 - - - -	48.62 937.17 0.42 - - 13.17 0.40
Used Motor Oil (automobiles, trucks, motorcycles) TOTAL BANNED ITEMS Antifreeze Carpet Carpet Padding Cooking Oil/Grease Fluorescent Bulbs and CFLs Household Hazardous Materials Inkjet/Toner Cartridges Items Not Listed	636.03 48.62 822.69 MISCEL 0.42 - - 9.31 - - - 2,010.04	25.53 MSW Exemption 113.46 LANEOUS 3.86 0.02	1.02 - - - 0.38 -	48.62 937.17 0.42 - 13.17 0.40 - - 2,030.48
Used Motor Oil (automobiles, trucks, motorcycles) TOTAL BANNED ITEMS Antifreeze Carpet Carpet Padding Cooking Oil/Grease Fluorescent Bulbs and CFLs Household Hazardous Materials Inkjet/Toner Cartridges Items Not Listed Mattresses & Box Springs	636.03 48.62 822.69 MISCEL 0.42 - - 9.31	25.53 MSW Exemption 113.46 LANEOUS 3.86 0.02	1.02 - - - 0.38 -	48.62 937.17 0.42 - 13.17 0.40 - - 2,030.48
Used Motor Oil (automobiles, trucks, motorcycles) TOTAL BANNED ITEMS Antifreeze Carpet Carpet Padding Cooking Oil/Grease Fluorescent Bulbs and CFLs Household Hazardous Materials Inkjet/Toner Cartridges Items Not Listed Mattresses & Box Springs Paint	636.03 48.62 822.69 MISCEL 0.42 - - 9.31 - - - 2,010.04	25.53 MSW Exemption 113.46 .LANEOUS - - - 3.86 0.02 - - 0.34	1.02 - - - 0.38 -	48.62 937.17 0.42 - 13.17 0.40 - 2,030.48 179.17
Used Motor Oil (automobiles, trucks, motorcycles) TOTAL BANNED ITEMS Antifreeze Carpet Carpet Padding Cooking Oil/Grease Fluorescent Bulbs and CFLs Household Hazardous Materials Inkjet/Toner Cartridges Items Not Listed Mattresses & Box Springs Paint Rechargeable Batteries	636.03 48.62 822.69 MISCEL 0.42 - - 9.31 - - - 2,010.04	25.53 MSW Exemption 113.46 LANEOUS 3.86 0.02	1.02 - - - 0.38 - - 20.10 - - 0.09	48.62 937.17 0.42 - 13.17 0.40 - 2,030.48 179.17 - 0.11
Used Motor Oil (automobiles, trucks, motorcycles) TOTAL BANNED ITEMS Antifreeze Carpet Carpet Padding Cooking Oil/Grease Fluorescent Bulbs and CFLs Household Hazardous Materials Inkjet/Toner Cartridges Items Not Listed Mattresses & Box Springs Paint Rechargeable Batteries Textiles (recycled - not donated for reuse)	636.03 48.62 822.69 MISCEL 0.42 - 9.31 - 2,010.04 179.17	25.53 MSW Exemption 113.46 LANEOUS 3.86 0.02 0.34 0.02	1.02 - - - 0.38 - - 20.10	48.62 937.17 0.42 - 13.17 0.40 - 2,030.48 179.17 - 0.11 410.00
Used Motor Oil (automobiles, trucks, motorcycles) TOTAL BANNED ITEMS Antifreeze Carpet Carpet Padding Cooking Oil/Grease Fluorescent Bulbs and CFLs Household Hazardous Materials Inkjet/Toner Cartridges Items Not Listed Mattresses & Box Springs Paint Rechargeable Batteries Textiles (recycled – not donated for reuse) Used Oil Filters	636.03 48.62 822.69 MISCEL 0.42 - - 9.31 - - - 2,010.04	25.53 MSW Exemption 113.46 LANEOUS 3.86 0.02 0.34 0.02 - 1.67	1.02 - - - 0.38 - - 20.10 - - 0.09	48.62 937.17 0.42 13.17 0.40 2,030.48 179.17 - 0.11 410.00 1.93
Used Motor Oil (automobiles, trucks, motorcycles) TOTAL BANNED ITEMS Antifreeze Carpet Carpet Padding Cooking Oil/Grease Fluorescent Bulbs and CFLs Household Hazardous Materials Inkjet/Toner Cartridges Items Not Listed Mattresses & Box Springs Paint Rechargeable Batteries Textiles (recycled – not donated for reuse) Used Oil Filters Wood Packaging (pallets, crates, barrels)	636.03 48.62 822.69 MISCEL 0.42 - 9.31 - 2,010.04 179.17 - 0.26	25.53 MSW Exemption 113.46 LANEOUS 3.86 0.02 0.34 - 0.02 - 1.67 19.38	1.02	48.62 937.17 0.42 13.17 0.40 2,030.48 179.17 0.11 410.00 1.93 19.38
Used Motor Oil (automobiles, trucks, motorcycles) TOTAL BANNED ITEMS Antifreeze Carpet Carpet Padding Cooking Oil/Grease Fluorescent Bulbs and CFLs Household Hazardous Materials Inkjet/Toner Cartridges Items Not Listed Mattresses & Box Springs Paint Rechargeable Batteries Textiles (recycled – not donated for reuse) Used Oil Filters	636.03 48.62 822.69 MISCEL 0.42 - 9.31 - 2,010.04 179.17 - 0.26 - 0.26	25.53 MSW Exemption 113.46 .LANEOUS	1.02 - - - 0.38 - - 20.10 - - 0.09	48.62 937.17 0.42 13.17 0.40 2,030.48 179.17 0.11 410.00 1.93 19.38
Used Motor Oil (automobiles, trucks, motorcycles) TOTAL BANNED ITEMS Antifreeze Carpet Carpet Padding Cooking Oil/Grease Fluorescent Bulbs and CFLs Household Hazardous Materials Inkjet/Toner Cartridges Items Not Listed Mattresses & Box Springs Paint Rechargeable Batteries Textiles (recycled – not donated for reuse) Used Oil Filters Wood Packaging (pallets, crates, barrels)	636.03 48.62 822.69 MISCEL 0.42 - 9.31 - 2,010.04 179.17 - 0.26 - 0.26	25.53 MSW Exemption 113.46 LANEOUS 3.86 0.02 0.34 - 0.02 - 1.67 19.38	1.02	48.62

HAMPTON COUNTY

COMMODITY	RESIDENTIAL	COMMERCIAL/	INDUSTRIAL (OFFICE/	TOTAL
	G	INSTITUTIONAL LASS	PACKAGING)	
Containers & Packaging - Mixed	92.60	LA33 _	_	92.6
Containers & Packaging - Brown	52.00	_	_	52.0
Containers & Packaging - Clear	_	_	_	
Containers & Packaging - Green	_	_	_	
Glass from Furniture, Appliances &				
Electronics	_	-	-	
TOTAL GLASS	92.60	0.00	0.00	92.6
Alumaimuma Cama	M	ETAL		
Aluminum Cans Ferrous, Magnetic	-	-	-	
Mixed Scrap Metal (if not listed)	739.04	1.06		740.1
Non-Ferrous, Non-Magnetic	755.04	-	_	740.1
Steel Cans	_	_	_	
TOTAL METAL	739.04	1.06	0.00	740.1
	P/	APER		
Cardboard	149.21	156.62	-	305.8
Magazines	-		-	
Mixed Paper (if not listed)	25.94	0.09	-	26.0
Newspaper & Inserts	1 20	-	-	10
Office Paper Paperboard	1.28	-	-	1.2
TOTAL PAPER	176.43	156.71	0.00	333.1
OTAL PAPER		ASTIC	0.00	555.1
HDPE #2	_	_	_	
LDPE #4	-	-	-	
PET#1	_	_	_	
PP #5	-	-	-	
PS #6	-	-	-	
/inyl #3	-	-	-	
Commingled PET & HDPE	-	-	-	F.2
Mixed Plastic (if not listed) TOTAL PLASTIC	0.00	5.26 5.26	0.00	5.2 5.2
IOIALPLASTIC		GANICS	0.00	5.2
Alternative Daily Cover (mulch, compost)	926.00	MSW Exemption	MSW Exemption	926.0
Food (if recycled into compost)	-	· -	_	
Yard Trimmings (for use as boiler fuel)	-	-	-	
Yard Trimmings (if recycled into compost)	-	-	-	
Yard Trimmings (if recycled into mulch)	2,046.90	-	-	2,046.9
TOTAL ORGANICS	2,972.90	0.00 ED ITEMS	0.00	2,972.9
Appliances	BANN	EDITEMS	_	
Electronics	103.55	_	_	103.5
Lead-Acid Batteries (automobiles, trucks,		27.77		
motorcycles)	2.40	23.74	_	26.1
Fires (automobiles, trucks, motorcycles)	271.47	-	-	271.4
Used Motor Oil (automobiles, trucks,	17.10	MSW Exemption	MSW Exemption	17.1
motorcycles) FOTAL BANNED ITEMS	394.52	23.74	0.00	418.2
TOTAL DANNED HENG		LANEOUS	0.00	410.2
Antifreeze		_	_	
Carpet	_	_	_	
Carpet Padding	_	-	-	
Cooking Oil/Grease	0.43	-	_	0.4
Fluorescent Bulbs and CFLs	-	-	-	
Household Hazardous Materials	-	-	-	
nkjet/Toner Cartridges	-	-	-	
tems Not Listed	-	-	-	
Mattresses & Box Springs	0.02	-	-	-0.0
Paint Rechargeable Batteries	0.02	-	-	0.0
Rechargeable Batteries Textiles (recycled – not donated for reuse)	-	-	-	
Jsed Oil Filters	1.19			1.1
	1.15	_		1.1
WOOD Packaging (Dallets, Crates, Darrels)				
	1.64	0.00	0.00	1.6
		0.00 D RECYCLABLES	0.00	1.6
Wood Packaging (pallets, crates, barrels) TOTAL MISCELLANEOUS TOTAL COMMINGLED RECYCLABLES TOTAL FOR ALL			0.00 0.00 0.00	1.6 23.3 4,587.2

HORRY COUNTY

COMMODITY	RESIDENTIAL	COMMERCIAL/	INDUSTRIAL (OFFICE/	TOTAL
COMMODITY		INSTITUTIONAL	PACKAGING)	IOIAL
ontainers & Packaging - Mixed	1,322.96	ASS		1,322.
Containers & Packaging - Brown	1,322.90	_	_	1,322.
Containers & Packaging - Blown	-	-	_	
Containers & Packaging - Creen				
0 0	-	-	-	
Class from Furniture, Appliances & Electronics	-	-	-	
TOTAL GLASS	1,322.96	0.00	0.00	1,322.
	· ·	TAL		-,,,,,,,,,,,,,,,,,,,,,,,,,,,,,,,,,,,,,,
Aluminum Cans	311.48	166.07	2.00	479
errous, Magnetic	-	2,029.11	-	2,029
Mixed Scrap Metal (if not listed)	5,753.52	5,487.49	-	11,241
Non-Ferrous, Non-Magnetic	-	72.50	-	72.
Steel Cans	315.69	3.40	-	319.
TOTAL METAL	6,380.69	7,758.57	2.00	14,141.
Cardboard	14.390.82	PER 13.397.83	12.00	27,800.
Magazines	14,390.62	1.18	12.00	27,800.
Mixed Paper (if not listed)	_	67.84	5.20	73.
Newspaper & Inserts	2.859.48	0.33	5.20	2,859
Office Paper	156.18	12.31	7.60	2,859
Paperboard	150.10	0.50	7.60	0.
TOTAL PAPER	17,406.48	13,479.99	24.80	30,911 .
OTAL PAPER	-	ASTIC	24.00	30,911.
IDPE #2	360.12	3.91	1.20	365
DPE #4	-	138.03	-	138.
PET #1	970.68	0.15	-	970
PP #5	_	_	_	
PS #6	_	-	-	
/inyl #3	-	-	-	
Commingled PET & HDPE	_	_	-	
Mixed Plastic (if not listed)	166.74	159.72	-	326.
TOTAL PLASTIC	1,497.54	301.81	1.20	1,800.
NI	ORG	ANICS	MOME	
Alternative Daily Cover (mulch, compost)	-	MSW Exemption	MSW Exemption	
Food (if recycled into compost)	180.33	1,651.54	-	1,831
/ard Trimmings (for use as boiler fuel)	70.067.66	126.07	-	126.
/ard Trimmings (if recycled into compost)	38,063.66	1.96	-	38,065.
(ard Trimmings (if recycled into mulch)	4,402.66	600.07	0.00	5,002
TOTAL ORGANICS	42,646.65	2,379.64 ED ITEMS	0.00	45,026.
Appliances	BANNE -	51.61	_	51
Electronics	849.62	24.05	0.75	874
Lead-Acid Batteries (automobiles, trucks,				
notorcycles)	0.70	401.18	0.10	401.
Fires (automobiles, trucks, motorcycles)	3,706.66	2,261.43	_	5,968.
Jsed Motor Oil (automobiles, trucks,	178.45	MSW Exemption	MSW Exemption	178.
motorcycles) FOTAL BANNED ITEMS	4,735.43	2,738.27	0.85	7,474.
OTAL BANNED ITEMS		LANEOUS	0.85	7,474.
ntifreeze	3.75	1,091.39	_	1,095
Carpet	5.36	3.00	_	8
Carpet Padding	_	0.15	_	C
Cooking Oil/Grease	14.13	610.16	_	624
luorescent Bulbs and CFLs	-	1.74	0.40	2
lousehold Hazardous Materials	4.75	_	_	4
nkjet/Toner Cartridges	-	1.08	0.20	1
tems Not Listed	_	18.93	_	18
Mattresses & Box Springs	42.16	-	-	42
Paint	68.45	_	_	68
Rechargeable Batteries	15.60	41.89	-	57
extiles (recycled - not donated for reuse)	753.28	187.24	_	940
Jsed Oil Filters	0.50	245.84	_	246
Vood Packaging (pallets, crates, barrels)	-	818.28	-	818
OTAL MISCELLANEOUS	907.98	3,019.70	0.60	3,928.
		RECYCLABLES		
OTAL COMMINCI ED DECVCI ADI ES	4,200.05	1,263.88	12.00	5,475
TOTAL COMMINGLED RECYCLABLES TOTAL FOR ALL	79,097.78	30,941.86	41.45	110,081.0

JASPER COUNTY

COMMEDITY	RESIDENTIAL	COMMERCIAL/	INDUSTRIAL (OFFICE/	T0711
COMMODITY		INSTITUTIONAL	PACKAGING)	TOTAL
		ASS		100.0
Containers & Packaging - Mixed	189.62	-	-	189.6
Containers & Packaging - Brown	-	-	-	
Containers & Packaging - Clear	-	-	-	
Containers & Packaging - Green	-	-	-	
Glass from Furniture, Appliances &	_	_	_	
Electronics	100.50	2.22	0.00	100.5
TOTAL GLASS	189.62	0.00	0.00	189.6
Aluminum Cans	1.41	ETAL 0.83		2.2
Ferrous, Magnetic	1.41	22.28	_	22.2
Mixed Scrap Metal (if not listed)	848.87	10.54		859.4
Non-Ferrous, Non-Magnetic	040.07	10.54	_	033
Steel Cans		5.32		5.3
TOTAL METAL	850.28	38.97	0.00	889.2
		PER	5.55	
Cardboard	189.62	519.05	_	708.6
Magazines	_	_	_	
Mixed Paper (if not listed)	_	0.79	-	0.7
Newspaper & Inserts	31.24	_	_	31.2
Office Paper	_	6.13	-	6.1
Paperboard	_	-	_	
TOTAL PAPER	220.86	525.97	0.00	746.8
	PL/	ASTIC		
HDPE #2	-	0.27	-	0.2
DPE #4	_	10.13	-	10.1
PET #1	_	-	-	
PP #5	_	-	-	
PS #6	_	-	-	
/inyl #3	-	_	_	
Commingled PET & HDPE	-	1.65	_	1.6
Mixed Plastic (if not listed)	39.18	1.21	-	40.3
TOTAL PLASTIC	39.18	13.26	0.00	52.4
	ORG	ANICS		
Alternative Daily Cover (mulch, compost)	-	MSW Exemption	MSW Exemption	
Food (if recycled into compost)	-	59.85	-	59.8
/ard Trimmings (for use as boiler fuel)	-	0.07	-	0.0
/ard Trimmings (if recycled into compost)	-	0.02	-	0.0
(ard Trimmings (if recycled into mulch)	-	0.05	-	0.0
TOTAL ORGANICS	0.00	59.99 ED ITEMS	0.00	59.9
Amplianace	BANNI	0.03		0.0
Appliances Electronics	-	0.03	-	0.0 0.5
	-	0.59	_	0.5
ead-Acid Batteries (automobiles, trucks, notorcycles)	_	45.37	-	45.3
Fires (automobiles, trucks, motorcycles)	382.22	57.40		439.6
Jsed Motor Oil (automobiles, trucks,				
notorcycles)	31.54	MSW Exemption	MSW Exemption	31.5
TOTAL BANNED ITEMS	413.76	103.39	0.00	517.1
		LANEOUS		
Antifreeze	_	5.58	_	5.5
Carpet	_	-	_	
Carpet Padding	_	_	_	
Cooking Oil/Grease	_	6.11	_	6.
		0.03	_	0.0
luorescent Bulbs and CFLs	-1		_	
	_	-		
Household Hazardous Materials	-	- -	-	
Household Hazardous Materials nkjet/Toner Cartridges	- - -	- - 1.49	-	1.4
Household Hazardous Materials nkjet/Toner Cartridges tems Not Listed	- - - -	- - 1.49 -	- - -	1.4
Household Hazardous Materials nkjet/Toner Cartridges tems Not Listed Mattresses & Box Springs	-	- 1.49 - -	- - -	1.4
Household Hazardous Materials nkjet/Toner Cartridges tems Not Listed Mattresses & Box Springs Paint	- - - - -	- 1.49 - -	- - - -	1.4
Household Hazardous Materials nkjet/Toner Cartridges tems Not Listed Mattresses & Box Springs Paint Rechargeable Batteries	- - - - -	- 1.49 - - -	- - - -	1.4
Household Hazardous Materials nkjet/Toner Cartridges tems Not Listed Mattresses & Box Springs Paint Rechargeable Batteries Fextiles (recycled - not donated for reuse)	- - - - - -	- 1.49 - - - 2.48	- - - -	1.4
Household Hazardous Materials nkjet/Toner Cartridges tems Not Listed Mattresses & Box Springs Paint Rechargeable Batteries Fextiles (recycled - not donated for reuse) Jsed Oil Filters	- - - - - - -	- - -	- - - - -	2.4
Household Hazardous Materials nkjet/Toner Cartridges tems Not Listed Mattresses & Box Springs Paint Rechargeable Batteries Fextiles (recycled - not donated for reuse) Used Oil Filters Wood Packaging (pallets, crates, barrels)	- - - - - - - - - 0.00	- - 2.48 19.38 35.07	- - - - - - - 0.00	
Household Hazardous Materials nkjet/Toner Cartridges tems Not Listed Mattresses & Box Springs Paint Rechargeable Batteries Textiles (recycled - not donated for reuse) Jsed Oil Filters Wood Packaging (pallets, crates, barrels)		- - - - 2.48 19.38	- - - - - - 0.00	2.4 19.3
Fluorescent Bulbs and CFLs Household Hazardous Materials nkjet/Toner Cartridges tems Not Listed Mattresses & Box Springs Paint Rechargeable Batteries Fextiles (recycled - not donated for reuse) Used Oil Filters Wood Packaging (pallets, crates, barrels) FOTAL MISCELLANEOUS FOTAL COMMINGLED RECYCLABLES		- - 2.48 19.38 35.07	- - - - - 0.00	2.4 19.3

KERSHAW COUNTY

сомморіту	RESIDENTIAL	COMMERCIAL/	INDUSTRIAL (OFFICE/	TOTAL
COMMODITY		INSTITUTIONAL	PACKAGING)	IOIAL
	GI	LASS		
Containers & Packaging - Mixed	-	-	-	
Containers & Packaging - Brown	-	-	-	
Containers & Packaging - Clear	-	-	-	
Containers & Packaging - Green	-	-	-	
Glass from Furniture, Appliances &	_		_	
Electronics	_		_	
TOTAL GLASS	0.00	0.00	0.00	0.
		ETAL		
Aluminum Cans	54.20	0.02	0.07	54
errous, Magnetic	-	-	-	
Nixed Scrap Metal (if not listed)	-	60.25	1.00	61
Ion-Ferrous, Non-Magnetic	-	-	-	
Steel Cans	-	-	-	
OTAL METAL	54.20	60.27	1.07	115
	P/	APER		
Cardboard	-	1,636.34	17.45	1,653
Magazines	-	-	-	
lixed Paper (if not listed)	-	5.81	-	!
lewspaper & Inserts	-	-	-	
Office Paper	_	2.29	0.60	2
Paperboard	-	-	_	
TOTAL PAPER	0.00	1,644.44	18.05	1,662
	PL	ASTIC		
IDPE #2	_	0.16	_	(
.DPE #4	-	5.81	-	į
PET #1	-	0.05	_	0
PP #5	-	_	-	
PS #6	_	_	_	
/inyl #3	-	_	_	
Commingled PET & HDPE	_	_	_	
Mixed Plastic (if not listed)	-	28.33	9.20	37
TOTAL PLASTIC	0.00	34.35	9.20	43
	ORG	ANICS		
Alternative Daily Cover (mulch, compost)	-	MSW Exemption	MSW Exemption	
food (if recycled into compost)	-	120.96	-	120
'ard Trimmings (for use as boiler fuel)	_	0.07	-	C
(ard Trimmings (if recycled into compost)	-	0.02	-	0
ard Trimmings (if recycled into mulch)	_	0.05	_	0
TOTAL ORGANICS	0.00	121.10	0.00	12
	BANNI	ED ITEMS		
appliances	-	0.03	-	C
Electronics	_	_	0.98	C
ead-Acid Batteries (automobiles, trucks,	0.64	117.53	0.09	118
notorcycles)	0.64		0.09	
ires (automobiles, trucks, motorcycles)	279.66	48.86		328
Jsed Motor Oil (automobiles, trucks,	90.38	MSW Exemption	MSW Exemption	90
notorcycles)		-		
OTAL BANNED ITEMS	370.68	166.42	1.07	538
	MISCEL	LANEOUS		
ntifreeze	-	-	-	
Carpet	-	-	-	
Carpet Padding	-	-	-	
Cooking Oil/Grease	-	1.78	-	•
luorescent Bulbs and CFLs	-	-	-	
Household Hazardous Materials	-	-	-	
nkjet/Toner Cartridges	-	-	_	
tems Not Listed	-	-	84.82	84
Mattresses & Box Springs	-	-	-	
Paint	-	-	-	
Rechargeable Batteries	-	-	0.02	C
extiles (recycled - not donated for reuse)	_	_	_	
Jsed Oil Filters	12.00	3.69	_	15
Vood Packaging (pallets, crates, barrels)	_	_	_	
TOTAL MISCELLANEOUS	12.00	5.47	84.84	102
	COMMINGLE	O RECYCLABLES		
OTAL COMMINGLED RECYCLABLES	1,062.32	0.80	0.00	1,06
O IAL COMMITTEE REGISTRATES	-,	2,032.85	114.23	

LANCASTER COUNTY

COMMODITY	RESIDENTIAL	COMMERCIAL/	INDUSTRIAL (OFFICE/	TOTAL
COMMODITI		INSTITUTIONAL	PACKAGING)	TOTAL
Containors & Dackaging Mixed	G	LASS		
Containers & Packaging - Mixed Containers & Packaging - Brown	_	_	_	
Containers & Packaging - Brown	-	_	_	
Containers & Packaging - Creen				
	-	_	_	
Class from Furniture, Appliances & Electronics	-	_	_	
TOTAL GLASS	0.00	0.00	0.00	0.0
OTAL GLASS		IETAL	0.00	0.0
Aluminum Cans	_	0.07	_	0.0
errous, Magnetic	_	_	_	
Mixed Scrap Metal (if not listed)	_	2.33	_	2.
Ion-Ferrous, Non-Magnetic	_	_	_	
Steel Cans	_	-	-	
TOTAL METAL	0.00	2.40	0.00	2.
	P	APER		
Cardboard	-	2,172.75	_	2,172
Magazines	_	_	_	
Mixed Paper (if not listed)	-	12.69	-	12.
Newspaper & Inserts	-	-	-	
Office Paper	-	1.90	_	1.
Paperboard	-	_	-	
TOTAL PAPER	0.00	2,187.34	0.00	2,187.
	PL	ASTIC		
IDPE #2	-	0.59	-	0.
.DPE #4	-	22.11	-	22
PET #1	-	-	-	
PP #5	-	-	-	
PS #6	-	-	-	
/inyl #3	-	-	-	
Commingled PET & HDPE	-	-	-	
Mixed Plastic (if not listed)	-	25.57	_	25
TOTAL PLASTIC	0.00	48.27 GANICS	0.00	48.
Alternative Daily Cover (mulch, compost)	OR C	MSW Exemption	MSW Exemption	
Food (if recycled into compost)	_	228.76	WOW Exchiption	228
/ard Trimmings (for use as boiler fuel)	_	_	_	220
(ard Trimmings (if recycled into compost)	_	_	_	
Yard Trimmings (if recycled into mulch)	_	_	_	
TOTAL ORGANICS	0.00	228.76	0.00	228
O IAL ORGANICO		IED ITEMS	0.00	220
Appliances	_	21.87	_	21
lectronics	135.78	_	_	135
	135.78	-	-	
Electronics Lead-Acid Batteries (automobiles, trucks, motorcycles)	135.78 -	94.19	-	135 94
ead-Acid Batteries (automobiles, trucks,	135.78 - 1,247.81	- 94.19 91.37	- - -	
ead-Acid Batteries (automobiles, trucks, motorcycles)	- 1,247.81	91.37	- - MSW Examption	94 1,339
.ead-Acid Batteries (automobiles, trucks, motorcycles) Tires (automobiles, trucks, motorcycles) Used Motor Oil (automobiles, trucks, motorcycles)	- 1,247.81 97.51	91.37 MSW Exemption	- - MSW Exemption	94 1,339 97
.ead-Acid Batteries (automobiles, trucks, motorcycles) Tires (automobiles, trucks, motorcycles) Used Motor Oil (automobiles, trucks, motorcycles)	- 1,247.81 97.51 1,481.10	91.37 MSW Exemption 207.43	- - MSW Exemption 0.00	94 1,339
Lead-Acid Batteries (automobiles, trucks, motorcycles) Fires (automobiles, trucks, motorcycles) Jesed Motor Oil (automobiles, trucks, motorcycles) FOTAL BANNED ITEMS	- 1,247.81 97.51 1,481.10	91.37 MSW Exemption	·	94 1,339 97
Lead-Acid Batteries (automobiles, trucks, motorcycles) Tires (automobiles, trucks, motorcycles) Jsed Motor Oil (automobiles, trucks, motorcycles) TOTAL BANNED ITEMS Antifreeze	- 1,247.81 97.51 1,481.10	91.37 MSW Exemption 207.43	·	94 1,339 97
Lead-Acid Batteries (automobiles, trucks, motorcycles) Fires (automobiles, trucks, motorcycles) Jsed Motor Oil (automobiles, trucks, motorcycles) FOTAL BANNED ITEMS Antifreeze Carpet	- 1,247.81 97.51 1,481.10	91.37 MSW Exemption 207.43	·	94 1,339 91
ead-Acid Batteries (automobiles, trucks, notorcycles) ires (automobiles, trucks, motorcycles) Ised Motor Oil (automobiles, trucks, notorcycles) 'OTAL BANNED ITEMS Antifreeze Carpet Carpet Padding	- 1,247.81 97.51 1,481.10	91.37 MSW Exemption 207.43 LLANEOUS - - -	·	94 1,339 97 1,688
ead-Acid Batteries (automobiles, trucks, notorcycles) ires (automobiles, trucks, motorcycles) Ised Motor Oil (automobiles, trucks, notorcycles) IOTAL BANNED ITEMS Antifreeze Carpet Carpet Padding Cooking Oil/Grease	- 1,247.81 97.51 1,481.10	91.37 MSW Exemption 207.43 LLANEOUS - - - - 4.96	·	94 1,339 9' 1,688 4
ead-Acid Batteries (automobiles, trucks, notorcycles) lires (automobiles, trucks, motorcycles) Jsed Motor Oil (automobiles, trucks, notorcycles) POTAL BANNED ITEMS Antifreeze Carpet Carpet Padding Cooking Oil/Grease Cluorescent Bulbs and CFLs	- 1,247.81 97.51 1,481.10	91.37 MSW Exemption 207.43 LLANEOUS - - -	·	94 1,339 9' 1,688 4
ead-Acid Batteries (automobiles, trucks, notorcycles) lires (automobiles, trucks, motorcycles) Josed Motor Oil (automobiles, trucks, notorcycles) TOTAL BANNED ITEMS Antifreeze Carpet Carpet Padding Cooking Oil/Grease Fluorescent Bulbs and CFLs Household Hazardous Materials	- 1,247.81 97.51 1,481.10	91.37 MSW Exemption 207.43 LLANEOUS	·	94 1,339 9' 1,688 4
ead-Acid Batteries (automobiles, trucks, notorcycles) lires (automobiles, trucks, motorcycles) lsed Motor Oil (automobiles, trucks, notorcycles) loral Banned ITEMS Antifreeze Carpet Carpet Padding Cooking Oil/Grease Clucrescent Bulbs and CFLs Household Hazardous Materials Inkjet/Toner Cartridges	- 1,247.81 97.51 1,481.10	91.37 MSW Exemption 207.43 LLANEOUS - - - - 4.96	·	94 1,339 9' 1,688 4
ead-Acid Batteries (automobiles, trucks, notorcycles) ires (automobiles, trucks, motorcycles) Josed Motor Oil (automobiles, trucks, notorcycles) OTAL BANNED ITEMS Antifreeze Carpet Carpet Padding Cooking Oil/Grease Fluorescent Bulbs and CFLs Household Hazardous Materials Inkjet/Toner Cartridges Lems Not Listed	- 1,247.81 97.51 1,481.10	91.37 MSW Exemption 207.43 LLANEOUS	·	94 1,339 9' 1,688 4
ead-Acid Batteries (automobiles, trucks, notorcycles) ires (automobiles, trucks, motorcycles) losed Motor Oil (automobiles, trucks, notorcycles) OTAL BANNED ITEMS Antifreeze Carpet Carpet Padding Cooking Oil/Grease Household Hazardous Materials Chighet/Toner Cartridges Lems Not Listed Mattresses & Box Springs	- 1,247.81 97.51 1,481.10	91.37 MSW Exemption 207.43 LLANEOUS - - - - 4.96 0.15	·	94 1,339 9' 1,688 4
ead-Acid Batteries (automobiles, trucks, notorcycles) lires (automobiles, trucks, motorcycles) lised Motor Oil (automobiles, trucks, notorcycles) lised Banned ITEMS listificacy	- 1,247.81 97.51 1,481.10	91.37 MSW Exemption 207.43 LLANEOUS - - - 4.96 0.15 - 0.08 - -	·	94 1,339 9 1,688 4 (
nead-Acid Batteries (automobiles, trucks, motorcycles) Fires (automobiles, trucks, motorcycles) Josed Motor Oil (automobiles, trucks, motorcycles) FOTAL BANNED ITEMS Carpet Carpet Carpet Padding Cooking Oil/Grease Fluorescent Bulbs and CFLs Household Hazardous Materials Inkjet/Toner Cartridges tems Not Listed Mattresses & Box Springs Paint Rechargeable Batteries	- 1,247.81 97.51 1,481.10	91.37 MSW Exemption 207.43 LLANEOUS - - - - 4.96 0.15	·	94 1,339 9 1,688 4 (
ead-Acid Batteries (automobiles, trucks, notorcycles) lires (automobiles, trucks, motorcycles) Josed Motor Oil (automobiles, trucks, notorcycles) POTAL BANNED ITEMS Antifreeze Carpet Carpet Padding Cooking Oil/Grease Fluorescent Bulbs and CFLs Household Hazardous Materials Inkjet/Toner Cartridges Lems Not Listed Mattresses & Box Springs Paint Lechargeable Batteries Extiles (recycled - not donated for reuse)	- 1,247.81 97.51 1,481.10	91.37 MSW Exemption 207.43 LLANEOUS - 4.96 0.15 - 0.08 - 0.02	·	94 1,339 97 1,688 4 (
ead-Acid Batteries (automobiles, trucks, notorcycles) lires (automobiles, trucks, motorcycles) lised Motor Oil (automobiles, trucks, notorcycles) literated by the literate by	- 1,247.81 97.51 1,481.10	91.37 MSW Exemption 207.43 LLANEOUS - 4.96 0.15 - 0.08 0.22 - 0.70	·	94 1,339 97 1,688 4 0
ead-Acid Batteries (automobiles, trucks, notorcycles) lires (automobiles, trucks, motorcycles) lsed Motor Oil (automobiles, trucks, notorcycles) lorotal Banned ITEMS Antifreeze Carpet Carpet Padding Cooking Oil/Grease Cluorescent Bulbs and CFLs Household Hazardous Materials Inkjet/Toner Cartridges Items Not Listed Mattresses & Box Springs Paint Rechargeable Batteries Rextiles (recycled - not donated for reuse) Used Oil Filters Vood Packaging (pallets, crates, barrels)	- 1,247.81 97.51 1,481.10 MISCE - - - - - - - - - - - -	91.37 MSW Exemption 207.43 LLANEOUS - 4.96 0.15 - 0.08 0.22 - 0.70 126.58	- - - - - - - - - - - -	94 1,339 97 1,688 4 0 0
ead-Acid Batteries (automobiles, trucks, notorcycles) ires (automobiles, trucks, motorcycles) lsed Motor Oil (automobiles, trucks, notorcycles) lotal Banned ITEMS antifreeze larpet larpet Padding looking Oil/Grease luorescent Bulbs and CFLs lousehold Hazardous Materials likjet/Toner Cartridges leems Not Listed lattresses & Box Springs laint leechargeable Batteries leextiles (recycled - not donated for reuse) lsed Oil Filters lood Packaging (pallets, crates, barrels)	- 1,247.81 97.51 1,481.10 MISCE - - - - - - - - - - - - - - -	91.37 MSW Exemption 207.43 LLANEOUS 4.96 0.15 0.08 0.22 0.70 126.58 132.69	·	94 1,339 9' 1,688 4 (
ead-Acid Batteries (automobiles, trucks, notorcycles) lires (automobiles, trucks, motorcycles) lised Motor Oil (automobiles, trucks, notorcycles) literated by the literate by	- 1,247.81 97.51 1,481.10 MISCE - - - - - - - - - - - - - - -	91.37 MSW Exemption 207.43 LLANEOUS 4.96 0.15 - 0.08 0.22 - 0.70 126.58 132.69	- - - - - - - - - - - -	94 1,339 9 1,688 4 0 0

LAURENS COUNTY

	I	COMMERCIAL/	INDUSTRIAL (OFFICE/	
COMMODITY	RESIDENTIAL	INSTITUTIONAL	PACKAGING)	TOTAL
	GI	LASS		
Containers & Packaging - Mixed	-	-	-	
Containers & Packaging - Brown	-	-	-	
Containers & Packaging - Clear	_	0.25	_	0
Containers & Packaging - Green	_	_	-	
Glass from Furniture, Appliances &				
Electronics	-	-	-	
TOTAL GLASS	0.00	0.25	0.00	0
	M	ETAL		
Aluminum Cans	2.08	0.13	_	2
errous, Magnetic	149.76	-	_	149
Mixed Scrap Metal (if not listed)	-	9.92	_	g
Non-Ferrous, Non-Magnetic	_	_	_	
Steel Cans	_	_	61.12	6
TOTAL METAL	151.84	10.05	61.12	223
	P/	APER		
Cardboard	248.97	10,020.51	467.61	10,737
Magazines	-	_	-	
Mixed Paper (if not listed)	33.70	40.32	_	74
Newspaper & Inserts	-	_	_	
Office Paper	_	3.13	1.80	4
Paperboard		-		
TOTAL PAPER	282.67	10.063.96	469.41	10,816
		ASTIC	103.11	10,010
HDPE #2	_	0.26	77.85	7
DPE #4	_	9.55		g
PET #1	_	-	_	
PP #5	_	_	_	
PS #6	_	_	_	
/inyl #3	_	_	_	
Commingled PET & HDPE	_	9.54	-	9
_	2.70	3.32	45.95	
Mixed Plastic (if not listed)	2.78 2.78			52
TOTAL PLASTIC		22.67 GANICS	123.80	149
Alternative Daily Cover (mulch, compost)	ORC	MSW Exemption	MSW Exemption	
	_		MSW Exemption	0.0
Food (if recycled into compost)	_	80.36 0.07	-	80
/ard Trimmings (for use as boiler fuel)	_		-	
Yard Trimmings (if recycled into compost)		0.02	-	0
Yard Trimmings (if recycled into mulch)	429.13	0.05	-	429
TOTAL ORGANICS	429.13	80.50	0.00	509
	BANN	ED ITEMS	0.05	
Appliances	-	0.03	0.25	0
Electronics	110.54	_	0.40	110
.ead-Acid Batteries (automobiles, trucks,	8.44	69.96	0.02	78
motorcycles)			-11-	
Tires (automobiles, trucks, motorcycles)	347.20	84.00	-	431
Used Motor Oil (automobiles, trucks,	29.78	MSW Exemption	MSW Exemption	29
notorcycles)				
OTAL BANNED ITEMS	495.96	153.99 LANEOUS	0.67	650
Antifreeze	MISCEL	0.01		(
	_	0.01	-	
Carpet	-	-	-	
Carpet Padding	-	-	-	
Cooking Oil/Grease	-	6.56	-	6
Fluorescent Bulbs and CFLs	-	0.03	0.20	(
Household Hazardous Materials	-	-	-	
nkjet/Toner Cartridges	-	-	0.05	C
tems Not Listed	-	-	0.60	0
Mattresses & Box Springs	-	-	-	
Paint	-	-	0.15	(
Rechargeable Batteries	_	1.78	0.01	
Textiles (recycled - not donated for reuse)	212.20	-	_	212
Jsed Oil Filters	-	39.67	_	39
Vood Packaging (pallets, crates, barrels)	_	2,442.66	475.20	2,917
TOTAL MISCELLANEOUS	212.20	2,490.70	476.21	3,17
	COMMINGLE	D RECYCLABLES		
OTAL COMMINGLED RECYCLABLES	0.00	11.99	0.00	11
OTAL COMMINGLED RECYCLABLES	0.00	11.55	0.00	

LEE COUNTY

COMMODITY	DECIDENTIAL	COMMERCIAL/	INDUSTRIAL (OFFICE/	T0711
COMMODITY	RESIDENTIAL	INSTITUTIONAL	PACKAGING)	TOTAL
	G	LASS		
Containers & Packaging - Mixed	-	-	-	
Containers & Packaging - Brown	-	-	-	
Containers & Packaging - Clear	-	-	2.26	2.2
Containers & Packaging - Green	-	-	-	
Glass from Furniture, Appliances &	_	_	_	
Electronics TOTAL GLASS	0.00	0.00	2.26	2.2
IOIAL GLASS		ETAL 0.00	2.20	2.2
Aluminum Cans	_	0.13	38.79	38.9
Ferrous, Magnetic	_	22.28	50.75	22.2
Mixed Scrap Metal (if not listed)	70.46		18.91	89.3
Non-Ferrous, Non-Magnetic	_	_	-	
Steel Cans	-	5.32	-	5.3
TOTAL METAL	70.46	27.73	57.70	155.8
	P	APER		
Cardboard	-	178.10	312.52	490.6
Magazines	-	-	-	
Mixed Paper (if not listed)	-	-	-	
Newspaper & Inserts	-	-	-	
Office Paper	-	5.86	0.64	6.5
Paperboard	-	-	-	
TOTAL PAPER	0.00	183.96	313.16	497.1
UDDE #2	PL	ASTIC		
HDPE #2 LDPE #4	-	-	30.79	30.79
PET #1	_	-	81.42	81.4
PP #5			01.42	01.4
PS #6	_			
Vinyl #3	_	_	_	
Commingled PET & HDPE	-	1.65	10.58	12.2
Mixed Plastic (if not listed)	_	5.14	35.02	40.1
TOTAL PLASTIC	0.00	6.79	157.81	164.60
	ORG	CANICS		
Alternative Daily Cover (mulch, compost)	-	MSW Exemption	MSW Exemption	
Food (if recycled into compost)	-	-	-	
Yard Trimmings (for use as boiler fuel)	_	0.07	-	0.0
Yard Trimmings (if recycled into compost)	-	0.02	-	0.0
Yard Trimmings (if recycled into mulch)	152.89	0.05	-	152.9
TOTAL ORGANICS	152.89	0.14 ED ITEMS	0.00	153.0
Appliances	BANN	0.03	_	0.0
Electronics	228.15	0.03	0.13	228.4
Lead-Acid Batteries (automobiles, trucks,	220.13			
motorcycles)	-	0.01	0.38	0.3
Tires (automobiles, trucks, motorcycles)	93.95	0.61	-	94.5
Used Motor Oil (automobiles, trucks,			MSW Exemption	10.8
osed Motor On (autornobiles, trucks,	10.07		MOW Exemplion	10.0
motorcycles)	10.87	MSW Exemption	· ·	
motorcycles)	332.97	0.81	0.51	334.2
motorcycles) TOTAL BANNED ITEMS	332.97	0.81 LLANEOUS	· ·	
motorcycles) TOTAL BANNED ITEMS Antifreeze	332.97	0.81	· ·	
motorcycles) TOTAL BANNED ITEMS Antifreeze Carpet	332.97	0.81 LLANEOUS	· ·	
motorcycles) TOTAL BANNED ITEMS Antifreeze Carpet Carpet Padding	332.97	0.81 LLANEOUS	· ·	
Antifreeze Carpet Carpet Padding Cooking Oil/Grease	332.97	0.81 LLANEOUS 6.10 - -	0.51 - - -	6.1
Antifreeze Carpet Carpet Padding Cooking Oil/Grease Fluorescent Bulbs and CFLs	332.97	0.81 LLANEOUS	· ·	6.1
Antifreeze Carpet Carpet Padding Cooking Oil/Crease Fluorescent Bulbs and CFLs Household Hazardous Materials	332.97	0.81 LLANEOUS 6.10 - - - 0.01	0.51 - - - - - 0.38	6.1 0.3
Antifreeze Carpet Padding Cooking Oil/Grease Fluorescent Bulbs and CFLs Household Hazardous Materials Inkjet/Toner Cartridges	332.97	0.81 LLANEOUS 6.10 - - - 0.01 - 0.02	0.51 - - -	6.1 0.3 0.1
Antifreeze Carpet Carpet Padding Cooking Oil/Grease Fluorescent Bulbs and CFLs Household Hazardous Materials Inkjet/Toner Cartridges Items Not Listed	332.97	0.81 LLANEOUS 6.10 - - - 0.01	0.51 - - - - - 0.38	6.1 0.3 0.1
motorcycles) TOTAL BANNED ITEMS Antifreeze Carpet Carpet Padding Cooking Oil/Grease Fluorescent Bulbs and CFLs Household Hazardous Materials Inkjet/Toner Cartridges Items Not Listed Mattresses & Box Springs	332.97	0.81 LLANEOUS 6.10 - - - 0.01 - 0.02	0.51 - - - - - 0.38	6.1 0.3 0.1
Antifreeze Carpet Carpet Padding Cooking Oil/Grease Fluorescent Bulbs and CFLs Household Hazardous Materials Inkjet/Toner Cartridges tems Not Listed Mattresses & Box Springs Paint	332.97	0.81 LLANEOUS 6.10 - - - 0.01 - 0.02	0.51 - - - - - 0.38	6.1 0.3 0.1
Antifreeze Carpet Carpet Padding Cooking Oil/Grease Fluorescent Bulbs and CFLs Household Hazardous Materials Inkjet/Toner Cartridges Items Not Listed Mattresses & Box Springs Paint Rechargeable Batteries	332.97	0.81 LLANEOUS 6.10 - - - 0.01 - 0.02	0.51 - - - - - 0.38	6.1 0.3 0.1
Antifreeze Carpet Carpet Padding Cooking Oil/Grease Fluorescent Bulbs and CFLs Household Hazardous Materials Inkjet/Toner Cartridges Items Not Listed Mattresses & Box Springs Paint Rechargeable Batteries Textiles (recycled – not donated for reuse)	332.97	0.81 LLANEOUS 6.10 - - - 0.01 - 0.02	0.51 - - - - - 0.38	0.3 0.3 0.3
Antifreeze Carpet Carpet Padding Cooking Oil/Grease Fluorescent Bulbs and CFLs Household Hazardous Materials Inkjet/Toner Cartridges Items Not Listed Mattresses & Box Springs Paint Rechargeable Batteries Textiles (recycled - not donated for reuse) Used Oil Filters	332.97	0.81 LLANEOUS 6.10 0.01 - 0.02 0.34	0.51 0.38 - 0.10	0.3 0.3 0.3 0.3 1.5 35.4
motorcycles) TOTAL BANNED ITEMS Antifreeze Carpet	332.97	0.81 LLANEOUS 6.10 0.01 - 0.02 0.34 1.30	0.51 0.38 - 0.10 0.25	0.3 0.1 0.3
Antifreeze Carpet Carpet Padding Cooking Oil/Grease Fluorescent Bulbs and CFLs Household Hazardous Materials Inkjet/Toner Cartridges Items Not Listed Mattresses & Box Springs Paint Rechargeable Batteries Textiles (recycled – not donated for reuse) Used Oil Filters Wood Packaging (pallets, crates, barrels)	332.97 MISCE	0.81 LLANEOUS 6.10 0.01 - 0.02 0.34 1.30 19.38	0.51 0.38 - 0.10	0.3 0.1 0.3 1.5 35.4
Antifreeze Carpet Carpet Padding Cooking Oil/Grease Fluorescent Bulbs and CFLs Household Hazardous Materials Inkjet/Toner Cartridges Items Not Listed Mattresses & Box Springs Paint Rechargeable Batteries Textiles (recycled - not donated for reuse) Used Oil Filters Wood Packaging (pallets, crates, barrels)	332.97 MISCE	0.81 LLANEOUS 6.10 0.01 - 0.02 0.34 1.30 19.38 27.15	0.51 0.38 - 0.10	0.3 0.1 0.3 1.5 35.4

LEXINGTON COUNTY

COMMODITY	RESIDENTIAL	COMMERCIAL/	INDUSTRIAL (OFFICE/	TOTAL
COMMODITY		INSTITUTIONAL	PACKAGING)	TOTAL
Containage & Dealeaging Miyed	GL	ASS		
Containers & Packaging - Mixed	134.37	0.01	-	134
Containers & Packaging - Brown		2.00	-	
Containers & Packaging - Clear	222.20	2.00	-	224
Containers & Packaging - Green	85.81	-	-	8
lass from Furniture, Appliances &	_	5.00	_	5
Electronics	//270		0.00	
OTAL GLASS	442.38	7.01 TAL	0.00	449
Juminum Cans	45.68	24.66	54.91	12!
errous, Magnetic	15.55	52.92	136.587.16	136.640
fixed Scrap Metal (if not listed)	1,269.90	43.68	656.06	1.96
Ion-Ferrous, Non-Magnetic	1,203.50	1.00	33.08	34
teel Cans		6.60	1.35	
OTAL METAL	1,315.58	128.86	137,332.56	138,777
	-	PER	107,002100	100,77
ardboard	1,556.78	17,867.26	3,135.83	22,559
1 agazines	-	55.52	-	5
Nixed Paper (if not listed)	532.89	255.56	55.70	84
lewspaper & Inserts	-	50.25	-	50
Office Paper	51.36	831.52	16.85	89
Paperboard	-	-		
OTAL PAPER	2,141.03	19,060.11	3,208.38	24,409
	PLA	ASTIC		
IDPE #2	-	17.03	-	1
DPE #4	-	167.42	6.00	17
PET #1	-	101.35	0.30	10
PP #5	-	-	-	
PS #6	-	-	-	
/inyl #3	-	-	-	
Commingled PET & HDPE	-	0.05	339.50	33
Mixed Plastic (if not listed)	324.90	120.58	748.43	1,53
TOTAL PLASTIC	324.90	406.43	1,094.23	1,82
	ORG	ANICS		
Alternative Daily Cover (mulch, compost)	-	MSW Exemption	MSW Exemption	
Food (if recycled into compost)	-	613.02	1.80	61
ard Trimmings (for use as boiler fuel)	-	-	-	
ard Trimmings (if recycled into compost)	12,592.77	25.00	-	12,61
ard Trimmings (if recycled into mulch)	1,363.80	25.00	-	1,388
OTAL ORGANICS	13,956.57	663.02	1.80	14,62
	BANNE	DITEMS		
ppliances	2,969.02	16.21	1.00	2,98
lectronics	358.22	12.41	20.67	39
ead-Acid Batteries (automobiles, trucks,	70.14	356.47	95.16	F
notorcycles)	70.14	350.47	95.16	52
ires (automobiles, trucks, motorcycles)	1,755.09	630.83	-	2,38
Jsed Motor Oil (automobiles, trucks,	267.71	MSW Exemption	MSW Exemption	26
notorcycles)				
OTAL BANNED ITEMS	5,420.18 MISCELL	1,015.92 LANEOUS	116.83	6,55
ntifreeze	29.71	0.60	_	3
arpet		-	_	
Carpet Padding	95.13	_	_	g
Cooking Oil/Grease	41.31	11.23	26.90	7
luorescent Bulbs and CFLs	2.93	24.92	2.16	3
lousehold Hazardous Materials	16.66	27.32	2.10	1
nkjet/Toner Cartridges	10.00	1.110.74	1.29	1,11:
tems Not Listed	35.83	0.75	1.20	3
Mattresses & Box Springs	130.60	0.73	1.20	130
aint	33.81	100.00	-	13
echargeable Batteries	33.61		0.10	13
3	-	5.31		/ 02
extiles (recycled - not donated for reuse)			4,028.10	4,02
sed Oil Filters	12.54	8.62	-	2.00
Vood Packaging (pallets, crates, barrels)	-	959.74	2,010.10	2,96
OTAL MISCELLANEOUS	398.52	2,221.91	6,069.85	8,690
	8,287.48	RECYCLABLES 1,516.62	127.63	
OTAL COMMINGLED RECYCLABLES				9,93

MARION COUNTY

COMMODITY	DECIDENTIAL	COMMERCIAL/	INDUSTRIAL (OFFICE/	TOTAL
COMMODITY	RESIDENTIAL	INSTITUTIONAL	PACKAGING)	TOTAL
	GL	-ASS		
Containers & Packaging - Mixed	-	-	-	
Containers & Packaging - Brown	-	-	-	
Containers & Packaging - Clear	-	-	-	
Containers & Packaging - Green	-	-	-	
Glass from Furniture, Appliances &	_	_	_	
Electronics				
TOTAL GLASS	0.00	0.00	0.00	0.0
Alumainum Cama	MI	ETAL		0.77
Aluminum Cans Ferrous, Magnetic	-	0.72 0.60	-	0.7 0.6
Mixed Scrap Metal (if not listed)	48.41	16.00	-	64.4
Non-Ferrous, Non-Magnetic	40.41	16.00		04
Steel Cans				
TOTAL METAL	48.41	17.32	0.00	65.7
TOTAL METAL		APER	0.00	05.7
Cardboard	21.00	633.31	_	654.3
Magazines	21.00	-		054.5
Mixed Paper (if not listed)	_	0.72	-	0.7
Newspaper & Inserts	_	5.72	_	0.7
Office Paper	_	0.31	_	0.3
Paperboard	_	-	_	0.5
TOTAL PAPER	21.00	634.34	0.00	655.3
		ASTIC	2.50	
HDPE #2	-	0.18	-	0.13
LDPE #4	_	6.84	-	6.8
PET #1	-	-	-	
PP #5	-	-	-	
PS #6	-	-	-	
Vinyl #3	-	-	-	
Commingled PET & HDPE	-	-	-	
Mixed Plastic (if not listed)	-	5.88	-	5.8
TOTAL PLASTIC	0.00	12.90	0.00	12.90
	ORG	ANICS		
Alternative Daily Cover (mulch, compost)	-	MSW Exemption	MSW Exemption	
Food (if recycled into compost)	-	36.69	-	36.6
Yard Trimmings (for use as boiler fuel)	-	-	-	
Yard Trimmings (if recycled into compost)	-	-	-	
Yard Trimmings (if recycled into mulch)	0.00	36.69	0.00	76.6
TOTAL ORGANICS		ED ITEMS	0.00	36.69
Appliances	BANNE	EDITEMS		
Electronics	40.14	-	-	40.1
	40.14	_	-	40.14
Lead-Acid Batteries (automobiles, trucks, motorcycles)	-	48.15	-	48.1
Tires (automobiles, trucks, motorcycles)	312.40	71.28	-	383.6
Used Motor Oil (automobiles, trucks,				
motorcycles)	1.10	MSW Exemption	MSW Exemption	1.10
TOTAL BANNED ITEMS	353.64	119.43	0.00	473.0
	MISCEL	LANEOUS		
Antifreeze	-	39.93	-	39.9
Carpet	-	-	-	
Carpet Padding	-	-	-	
Cooking Oil/Grease	-	0.60	-	0.6
Fluorescent Bulbs and CFLs	-	0.01	-	0.0
Household Hazardous Materials	-	-	-	
nkjet/Toner Cartridges	-	0.03	-	0.0
tems Not Listed	-	0.16	-	0.1
Mattresses & Box Springs	-	-	-	
Paint	-	-	-	
Rechargeable Batteries	-	-	-	
Textiles (recycled - not donated for reuse)	-	-	-	
Jsed Oil Filters	-	4.02	-	4.0
		0.11	_	0.1
Wood Packaging (pallets, crates, barrels)	-	0.11		
	0.00	44.86	0.00	
Wood Packaging (pallets, crates, barrels) TOTAL MISCELLANEOUS			0.00	
Wood Packaging (pallets, crates, barrels)		44.86		44.8 8.4

MARLBORO COUNTY

сомморіту	RESIDENTIAL	COMMERCIAL/	INDUSTRIAL (OFFICE/	TOTAL
СОММОВІТТ		INSTITUTIONAL	PACKAGING)	TOTAL
Santainana (Daalaanina Missa)	GL	LASS		
Containers & Packaging - Mixed	-	-	-	
Containers & Packaging - Brown	-	-	-	
Containers & Packaging - Clear	-	-	-	
Containers & Packaging - Green	-	-	-	
class from Furniture, Appliances &	_	_	_	
Electronics	0.00	2.22	2.22	
OTAL GLASS	0.00	0.00	0.00	0
luminum Como		ETAL		2.
luminum Cans	0.86 303.00	21.46	-	2:
errous, Magnetic	303.00	2,808.80	1.00	3,11
lixed Scrap Metal (if not listed)	-	-	1.89	
Ion-Ferrous, Non-Magnetic	-	-	-	
teel Cans	-	378.23	-	378
OTAL METAL	303.86	3,208.49	1.89	3,514
ardboard	192	APER FOO OZ	22.40	61
	-	589.07	22.48	61
lagazines	00.00	0.10	02.45	
lixed Paper (if not listed)	96.00	0.46	82.46	17
lewspaper & Inserts		-	-	
Office Paper	7.93	6.05	-	1:
Paperboard	-			
OTAL PAPER	103.93	595.58	104.94	804
IDDE #2	PL/	ASTIC		
IDPE #2	-	0.18	-	
DPE #4	-	6.74	-	
PET #1	-	-	-	
PP #5	-	-	-	
PS #6	-	-	-	
/inyl #3	-	-	-	
Commingled PET & HDPE	-	1.65	-	
Mixed Plastic (if not listed)	0.20	5.86	-	(
TOTAL PLASTIC	0.20	14.43	0.00	14
	ORG	ANICS	N4614/ E	
Alternative Daily Cover (mulch, compost)	-	MSW Exemption	MSW Exemption	
food (if recycled into compost)	-	67.71	-	(
(ard Trimmings (for use as boiler fuel)	-	-	-	
(ard Trimmings (if recycled into compost)	-	-	-	
'ard Trimmings (if recycled into mulch)	1,961.00	-	-	1,96
OTAL ORGANICS	1,961.00	67.71	0.00	2,02
	BANN	ED ITEMS		
ppliances			-	
lectronics	2.09	0.16	-	
ead-Acid Batteries (automobiles, trucks,	3.50	54.85	-	5
notorcycles)				
ires (automobiles, trucks, motorcycles)	60.35	13.89	-	7-
Jsed Motor Oil (automobiles, trucks,	2.46	MSW Exemption	MSW Exemption	
OTAL BANNED ITEMS	68.40	68.90	0.00	13'
OTAL BANNED ITEMS		LANEOUS	0.00	13
ntifreeze	-	3.20	_	
arpet	_	5.20	_	
Carpet Padding	_	_	_	
Cooking Oil/Grease		8.50	0.95	
luorescent Bulbs and CFLs	0.12	0.59	0.93	
lousehold Hazardous Materials	0.12	0.59	-	
nkjet/Toner Cartridges	0.25	0.03		
tems Not Listed	4-	0.03	-	4
	4-	0.54	-	4
lattresses & Box Springs	-	-	-	
laint	0.03	-	-	
echargeable Batteries	0.03	-	-	
extiles (recycled - not donated for reuse)			-	
Jsed Oil Filters	0.40	2.26	-	_
Vood Packaging (pallets, crates, barrels)	20.10	19.38	-	3
OTAL MISCELLANEOUS	60.90	34.30	0.95	9
ATAL COLUMNIC ED BERRY		DRECYCLABLES	2.5.1	
OTAL COMMINGLED RECYCLABLES	0.00	0.00	0.00	
OTAL FOR ALL	2,498.29	3,989.41	107.78	6,595

McCORMICK COUNTY

TABLE 9.41: McCormick County		COMMERCIAL/	INDUSTRIAL (OFFICE/	
COMMODITY	RESIDENTIAL	INSTITUTIONAL	PACKAGING)	TOTAL
	C	LASS		
Containers & Packaging - Mixed	-	-	-	
Containers & Packaging - Brown	-	-	-	
Containers & Packaging - Clear Containers & Packaging - Green	-	-	-	
Glass from Furniture, Appliances &	-	-	-	
Electronics	-	-	-	
TOTAL GLASS	0.00	0.00	0.00	0.00
	N	IETAL		
Aluminum Cans	4.95	0.13	-	5.0
Ferrous, Magnetic	161.38	22.28	-	183.6
Mixed Scrap Metal (if not listed)	-	-	-	
Non-Ferrous, Non-Magnetic	-	- F 72	-	F 7
Steel Cans TOTAL METAL	166.33	5.32 27.73	0.00	5.32 194.0 0
TOTAL METAL		APER	0.00	194.00
Cardboard	84.56	178.10	_	262.66
Magazines	-	-	_	232.00
Mixed Paper (if not listed)	57.18	-	-	57.18
Newspaper & Inserts	21.93	-	-	21.93
Office Paper	-	5.86	-	5.86
Paperboard	-	-	-	
TOTAL PAPER	163.67	183.96	0.00	347.63
	Pl	ASTIC		
HDPE #2	-	-	-	
LDPE #4	-	-	-	
PET #1 PP #5	-	-	-	
PS #6	-	_	-	
Vinyl #3				
Commingled PET & HDPE	-	1.65	-	1.65
Mixed Plastic (if not listed)	-	5.14	-	5.14
TOTAL PLASTIC	0.00	6.79	0.00	6.79
	OR	GANICS		
Alternative Daily Cover (mulch, compost)	-	MSW Exemption	MSW Exemption	
Food (if recycled into compost)		-	-	
Yard Trimmings (for use as boiler fuel) Yard Trimmings (if recycled into compost)	-	-	-	
Yard Trimmings (if recycled into compost) Yard Trimmings (if recycled into mulch)		_		
TOTAL ORGANICS	0.00	0.00	0.00	0.00
		IED ITEMS	5.55	0.00
Appliances	-	-	-	
Electronics	4.69	0.16	-	4.85
Lead-Acid Batteries (automobiles, trucks,	0.45	_	_	0.45
motorcycles)				
Tires (automobiles, trucks, motorcycles)	28.90	0.61	-	29.5
Used Motor Oil (automobiles, trucks, motorcycles)	8.54	MSW Exemption	MSW Exemption	8.54
TOTAL BANNED ITEMS	42.58	0.77	0.00	43.35
		LLANEOUS	0.00	10.00
Antifreeze	-	-	-	
Carpet	-	-	-	
Carpet Padding	-	-	-	
Cooking Oil/Grease	-	-	-	
Fluorescent Bulbs and CFLs	-	-	-	
Household Hazardous Materials	-	-	-	
Inkjet/Toner Cartridges	-	0.01	-	0.0
Items Not Listed	-	0.34	-	0.34
Mattresses & Box Springs Paint	-	-	-	
Rechargeable Batteries	-	-	-	
Nection deable parteries	-	_		
		0.04	_	0.14
Textiles (recycled - not donated for reuse)	0.10			0.1-
Textiles (recycled - not donated for reuse) Used Oil Filters	0.10		_	19 4
Used Oil Filters Wood Packaging (pallets, crates, barrels) TOTAL MISCELLANEOUS	0.10 - 0.10	19.41 19.80	0.00	
Textiles (recycled - not donated for reuse) Used Oil Filters Wood Packaging (pallets, crates, barrels)	- 0.10	19.41	0.00	
Textiles (recycled - not donated for reuse) Used Oil Filters Wood Packaging (pallets, crates, barrels)	- 0.10	19.41 19.80 D RECYCLABLES 0.00	0.00	19.4 19.90 0.00 611.73

NEWBERRY COUNTY

сомморіту	RESIDENTIAL	COMMERCIAL/	INDUSTRIAL (OFFICE/	TOTAL
COMMODITI		INSTITUTIONAL	PACKAGING)	TOTAL
Containers ⁹ Dackaging Miyed	116.17	LASS		116.1
Containers & Packaging - Mixed	110.17	-	-	110.1
Containers & Packaging - Brown Containers & Packaging - Clear	-	-	-	
3 3	-	-	-	
Containers & Packaging - Green	-	-	-	
Glass from Furniture, Appliances & Electronics	-	-	-	
TOTAL GLASS	116.17	0.00	0.00	116 1
IOIAL GLASS		ETAL 0.00	0.00	116.11
Aluminum Cans	- M	0.04	-	0.04
Ferrous, Magnetic	_	-	561.00	561.0
Mixed Scrap Metal (if not listed)	579.75	0.85	10.30	590.9
Non-Ferrous, Non-Magnetic	-	-	33.00	33.0
Steel Cans	_	_	33.00	33.3
TOTAL METAL	579.75	0.89	604.30	1,184.9
		APER		-,,,,,
Cardboard	4.54	937.82	682.64	1,625.0
Magazines	-	-	-	
Mixed Paper (if not listed)	-	7.85	-	7.8
Newspaper & Inserts	-	-	-	
Office Paper	-	0.77	-	0.7
Paperboard	-	-	-	
TOTAL PAPER	4.54	946.44	682.64	1,633.6
	PL	ASTIC		
HDPE #2	-	0.26	-	0.2
LDPE #4	-	8.56	-	8.5
PET#1	-	0.03	-	0.0
PP #5	-	-	-	
PS #6	-	-	-	
Vinyl #3	-	-	-	
Commingled PET & HDPE	-	0.05	-	0.0
Mixed Plastic (if not listed)	-	7.35	-	7.3
TOTAL PLASTIC	0.00	16.25	0.00	16.2
	ORG	ANICS		
Alternative Daily Cover (mulch, compost)	-	MSW Exemption	MSW Exemption	F0.0
Food (if recycled into compost)	-	78.22	-	78.2
/ard Trimmings (for use as boiler fuel)	-	-	-	
Yard Trimmings (if recycled into compost)		-	-	/ / 07 0
Yard Trimmings (if recycled into mulch)	4,403.00	78.22	0.00	4,403.0
TOTAL ORGANICS	4,403.00	T8.22	0.00	4,481.2
Appliances	BANN	EDITEMS	-1	
Electronics	98.09	-	-	98.0
			_	
Lead-Acid Batteries (automobiles, trucks, motorcycles)	4.30	44.55	0.15	49.0
Fires (automobiles, trucks, motorcycles)	154.73	37.38	-	192.
Used Motor Oil (automobiles, trucks.				
motorcycles)	39.37	MSW Exemption	MSW Exemption	39.3
TOTAL BANNED ITEMS	296.49	81.93	0.15	378.5
	MISCEL	LANEOUS		
Antifreeze	-	-	-	
Carpet	-	-	-	
Carpet Padding	-	-	-	
	0.07	-	-	0.8
Cooking Oil/Grease	0.84		311.13	311.1
3 .	0.84	-		
Fluorescent Bulbs and CFLs	-	-	-	
Fluorescent Bulbs and CFLs Household Hazardous Materials		0.03	-	0.0
Fluorescent Bulbs and CFLs Household Hazardous Materials nkjet/Toner Cartridges	0.84 - - -	- - 0.03	-	0.0
Cooking Oil/Grease Fluorescent Bulbs and CFLs Household Hazardous Materials Inkjet/Toner Cartridges Items Not Listed Mattresses & Box Springs		- 0.03 -	- - -	0.0
Fluorescent Bulbs and CFLs Household Hazardous Materials nkjet/Toner Cartridges tems Not Listed Mattresses & Box Springs	0.84 - - - -	- 0.03 - -	- - - - 0.28	
Fluorescent Bulbs and CFLs Household Hazardous Materials nkjet/Toner Cartridges tems Not Listed Mattresses & Box Springs	-	0.03 - - - 0.01	- - - 0.28	0.2
Fluorescent Bulbs and CFLs Household Hazardous Materials nkjet/Toner Cartridges tems Not Listed Mattresses & Box Springs Paint Rechargeable Batteries		- - -	- - - 0.28 -	0.2
Fluorescent Bulbs and CFLs Household Hazardous Materials nkjet/Toner Cartridges tems Not Listed Mattresses & Box Springs Paint Rechargeable Batteries Fextiles (recycled – not donated for reuse)	0.84 - - - - - - - 0.96	- - -	- - - 0.28 - -	0.0 0.2 0.c
Fluorescent Bulbs and CFLs Household Hazardous Materials nkjet/Toner Cartridges tems Not Listed Mattresses & Box Springs Paint Rechargeable Batteries Fextiles (recycled - not donated for reuse) Used Oil Filters	-	- - - 0.01	- - - 0.28 - - - 265.57	0.2 0.0
Fluorescent Bulbs and CFLs Household Hazardous Materials nkjet/Toner Cartridges tems Not Listed Mattresses & Box Springs Paint Rechargeable Batteries Fextiles (recycled - not donated for reuse) Used Oil Filters Mood Packaging (pallets, crates, barrels)	-	- - - 0.01	- -	0.2 0.0 2.2
Fluorescent Bulbs and CFLs Household Hazardous Materials nkjet/Toner Cartridges tems Not Listed Mattresses & Box Springs Paint Rechargeable Batteries Fextiles (recycled - not donated for reuse) Used Oil Filters Mood Packaging (pallets, crates, barrels)	- - - - - 0.96 - 1.80	- - 0.01 - 1.25	- - - 265.57	0.2 0.0 2.2 265.5
Fluorescent Bulbs and CFLs Household Hazardous Materials Inkjet/Toner Cartridges Items Not Listed	- - - - - 0.96 - 1.80	- - 0.01 - 1.25 - 1.29	- - - 265.57	0.2 0.0 2.2 265.5

OCONEE COUNTY

сомморіту	RESIDENTIAL	COMMERCIAL/	INDUSTRIAL (OFFICE/	TOTAL
СОММОВПУ		INSTITUTIONAL	PACKAGING)	TOTAL
		.ASS		
Containers & Packaging - Mixed	353.57	-	-	353.5
Containers & Packaging - Brown	-	2.00	-	2.00
Containers & Packaging - Clear	-	1.00	-	1.00
Containers & Packaging - Green	-	1.00	-	1.00
Glass from Furniture, Appliances &	_	-	_	
Electronics TOTAL GLASS	757 57	4.00	0.00	707 5
IOTAL GLASS	353.57	4.00	0.00	357.5
Aluminum Cans	16.75	1.03	0.24	18.03
Ferrous, Magnetic	10.75	14.25	60.00	74.2
Mixed Scrap Metal (if not listed)	1.741.50	9.52	33.77	1,784.7
Non-Ferrous, Non-Magnetic	1,741.50	5.52	33.77	1,704.7
Steel Cans		1.00	_	1.00
TOTAL METAL	1,758.25	25.80	94.01	1,878.0
THE ME IA	-	\PER	3-1.01	1,070.0
Cardboard	1.454.90	1,400.91	39.87	2,895.68
Magazines	_	_	_	
Mixed Paper (if not listed)	587.45	14.12	_	601.5
Newspaper & Inserts	3.54	_	_	3.5
Office Paper	_	0.24	2.37	2.6
Paperboard	_	1.00	_	1.00
TOTAL PAPER	2,045.89	1,416.27	42.24	3,504.40
	PL/	ASTIC		
HDPE #2	_	0.23	-	0.2
LDPE #4	_	8.53	-	8.5
PET #1	_	0.01	0.13	0.1
PP #5	_	-	-	
PS #6	_	-	_	
Vinyl #3	_	-	_	
Commingled PET & HDPE	_	-	-	
Mixed Plastic (if not listed)	_	23.67	-	23.6
TOTAL PLASTIC	0.00	32.44	0.13	32.5
	ORG	ANICS		
Alternative Daily Cover (mulch, compost)	-	MSW Exemption	MSW Exemption	
Food (if recycled into compost)	-	58.85	-	58.8
/ard Trimmings (for use as boiler fuel)	-	0.07	-	0.0
Yard Trimmings (if recycled into compost)		0.02	-	0.0
Yard Trimmings (if recycled into mulch)	3,253.94	0.05	-	3,253.9
TOTAL ORGANICS	3,253.94	58.99	0.00	3,312.9
A 12	1	ED ITEMS		F0.0
Appliances	53.30	16.74	-	70.04
Electronics	-	-	0.64	0.6
Lead-Acid Batteries (automobiles, trucks,		(0.55	0.02	112.2
	63.49	48.75	0.02	
motorcycles)			0.02	/ _{.011}
Tires (automobiles, trucks, motorcycles)	451.81	29.35	-	
Tires (automobiles, trucks, motorcycles) Used Motor Oil (automobiles, trucks,			- MSW Exemption	481.10 268.01
Tires (automobiles, trucks, motorcycles) Used Motor Oil (automobiles, trucks, motorcycles)	451.81 268.02	29.35 MSW Exemption	- MSW Exemption	268.03
Tires (automobiles, trucks, motorcycles) Used Motor Oil (automobiles, trucks, motorcycles)	451.81 268.02 836.62	29.35 MSW Exemption 94.84	-	
Tires (automobiles, trucks, motorcycles) Used Motor Oil (automobiles, trucks, motorcycles) TOTAL BANNED ITEMS	451.81 268.02 836.62 MISCEL	29.35 MSW Exemption	- MSW Exemption	268.0: 932.1 :
Tires (automobiles, trucks, motorcycles) Used Motor Oil (automobiles, trucks, motorcycles) TOTAL BANNED ITEMS Antifreeze	451.81 268.02 836.62	29.35 MSW Exemption 94.84	- MSW Exemption	268.0. 932.1 .
Tires (automobiles, trucks, motorcycles) Used Motor Oil (automobiles, trucks, motorcycles) TOTAL BANNED ITEMS Antifreeze Carpet	451.81 268.02 836.62 MISCEL	29.35 MSW Exemption 94.84	- MSW Exemption	268.0. 932.1 .
Tires (automobiles, trucks, motorcycles) Jsed Motor Oil (automobiles, trucks, motorcycles) FOTAL BANNED ITEMS Antifreeze Carpet Carpet Padding	451.81 268.02 836.62 MISCEL	29.35 MSW Exemption 94.84	- MSW Exemption	268.0 932.1 1.4
Tires (automobiles, trucks, motorcycles) Used Motor Oil (automobiles, trucks, motorcycles) FOTAL BANNED ITEMS Antifreeze Carpet Carpet Padding Cooking Oil/Grease	451.81 268.02 836.62 MISCEL 1.43	29.35 MSW Exemption 94.84 LANEOUS - - - - 2.91	MSW Exemption 0.66	268.0. 932.1 . 1.4 3.5
Tires (automobiles, trucks, motorcycles) Used Motor Oil (automobiles, trucks, motorcycles) FOTAL BANNED ITEMS Antifreeze Carpet Carpet Padding Cooking Oil/Grease Fluorescent Bulbs and CFLs	451.81 268.02 836.62 MISCEL 1.43	29.35 MSW Exemption 94.84 LANEOUS	- MSW Exemption	268.0. 932.1 . 1.4 3.5
Tires (automobiles, trucks, motorcycles) Used Motor Oil (automobiles, trucks, motorcycles) FOTAL BANNED ITEMS Antifreeze Carpet Carpet Padding Cooking Oil/Grease Fluorescent Bulbs and CFLs Household Hazardous Materials	451.81 268.02 836.62 MISCEL 1.43	29.35 MSW Exemption 94.84 LANEOUS 2.91 0.15	- MSW Exemption 0.66	268.0. 932.1: 1.4 3.5 0.4
Tires (automobiles, trucks, motorcycles) Used Motor Oil (automobiles, trucks, motorcycles) FOTAL BANNED ITEMS Antifreeze Carpet Carpet Padding Cooking Oil/Grease Fluorescent Bulbs and CFLs Household Hazardous Materials Inkjet/Toner Cartridges	451.81 268.02 836.62 MISCEL 1.43	29.35 MSW Exemption 94.84 LANEOUS - - - - 2.91	MSW Exemption 0.66	268.0 932.1 1.4 3.5 0.4 0.0
Tires (automobiles, trucks, motorcycles) Used Motor Oil (automobiles, trucks, motorcycles) TOTAL BANNED ITEMS Antifreeze Carpet Carpet Padding Cooking Oil/Grease Fluorescent Bulbs and CFLs Household Hazardous Materials Inkjet/Toner Cartridges	451.81 268.02 836.62 MISCEL 1.43 - 0.65	29.35 MSW Exemption 94.84 LANEOUS 2.91 0.15 - 0.03	- MSW Exemption 0.66	268.03 932.13 1.43 3.55 0.44 0.04
Fires (automobiles, trucks, motorcycles) Jsed Motor Oil (automobiles, trucks, motorcycles) FOTAL BANNED ITEMS Antifreeze Carpet Carpet Padding Cooking Oil/Grease Fluorescent Bulbs and CFLs Household Hazardous Materials nkjet/Toner Cartridges tems Not Listed Mattresses & Box Springs	451.81 268.02 836.62 MISCEL 1.43 - 0.65	29.35 MSW Exemption 94.84 LANEOUS 2.91 0.15 - 0.03	- MSW Exemption 0.66	268.0. 932.1: 1.4 3.5 0.4:
Tires (automobiles, trucks, motorcycles) Used Motor Oil (automobiles, trucks, motorcycles) TOTAL BANNED ITEMS Antifreeze Carpet Carpet Padding Cooking Oil/Grease Fluorescent Bulbs and CFLs Household Hazardous Materials Inkjet/Toner Cartridges Items Not Listed Mattresses & Box Springs Paint	451.81 268.02 836.62 MISCEL 1.43 - 0.65	29.35 MSW Exemption 94.84 LANEOUS 2.91 0.15 - 0.03	- MSW Exemption 0.66	268.0 932.1 1.4 3.5 0.4 0.0 72.5
Tires (automobiles, trucks, motorcycles) Used Motor Oil (automobiles, trucks, motorcycles) FOTAL BANNED ITEMS Antifreeze Carpet Carpet Padding Cooking Oil/Grease Fluorescent Bulbs and CFLs Household Hazardous Materials Inkjet/Toner Cartridges tems Not Listed Mattresses & Box Springs Paint Rechargeable Batteries	451.81 268.02 836.62 MISCEL 1.43 - - 0.65 - - - 24.16	29.35 MSW Exemption 94.84 LANEOUS 2.91 0.15 - 0.03 16.44	- MSW Exemption 0.66	268.0 932.1 1.4 3.5 0.4 0.0 72.5
Tires (automobiles, trucks, motorcycles) Used Motor Oil (automobiles, trucks, motorcycles) FOTAL BANNED ITEMS Antifreeze Carpet Carpet Padding Cooking Oil/Grease Fluorescent Bulbs and CFLs Household Hazardous Materials Inkjet/Toner Cartridges Items Not Listed Mattresses & Box Springs Paint Rechargeable Batteries Textiles (recycled – not donated for reuse)	451.81 268.02 836.62 MISCEL 1.43 - - 0.65 - - - 24.16 - - 127.00	29.35 MSW Exemption 94.84 LANEOUS 2.91 0.15 - 0.03 16.44 0.12	- MSW Exemption 0.66	268.0; 932.1; 1.4; 3.5; 0.4; 0.0; 72.5; 0.1; 127.0;
Tires (automobiles, trucks, motorcycles) Used Motor Oil (automobiles, trucks, motorcycles) TOTAL BANNED ITEMS Antifreeze Carpet Carpet Padding Cooking Oil/Grease Fluorescent Bulbs and CFLs Household Hazardous Materials Inkjet/Toner Cartridges Items Not Listed Mattresses & Box Springs Paint Rechargeable Batteries Textiles (recycled - not donated for reuse) Used Oil Filters	451.81 268.02 836.62 MISCEL 1.43 - - 0.65 - - - 24.16	29.35 MSW Exemption 94.84 LANEOUS 2.91 0.15 - 0.03 16.44 - 0.12 - 3.65	- MSW Exemption 0.66	268.0; 932.1; 1.4; 3.5; 0.4; 0.0; 72.5; 0.1; 127.0; 29.0;
Tires (automobiles, trucks, motorcycles) Used Motor Oil (automobiles, trucks, motorcycles) TOTAL BANNED ITEMS Antifreeze Carpet Carpet Padding Cooking Oil/Grease Fluorescent Bulbs and CFLs Household Hazardous Materials Inkjet/Toner Cartridges Items Not Listed Mattresses & Box Springs Paint Rechargeable Batteries Textiles (recycled – not donated for reuse) Used Oil Filters Wood Packaging (pallets, crates, barrels)	451.81 268.02 836.62 MISCEL 1.43 - 0.65 - - 24.16 - 127.00 25.40	29.35 MSW Exemption 94.84 LANEOUS - 2.91 0.15 - 0.03 16.44 - 0.12 - 3.65 126.48	- MSW Exemption 0.66	268.03 932.1: 1.4: 3.5: 0.4: 0.0: 72.5: 0.1: 127.00 29.0: 167.7:
Tires (automobiles, trucks, motorcycles) Used Motor Oil (automobiles, trucks, motorcycles) TOTAL BANNED ITEMS Antifreeze Carpet Carpet Padding Cooking Oil/Grease Fluorescent Bulbs and CFLs Household Hazardous Materials Inkjet/Toner Cartridges Items Not Listed Mattresses & Box Springs Paint Rechargeable Batteries Textiles (recycled – not donated for reuse) Used Oil Filters Wood Packaging (pallets, crates, barrels)	451.81 268.02 836.62 MISCEL 1.43 - - 0.65 - - 24.16 - - 127.00 25.40	29.35 MSW Exemption 94.84 LANEOUS 2.91 0.15 - 0.03 16.44 - 0.12 - 3.65 126.48 149.78	- MSW Exemption 0.66	268.0 932.1 1.4 3.5 0.4 0.0 72.5 0.1 127.0 29.0 167.7
Tires (automobiles, trucks, motorcycles)	451.81 268.02 836.62 MISCEL 1.43 - - 0.65 - - 24.16 - - 127.00 25.40	29.35 MSW Exemption 94.84 LANEOUS - 2.91 0.15 - 0.03 16.44 - 0.12 - 3.65 126.48	- MSW Exemption 0.66	268.0; 932.1; 1.4; 3.5; 0.4; 0.0; 72.5; 0.1; 127.0; 29.0;

ORANGEBURG COUNTY

		COMMERCIAL/	INDUSTRIAL (OFFICE/	
COMMODITY	RESIDENTIAL	INSTITUTIONAL	PACKAGING)	TOTAL
	G	LASS		
Containers & Packaging - Mixed	-	-	_	
Containers & Packaging - Brown	_	_	-	
Containers & Packaging - Clear	_	_	_	
Containers & Packaging - Green	_	-	_	
Class from Furniture, Appliances &				
Electronics	-	_	-	
OTAL GLASS	0.00	0.00	0.00	0.
	М	ETAL		
luminum Cans	_	9.29	0.96	10
errous, Magnetic	_	_	90.52	90
Mixed Scrap Metal (if not listed)	1,728.57	0.87	12.21	1,741
Ion-Ferrous, Non-Magnetic	_	_	46.95	46
Steel Cans	-	_	9.80	9
OTAL METAL	1,728.57	10.16	160.44	1,899
	P/	APER		
ardboard	_	2,608.12	1,060.64	3,668
lagazines	_	0.01	0.23	C
1ixed Paper (if not listed)	-	3.23	89.73	92
lewspaper & Inserts	_	0.01	0.20	(
Office Paper	-	13.73	10.74	24
Paperboard	_	_	0.11	
OTAL PAPER	0.00	2,625.10	1,161.65	3,786
	PL	ASTIC		
IDPE #2	-	0.35	0.59	C
DPE #4	-	-	_	
PET #1	_	_	0.48	C
PP #5	-	-	-	
PS #6	_	_	-	
/inyl #3	-	_	_	
Commingled PET & HDPE	_	_	6.54	6
Mixed Plastic (if not listed)	_	7.83	_	7
TOTAL PLASTIC	0.00	8.18	7.61	15
	ORC	GANICS		
Alternative Daily Cover (mulch, compost)	-	MSW Exemption	MSW Exemption	
food (if recycled into compost)	-	114.93	-	114
'ard Trimmings (for use as boiler fuel)	_	0.07	_	C
(ard Trimmings (if recycled into compost)	-	0.02	_	C
(ard Trimmings (if recycled into mulch)	_	0.05	_	C
OTAL ORGANICS	0.00	115.07	0.00	115
	BANN	ED ITEMS		
ppliances	_	0.03	_	(
lectronics	674.60	2.90	3.19	680
ead-Acid Batteries (automobiles, trucks,		06.39	7.52	107
notorcycles)	_	96.28	7.52	103
ires (automobiles, trucks, motorcycles)	447.73	18.33	_	466
Jsed Motor Oil (automobiles, trucks,	97.50	MSW Exemption	MSW Exemption	97
notorcycles)		-	-	
OTAL BANNED ITEMS	1,219.83	117.54	10.71	1,348
+ i f	MISCEL	LANEOUS 8.06		
Intifreeze	_	8.06	_	8
Carpet	-	-	-	
Carpet Padding	-	- 0.11	-	
Cooking Oil/Grease	-	2.11	7.05	
luorescent Bulbs and CFLs	-	4.23	1.91	
lousehold Hazardous Materials	-		-	
nkjet/Toner Cartridges	-	0.55	1.05	
ems Not Listed	-	2,391.51	2,423.69	4,815
lattresses & Box Springs	-	-	-	
aint	-	-	-	
echargeable Batteries	-	0.52	-	(
extiles (recycled - not donated for reuse)	-	-	-	
Jsed Oil Filters	1.08	1.27	_	:
Vood Packaging (pallets, crates, barrels)	-	-	52.50	52
OTAL MISCELLANEOUS	1.08	2,408.25	2,479.15	4,888
		D RECYCLABLES		
OTAL COMMINGLED RECYCLABLES	0.00	3,381.15	0.00	3,38
OTAL FOR ALL	2,949.48	8,665.45	3,819.56	15,434

PICKENS COUNTY

сомморіту	RESIDENTIAL	COMMERCIAL/	INDUSTRIAL (OFFICE/	TOTAL
СОММОВПТ		INSTITUTIONAL	PACKAGING)	TOTAL
Containers & Dackaging Miyed	GL	. ASS 16.73		16.7
Containers & Packaging - Mixed	70.76	16.75	-	70.7
Containers & Packaging - Brown Containers & Packaging - Clear	153.84	-	-	153.8
Containers & Packaging - Creen	80.55	-	_	80.5
0 0	80.55	-	-	80.5
Glass from Furniture, Appliances & Electronics	-	-	-	
TOTAL GLASS	305.15	16.73	0.00	321.8
TOTAL GLASS		TAL	0.00	521.00
Aluminum Cans	-	3.55	-	3.5
Ferrous, Magnetic	-	73.48	-	73.4
Mixed Scrap Metal (if not listed)	30,361.07	3.34	8.50	30,372.9
Non-Ferrous, Non-Magnetic	-	-	-	
Steel Cans	-	-	-	
TOTAL METAL	30,361.07	80.37	8.50	30,449.94
	PA	PER		
Cardboard	1,715.10	2,935.10	140.84	4,791.04
Magazines	-	-	-	
Mixed Paper (if not listed)	316.11	385.53	-	701.6
Newspaper & Inserts	-	-	-	
Office Paper	-	1.06	19.45	20.5
Paperboard	-	-	-	
TOTAL PAPER	2,031.21	3,321.69	160.29	5,513.19
	PLA	ASTIC		
HDPE #2	-	2.51	-	2.5
LDPE #4	-	6.77	-	6.7
PET #1	-	0.01	-	0.0
PP #5	-	-	-	
PS #6	-	-	-	
Vinyl #3	-	-	-	
Commingled PET & HDPE Mixed Plastic (if not listed)	-	21.89	-	21.00
TOTAL PLASTIC	0.00	31.18	0.00	21.89 31.1 8
TOTAL PLASTIC		ANICS	0.00	51.10
Alternative Daily Cover (mulch, compost)	1,200.00	MSW Exemption	MSW Exemption	1,200.00
Food (if recycled into compost)	-	729.05	0.83	729.8
Yard Trimmings (for use as boiler fuel)	-	0.07	-	0.0
Yard Trimmings (if recycled into compost)	_	908.34	-	908.3
Yard Trimmings (if recycled into mulch)	163.00	0.05	-	163.0
TOTAL ORGANICS	1,363.00	1,637.51	0.83	3,001.34
	BANNE	DITEMS		
Appliances	-	15.74	-	15.74
Electronics	-	3.64	-	3.64
Lead-Acid Batteries (automobiles, trucks,	19.03	569.26	0.18	588.4'
motorcycles)	19.03		0.10	
Tires (automobiles, trucks, motorcycles)	-	64.13	-	64.13
Used Motor Oil (automobiles, trucks,	_	MSW Exemption	MSW Exemption	
motorcycles)				
	19.03	652.77	0.18	671.98
TOTAL BANNED ITEMS		652.77 LANEOUS		
TOTAL BANNED ITEMS Antifreeze		652.77		
TOTAL BANNED ITEMS Antifreeze Carpet		652.77 LANEOUS		
Antifreeze Carpet Carpet Padding		652.77 LANEOUS 0.90		0.90
Antifreeze Carpet Carpet Padding Cooking Oil/Grease		652.77 LANEOUS 0.90 - - 11.17	0.18 - - -	0.90
Antifreeze Carpet Carpet Padding Cooking Oil/Grease Fluorescent Bulbs and CFLs		652.77 LANEOUS 0.90		0.90
Antifreeze Carpet Carpet Padding Cooking Oil/Grease Fluorescent Bulbs and CFLs Household Hazardous Materials		652.77 LANEOUS 0.90 11.17 3.10	0.18 - - - - 0.19	0.90 11.1 3.2
Antifreeze Carpet Carpet Padding Cooking Oil/Grease Fluorescent Bulbs and CFLs Household Hazardous Materials Inkjet/Toner Cartridges		652.77 LANEOUS 0.90 11.17 3.10 - 0.09	0.18 - - - 0.19 - 0.06	0.90 11.1 3.2 0.1
Antifreeze Carpet Carpet Padding Cooking Oil/Grease Fluorescent Bulbs and CFLs Household Hazardous Materials Inkjet/Toner Cartridges tems Not Listed		652.77 LANEOUS 0.90 11.17 3.10	0.18 - - - - 0.19	0.90 11.1' 3.2' 0.1'
Antifreeze Carpet Carpet Padding Cooking Oil/Grease Fluorescent Bulbs and CFLs Household Hazardous Materials Inkjet/Toner Cartridges Items Not Listed Mattresses & Box Springs		652.77 LANEOUS 0.90 11.17 3.10 - 0.09	0.18 - - - 0.19 - 0.06	0.90 11.1' 3.2' 0.1'
Antifreeze Carpet Carpet Padding Cooking Oil/Grease Fluorescent Bulbs and CFLs Household Hazardous Materials nkjet/Toner Cartridges tems Not Listed Mattresses & Box Springs Paint		652.77 LANEOUS 0.90 11.17 3.10 - 0.09 106.96	0.18 - - - 0.19 - 0.06 2.33 -	0.90 11.1 3.2' 0.1 109.2'
Antifreeze Carpet Carpet Padding Cooking Oil/Grease Fluorescent Bulbs and CFLs Household Hazardous Materials nkjet/Toner Cartridges tems Not Listed Mattresses & Box Springs Paint Rechargeable Batteries		652.77 LANEOUS 0.90 11.17 3.10 - 0.09	0.18 - - - 0.19 - 0.06	0.90 11.1 3.2' 0.1 109.2'
Antifreeze Carpet Carpet Padding Cooking Oil/Crease Fluorescent Bulbs and CFLs Household Hazardous Materials nkjet/Toner Cartridges teems Not Listed Mattresses & Box Springs Paint Rechargeable Batteries Textiles (recycled – not donated for reuse)		652.77 LANEOUS 0.90 11.17 3.10 - 0.09 106.96 0.55	0.18 - - - 0.19 - 0.06 2.33 -	0.90 11.1' 3.2' 0.1' 109.2' 0.56
Antifreeze Carpet Carpet Padding Cooking Oil/Grease Fluorescent Bulbs and CFLs Household Hazardous Materials Inkjet/Toner Cartridges Items Not Listed Mattresses & Box Springs Paint Rechargeable Batteries Textiles (recycled - not donated for reuse) Used Oil Filters		652.77 LANEOUS 0.90 11.17 3.10 - 0.09 106.96 0.55 - 1.99	0.18 0.19 - 0.06 2.33 0.03	0.90 11.1' 3.2' 0.1' 109.2' 0.58
Antifreeze Carpet Carpet Padding Cooking Oil/Grease Fluorescent Bulbs and CFLs Household Hazardous Materials Inkjet/Toner Cartridges Items Not Listed Mattresses & Box Springs Paint Rechargeable Batteries Textiles (recycled – not donated for reuse) Used Oil Filters Wood Packaging (pallets, crates, barrels)		652.77 LANEOUS 0.90 111.17 3.10 - 0.09 106.96 0.55 - 1.99 187.90	0.18	0.90 11.17 3.29 0.19 109.29 0.58 1.99 300.20
Antifreeze Carpet Carpet Padding Cooking Oil/Grease Fluorescent Bulbs and CFLs Household Hazardous Materials Inkjet/Toner Cartridges Items Not Listed Mattresses & Box Springs Paint Rechargeable Batteries Textiles (recycled – not donated for reuse) Used Oil Filters Wood Packaging (pallets, crates, barrels)	MISCELI	652.77 LANEOUS 0.90	0.18 0.19 - 0.06 2.33 0.03	0.90 11.1' 3.2' 0.1! 109.2' 0.58 1.99 300.20
TOTAL BANNED ITEMS Antifreeze Carpet	MISCELI	652.77 LANEOUS 0.90 111.17 3.10 - 0.09 106.96 0.55 - 1.99 187.90	0.18	0.90 11.1; 3.29 0.1; 109.29 0.58 1.99 300.20 427.5;

RICHLAND COUNTY

COMMODITY	DECIDENTAL	COMMERCIAL/	INDUSTRIAL (OFFICE/	TOTAL
COMMODITY	RESIDENTIAL	INSTITUTIONAL	PACKAGING)	TOTAL
Containers & Packaging - Mixed	GL 32.52	ASS 1.00	0.08	33.
Containers & Packaging - Brown	32.32	1.00	0.08	55.
Containers & Packaging - Blown	-	-	-	
Containers & Packaging - Creen	_			
0 0	-	-	-	
Glass from Furniture, Appliances & Electronics	-	-	-	
TOTAL GLASS	32.52	1.00	0.08	33.
	ME	TAL		
Aluminum Cans	-	3.74	47.24	50.
Ferrous, Magnetic	-	25.94	10,558.57	10,584
Mixed Scrap Metal (if not listed)	1,539.37	95.27	0.12	1,634
Non-Ferrous, Non-Magnetic	_	-	-	
Steel Cans		5.95		5.
TOTAL METAL	1,539.37	130.90 PER	10,605.93	12,276.
Cardboard	172.77	10,240.49	25.39	10.438.
Magazines	1/2.//	10,240.49	23.39	10,436.
Mixed Paper (if not listed)	_	236.14	0.12	236.
Newspaper & Inserts	_	250.14	-	250.
Office Paper	_	523.03	0.29	523.
Paperboard	_	323.03	0.23	323.
TOTAL PAPER	172.77	10,999.66	25.80	11.198.
TO THE TAIL IN		STIC	25.00	11,150.
HDPE #2	_	2.33	_	2.
LDPE #4	_	-	-	
PET#1	_	0.16	_	0
PP #5	_	-	_	
PS #6	_	_	-	
/inyl #3	_	-	_	
Commingled PET & HDPE	_	2.90	0.14	3.
Mixed Plastic (if not listed)	81.59	107.76	2.75	192
TOTAL PLASTIC	81.59	113.15	2.89	197.
Alta-matina Daile Carray (mandala assessant)	ORG	ANICS	MCW Francisco	
Alternative Daily Cover (mulch, compost)	-	MSW Exemption	MSW Exemption	000
Food (if recycled into compost)	-	829.29	-	829.
/ard Trimmings (for use as boiler fuel)	2.925.75	0.07 0.02	-	0. 2,925
Yard Trimmings (if recycled into compost)	2,782.70	205.32	-	2,988.
Yard Trimmings (if recycled into mulch) FOTAL ORGANICS	5,708.45	1,034.70	0.00	
TOTAL ORGANICS		D ITEMS	0.00	6,743
Appliances	BANNE -	47.19	_	47
Electronics	636.87	142.84	2.46	782
Lead-Acid Batteries (automobiles, trucks,				
motorcycles)	10.76	389.91	0.19	400.
Tires (automobiles, trucks, motorcycles)	1,103.80	617.89	_	1,721.
Used Motor Oil (automobiles, trucks,	119.10	MSW Exemption	MSW Exemption	119
motorcycles)		'		
OTAL BANNED ITEMS	1,870.53	1,197.83 LANEOUS	2.65	3,071.
Antifreeze	77.15	4.51	_	81.
Carpet	77.13	0.02	_	0.
Carpet Padding	22.12	-	_	22
Cooking Oil/Grease	21.94	53.35		75.
Fluorescent Bulbs and CFLs	1.35	7.52	0.01	8.
Household Hazardous Materials	16.30	-	3.61	16.
nkjet/Toner Cartridges		8.37	_	8
tems Not Listed	_	6.34	0.37	6
Mattresses & Box Springs	275.74	3.33	-	279.
Paint	67.42	21.54	_	88.
Rechargeable Batteries	-	2.00	-	2.
Textiles (recycled - not donated for reuse)	_	_	_	
Jsed Oil Filters	4.11	6.81	1.60	12
Nood Packaging (pallets, crates, barrels)	_	671.57	0.30	671.
TOTAL MISCELLANEOUS	486.13	785.36	2.28	1,273.
	COMMINGLED	RECYCLABLES		
TOTAL COMMINGLED RECYCLABLES	15,732.30	348.51	0.00	16,080
TOTAL FOR ALL	25,623.66	14,611.11	10,639.63	50,874.4

SALUDA COUNTY

COMMODITY	RESIDENTIAL	COMMERCIAL/ INSTITUTIONAL	INDUSTRIAL (OFFICE/	TOTAL
	GLA	ASS	PACKAGING)	
ontainers & Packaging - Mixed	-	-	-	
ontainers & Packaging - Brown	-	-	-	
ontainers & Packaging - Clear	-	-	-	
ontainers & Packaging - Green	-	-	-	
lass from Furniture, Appliances &	_	_	_	
lectronics				
OTAL GLASS	0.00	0.00 TAL	0.00	0.0
luminum Cans	6.22	IAL	-	6.
errous, Magnetic	350.07	_	_	350.
lixed Scrap Metal (if not listed)	-	-	-	550.
Ion-Ferrous, Non-Magnetic	-	-	-	
teel Cans	-	-	-	
OTAL METAL	356.29	0.00	0.00	356.
		PER		
ardboard	128.56	177.05	-	305
// / Agazines	-	-	-	
/lixed Paper (if not listed)	51.69	-	-	51.
lewspaper & Inserts Office Paper	5.84	-	-	5.
Paperboard				
OTAL PAPER	186.09	177.05	0.00	363
OTAL PAPER		STIC	0.00	303
IDPE #2	-	-	-	
DPE #4	-	-	-	
PET #1	-	-	-	
P #5	-	-	-	
S #6	-	-	-	
'inyl #3	-	-	-	
Commingled PET & HDPE	-	-	-	
Mixed Plastic (if not listed)	-	1.29	-	1.
OTAL PLASTIC	0.00	1.29 ANICS	0.00	1.3
Alternative Daily Cover (mulch, compost)	- SRG2	MSW Exemption	MSW Exemption	
ood (if recycled into compost)	-	-	-	
ard Trimmings (for use as boiler fuel)	-	-	-	
ard Trimmings (if recycled into compost)	-	-	-	
ard Trimmings (if recycled into mulch)	-	-	-	
OTAL ORGANICS	0.00	0.00	0.00	0.0
	BANNE	DITEMS		
ppliances		-	-	_
lectronics	5.25	-	-	5.
ead-Acid Batteries (automobiles, trucks, notorcycles)	0.40	-	-	0.
ires (automobiles, trucks, motorcycles)	108.14		_	108
Jsed Motor Oil (automobiles, trucks,		MCM/E	MCM/E	
notorcycles)	18.62	MSW Exemption	MSW Exemption	18.
OTAL BANNED ITEMS	132.41	0.00	0.00	132
	MISCELL	ANEOUS		
ntifreeze	-	-	-	
arpet	-	1.15	-	1
1 B 1 P	_	_	-	
ooking Oil/Grease	-	-	-	
ooking Oil/Grease luorescent Bulbs and CFLs	-	-	-	
ooking Oil/Grease luorescent Bulbs and CFLs ousehold Hazardous Materials		- - - 0.04	-	0
ooking Oil/Grease uorescent Bulbs and CFLs ousehold Hazardous Materials ıkjet/Toner Cartridges	:	- - - 0.04 2.25	-	
ooking Oil/Grease luorescent Bulbs and CFLs ousehold Hazardous Materials okjet/Toner Cartridges ems Not Listed	-	- - 0.04 2.25	-	0. 2
ooking Oil/Grease uorescent Bulbs and CFLs ousehold Hazardous Materials ukjet/Toner Cartridges ems Not Listed lattresses & Box Springs	-		-	
ooking Oil/Grease luorescent Bulbs and CFLs ousehold Hazardous Materials hkjet/Toner Cartridges ems Not Listed lattresses & Box Springs aint	-		-	
ooking Oil/Grease uorescent Bulbs and CFLs ousehold Hazardous Materials skjet/Toner Cartridges ems Not Listed lattresses & Box Springs aint echargeable Batteries	-		-	
ooking Oil/Grease luorescent Bulbs and CFLs ousehold Hazardous Materials nkjet/Toner Cartridges ems Not Listed lattresses & Box Springs aint echargeable Batteries extiles (recycled - not donated for reuse)			-	
ooking Oil/Grease luorescent Bulbs and CFLs ousehold Hazardous Materials nkjet/Toner Cartridges ems Not Listed lattresses & Box Springs aint echargeable Batteries extiles (recycled - not donated for reuse) sed Oil Filters			-	
ooking Oil/Grease luorescent Bulbs and CFLs ousehold Hazardous Materials nkjet/Toner Cartridges ems Not Listed lattresses & Box Springs aint echargeable Batteries extiles (recycled - not donated for reuse) sed Oil Filters /ood Packaging (pallets, crates, barrels)	- - - - - - - - - - -	2.25 - - - - - - 3.44	- - - - - - - - - - 0.00	
arpet Padding ooking Oil/Crease luorescent Bulbs and CFLs lousehold Hazardous Materials nkjet/Toner Cartridges ems Not Listed lattresses & Box Springs aint echargeable Batteries extiles (recycled - not donated for reuse) sed Oil Filters //ood Packaging (pallets, crates, barrels) OTAL MISCELLANEOUS OTAL COMMINGLED RECYCLABLES		2.25 - - - - - -		2

SPARTANBURG COUNTY

		COMMERCIAL/	INDUSTRIAL (OFFICE/	
COMMODITY	RESIDENTIAL	INSTITUTIONAL	PACKAGING)	TOTAL
Containers & Dealessing, Miyed	GL.	ASS	0.00	0.4
Containers & Packaging - Mixed	-	-	0.08	0.0
Containers & Packaging - Brown	-	-	-	
Containers & Packaging - Clear	-	-	-	
Containers & Packaging - Green	-	-	-	
Glass from Furniture, Appliances &	_	-	_	
Electronics FOTAL GLASS	0.00	0.00	0.08	0.0
OTAL GLASS		TAL	0.00	0.0
Aluminum Cans	-	21.24	255.69	276.
Ferrous, Magnetic	-	4,850.28	67,310.02	72,160.
Mixed Scrap Metal (if not listed)	2,929.80	9,177.04	63.40	12,170.
Non-Ferrous, Non-Magnetic	-	895.08	-	895.0
Steel Cans	-	5.37	82.75	88
OTAL METAL	2,929.80	14,949.01	67,711.86	85,590.
	PA	PER	10100 50	77.00/
Cardboard	-	21,103.83	12,180.58	33,284
Magazines		- 100 57	-	/ 000
Mixed Paper (if not listed)	2,873.76	2,102.73	0.12	4,976
Newspaper & Inserts	-			
Office Paper	-	1,064.47	56.29	1,120.
Paperboard	2 007 00	2/ 201 07	12 275 00	70 701
TOTAL PAPER	2,873.76	24,271.03 ASTIC	12,236.99	39,381.
HDPE #2	PLA	98.32	-1	98.
LDPE #4		332.07		332.0
PET #1	_	1.69	_	1.
PP #5		1.03	162.00	162.0
PS #6	_	_	102.00	102.0
/inyl #3	_	_	_	
Commingled PET & HDPE	_	1.65	0.14	1.
Mixed Plastic (if not listed)	_	39.00	1.920.23	1,959.
TOTAL PLASTIC	0.00	472.73	2,082.37	2,555.
	ORG	ANICS		
Alternative Daily Cover (mulch, compost)	-	MSW Exemption	MSW Exemption	
Food (if recycled into compost)	-	803.11	-	803
/ard Trimmings (for use as boiler fuel)	-	-	-	
/ard Trimmings (if recycled into compost)	-	-	-	
/ard Trimmings (if recycled into mulch)	4,268.30	104.52	-	4,372.
TOTAL ORGANICS	4,268.30	907.63	0.00	5,175.
	BANNE	DITEMS		F10
Appliances	277.01	510.45 55.48	-	510.
Electronics	237.01	55.48	17.45	309.
.ead-Acid Batteries (automobiles, trucks, motorcycles)	49.30	826.36	180.23	1,055.
Fires (automobiles, trucks, motorcycles)	1,262.07	364.63	88.00	1,714.
Jsed Motor Oil (automobiles, trucks,				
notorcycles)	211.52	MSW Exemption	MSW Exemption	211.
OTAL BANNED ITEMS	1,759.90	1,756.92	285.68	3,802.
		LANEOUS	0.00	17
Antifreeze	3.69	0.53	9.00	13.:
Carpet	-	0.02	-	0.
Carpet Padding	20.10	- 500	-	7.0
Cooking Oil/Grease	28.16	7.89	-	36.
Fluorescent Bulbs and CFLs	-	7.07	-	7.
Household Hazardous Materials	-	-	0.10	_
nkjet/Toner Cartridges	-	0.64	0.10	0.
tems Not Listed	-	1,739.90	359.29	2,099
Mattresses & Box Springs	-	-	-	
Paint	-	10.00	10-	10
Rechargeable Batteries	-	17.85	2.01	19.
Textiles (recycled - not donated for reuse)	2.50	0.27	0.01	0.
Jsed Oil Filters	2.56	7.44	0.01	10.
Nood Packaging (pallets, crates, barrels)		410.15	8,033.30 8,503.71	8,443. 10,729.
TOTAL MISCELL ANEOUS				
TOTAL MISCELLANEOUS	34.41	2,191.76	0,303.71	10,723.
FOTAL MISCELLANEOUS FOTAL COMMINGLED RECYCLABLES		2,191.76 RECYCLABLES 3,661.08	0.00	5,471.

SUMTER COUNTY

COMMODITY	DECIDENTIAL	COMMERCIAL/	INDUSTRIAL (OFFICE/	TOTAL
COMMODITY	RESIDENTIAL	INSTITUTIONAL	PACKAGING)	TOTAL
Santainana () Dankaninan Missal		LASS		17.7
Containers & Packaging - Mixed	13.33	-	-	13.3
Containers & Packaging - Brown	-	-	-	
Containers & Packaging - Clear	-	-	-	
Containers & Packaging - Green	-	-	-	
Glass from Furniture, Appliances &	-	-	-	
Electronics TOTAL GLASS	17 77	0.00	0.00	17.7
IOTAL GLASS	13.33	0.00 ETAL	0.00	13.3
Aluminum Cans	7.70	0.23	-1	7.9
Ferrous, Magnetic	7.70	22.28	_	22.2
Mixed Scrap Metal (if not listed)	8.297.50	17.46	589.00	8,903.9
Non-Ferrous, Non-Magnetic	5,237.30	17.40	303.00	0,505.5
Steel Cans	1.55	5.32	_	6.8
TOTAL METAL	8,306.75	45.29	589.00	8,941.0
		APER	333.33	0,0 1110
Cardboard	3,171.96	2.191.98	63.00	5,426.9
Magazines	-	_,	-	2,1200
Mixed Paper (if not listed)	1,396.00	4.11	-	1,400.1
Newspaper & Inserts	3.84	-	-	3.8
Office Paper	3.53	6.69	-	10.2
Paperboard	-	-	-	
TOTAL PAPER	4,575.33	2,202.78	63.00	6,841.1
	PL.	ASTIC		
HDPE #2	4.69	0.83	-	5.5
LDPE #4	-	-	-	
PET #1	8.01	0.05	-	8.0
PP #5	-	-	-	
PS #6	-	-	-	
Vinyl #3	-	-	-	
Commingled PET & HDPE	-	1.65	-	1.6
Mixed Plastic (if not listed)	-	20.15	-	20.1
TOTAL PLASTIC	12.70	22.68	0.00	35.38
		GANICS		
Alternative Daily Cover (mulch, compost)	2,642.60	MSW Exemption	MSW Exemption	2,642.6
Food (if recycled into compost)		257.71	-	257.7
Yard Trimmings (for use as boiler fuel)	918.31	-	-	918.3
Yard Trimmings (if recycled into compost)	1172 50	-	-	1170 5
(ard Trimmings (if recycled into mulch)	1,132.50	-	-	1,132.5
TOTAL ORGANICS	4,693.41	257.71	0.00	4,951.1
Ampliances	1	ED ITEMS		1.520.5
Appliances Electronics	1,528.50	0.35	0.70	1,528.5
	219.62	0.35	0.70	220.6
Lead-Acid Batteries (automobiles, trucks, motorcycles)	2.27	94.23	-	96.5
Fires (automobiles, trucks, motorcycles)	482.56	54.65	_	537.2
Used Motor Oil (automobiles, trucks,				
motorcycles)	86.58	MSW Exemption	MSW Exemption	86.5
TOTAL BANNED ITEMS	2,319.53	149.23	0.70	2,469.4
		LANEOUS		
		LANEOUS 8.06	-	8.0
Antifreeze		LANEOUS 8.06	-	8.0
Antifreeze Carpet			-	8.0
Antifreeze Carpet Carpet Padding		8.06 - -	-	
Antifreeze Carpet Carpet Padding Cooking Oil/Grease	MISCEL - - - - 2.80		- - - 0.20	4.5
Antifreeze Carpet Carpet Padding Cooking Oil/Grease Fluorescent Bulbs and CFLs	MISCEL - - -	8.06 - -	- - - 0.20	4.5
Antifreeze Carpet Carpet Padding Cooking Oil/Grease Fluorescent Bulbs and CFLs Household Hazardous Materials	MISCEL - - - - 2.80	8.06 - - 1.74 - -	- - - 0.20	4.5 5.0
Antifreeze Carpet Carpet Padding Cooking Oil/Grease Fluorescent Bulbs and CFLs Household Hazardous Materials nkjet/Toner Cartridges	MISCEL - - - - 2.80	8.06 - -	- - 0.20 - 294.00	4.5 5.0 0.0
Antifreeze Carpet Carpet Padding Cooking Oil/Grease Fluorescent Bulbs and CFLs Household Hazardous Materials nkjet/Toner Cartridges tems Not Listed	MISCEL - - - - 2.80	8.06 - - 1.74 - - 0.06	-	4.5 5.0 0.0
Antifreeze Carpet Carpet Padding Cooking Oil/Grease Fluorescent Bulbs and CFLs Household Hazardous Materials nkjet/Toner Cartridges tems Not Listed Mattresses & Box Springs	MISCEL - - - - 2.80	8.06 - - 1.74 - - 0.06	-	4.5 5.0 0.0 309.1
Antifreeze Carpet Carpet Padding Cooking Oil/Grease Fluorescent Bulbs and CFLs Household Hazardous Materials nkjet/Toner Cartridges tems Not Listed Mattresses & Box Springs	MISCEL - - - - 2.80	8.06 - 1.74 - 0.06 15.10 -	- 294.00 - 3.40	4.5 5.0 0.0 309.1 3.4
Antifreeze Carpet Carpet Padding Cooking Oil/Grease Fluorescent Bulbs and CFLs Household Hazardous Materials nkjet/Toner Cartridges tems Not Listed Mattresses & Box Springs Paint Rechargeable Batteries	MISCEL - - - - 2.80	8.06 - - 1.74 - - 0.06	- - 294.00 -	4.5 5.0 0.0 309.1 3.4
Antifreeze Carpet Carpet Padding Cooking Oil/Grease Fluorescent Bulbs and CFLs Household Hazardous Materials nkjet/Toner Cartridges tems Not Listed Mattresses & Box Springs Paint Rechargeable Batteries Fextiles (recycled – not donated for reuse)	MISCEL 2.80 4.86	8.06 - 1.74 - 0.06 15.10 - 0.04	- 294.00 - 3.40	4.5 5.0 0.0 309.1 3.4 0.1
Antifreeze Carpet Carpet Padding Cooking Oil/Grease Fluorescent Bulbs and CFLs Household Hazardous Materials Inkjet/Toner Cartridges Items Not Listed Mattresses & Box Springs Paint Rechargeable Batteries Textiles (recycled - not donated for reuse) Used Oil Filters	MISCEL - - - - 2.80	8.06 - 1.74 - 0.06 15.10 - 0.04 - 4.01	- 294.00 - 3.40	4.5 5.0 0.0 309.1 3.4 0.1
Antifreeze Carpet Carpet Padding Cooking Oil/Grease Fluorescent Bulbs and CFLs Household Hazardous Materials Inkjet/Toner Cartridges Items Not Listed Mattresses & Box Springs Paint Rechargeable Batteries Fextiles (recycled – not donated for reuse) Used Oil Filters Wood Packaging (pallets, crates, barrels)	MISCET 2.80 4.86	8.06 - 1.74 - 0.06 15.10 - 0.04 - 4.01 19.38	294.00 - 3.40 0.10 -	4.5 5.0 0.0 309.1 3.4 0.1 7.8 19.3
Antifreeze Carpet Carpet Padding Cooking Oil/Grease Fluorescent Bulbs and CFLs Household Hazardous Materials Inkjet/Toner Cartridges Items Not Listed Mattresses & Box Springs Paint Rechargeable Batteries Fextiles (recycled – not donated for reuse) Used Oil Filters Wood Packaging (pallets, crates, barrels)	MISCEL 2.80 4.86 11.46	8.06 - - 1.74 - 0.06 15.10 - - 0.04 - 4.01 19.38 48.39	- 294.00 - 3.40	4.5 5.0 0.0 309.1 3.4 0.1 7.8 19.3
Antifreeze Carpet Carpet Padding Cooking Oil/Grease Fluorescent Bulbs and CFLs Household Hazardous Materials Inkjet/Toner Cartridges Items Not Listed Mattresses & Box Springs Paint Rechargeable Batteries Textiles (recycled - not donated for reuse) Used Oil Filters Wood Packaging (pallets, crates, barrels) TOTAL MISCELLANEOUS	MISCEL 2.80 4.86 11.46	8.06 - 1.74 - 0.06 15.10 - 0.04 - 4.01 19.38	294.00 - 3.40 0.10 -	4.5 5.0 0.0 309.1 3.4 0.1

UNION COUNTY

00111167777	DEGIDE:	COMMERCIAL/	INDUSTRIAL (OFFICE/	
COMMODITY	RESIDENTIAL	INSTITUTIONAL	PACKAGING)	TOTAL
	GI	LASS		
Containers & Packaging - Mixed	-	-	-	
Containers & Packaging - Brown	-	-	-	
Containers & Packaging - Clear	-	-	-	
Containers & Packaging - Green	_	_	_	
Glass from Furniture, Appliances &				
electronics	-	-	-	
OTAL GLASS	0.00	0.00	0.00	0.0
		ETAL		
luminum Cans	-	0.04	-	0.0
errous, Magnetic	-	-	-	
1ixed Scrap Metal (if not listed)	385.36	-	_	385.
Non-Ferrous, Non-Magnetic	-	_	_	
Steel Cans	_	_	_	
OTAL METAL	385.36	0.04	0.00	385.4
		APER		
Cardboard	126.91	464.51	-	591.
Magazines	_	_	-	
Mixed Paper (if not listed)	-	0.73	-	0
Newspaper & Inserts	_	-	-	0.
Office Paper	_	0.29	_	0.
Paperboard		0.29		0.
TOTAL PAPER	126.91	465.53	0.00	592.
VIALPAPER		ASTIC 465.55	0.00	592.
IDPE #2	PL	0.29	_1	0.
DPE #4	-	10.62	-	10.
	-	10.62	-	10.
PET #1	-	-	-	
PP #5	-	-	-	
PS #6	-	-	-	
/inyl #3	-	-	-	
Commingled PET & HDPE	-	-	-	
Mixed Plastic (if not listed)	-	1.14	-	1.
TOTAL PLASTIC	0.00	12.05	0.00	12.0
	ORC	GANICS		
Alternative Daily Cover (mulch, compost)	-	MSW Exemption	MSW Exemption	
Food (if recycled into compost)	-	59.20	-	59.3
/ard Trimmings (for use as boiler fuel)	-	0.07	-	0.
(ard Trimmings (if recycled into compost)	-	0.02	-	0.
ard Trimmings (if recycled into mulch)	-	0.05	-	0.0
TOTAL ORGANICS	0.00	59.34	0.00	59.
	BANN	ED ITEMS		
Appliances	-	0.03	-	0.
Electronics	65.76	-	-	65.
Lead-Acid Batteries (automobiles, trucks,				
notorcycles)	0.27	33.32	-	33.
Fires (automobiles, trucks, motorcycles)	101.46	-	-	101.4
Jsed Motor Oil (automobiles, trucks,		140145	146147	
motorcycles)	18.22	MSW Exemption	MSW Exemption	18.
TOTAL BANNED ITEMS	185.71	33.35	0.00	219.0
	MISCEL	LANEOUS		
Antifreeze	-	-	-	
Carpet	-	-	-	
Carpet Padding	-	-	-	
Cooking Oil/Grease	-	2.90	-	2.9
Fluorescent Bulbs and CFLs	-	0.01	_	0
Household Hazardous Materials		3.01	_	
nkjet/Toner Cartridges			_	
tems Not Listed				
Mattresses & Box Springs				
Paint	-	_	-	
	-	0.00	-	0
Rechargeable Batteries	-	0.02	-	0.
Textiles (recycled - not donated for reuse)	-	-	-	
Jsed Oil Filters	0.13	-	-	0
Nood Packaging (pallets, crates, barrels)	-	-	-	
TOTAL MISCELLANEOUS	0.13	2.93	0.00	3.0
		D RECYCLABLES		
OTAL COMMINCLED DECYCLADIES	0.00	0.00	0.00	0.0
TOTAL COMMINGLED RECYCLABLES TOTAL FOR ALL	698.11	573.24	0.00	1,271.3

WILLIAMSBURG COUNTY

COMMODITY	DECIDENTIA	COMMERCIAL/	INDUSTRIAL (OFFICE/	TOTAL
COMMODITY	RESIDENTIAL	INSTITUTIONAL	PACKAGING)	TOTAL
	G	LASS		
Containers & Packaging - Mixed	-	-	-	
Containers & Packaging - Brown	-	-	-	
Containers & Packaging - Clear	-	-	-	
Containers & Packaging - Green	-	-	-	
Glass from Furniture, Appliances & Electronics	-	-	-	
TOTAL GLASS	0.00	0.00	0.00	0.00
TOTAL GLASS		ETAL	0.00	0.00
Aluminum Cans	1.50	0.11	_	1.6
Ferrous, Magnetic	-	2.00	_	2.00
Mixed Scrap Metal (if not listed)	571.98	4.48	-	576.4
Non-Ferrous, Non-Magnetic	-	-	-	
Steel Cans	-	-	-	
TOTAL METAL	573.48	6.59	0.00	580.0
	P/	APER		
Cardboard	423.46	195.77	-	619.23
Magazines	-	-	-	
Mixed Paper (if not listed)	-	-	-	
Newspaper & Inserts	-	-	-	
Office Paper	-	-	-	
Paperboard	-	-	-	
TOTAL PAPER	423.46	195.77	0.00	619.23
UDDE #2	PL	ASTIC		
HDPE #2	-	-	-	
LDPE #4	-	-	-	
PET #1	-	-	-	
PP #5	-	-	-	
PS #6	-	-	-	
Vinyl #3 Commingled PET & HDPE	-	-	-	
Mixed Plastic (if not listed)		6.43		6.43
TOTAL PLASTIC	0.00	6.43	0.00	6.43
		SANICS		
Alternative Daily Cover (mulch, compost)	-	MSW Exemption	MSW Exemption	
Food (if recycled into compost)	-	-	-	
Yard Trimmings (for use as boiler fuel)	-	-	-	
Yard Trimmings (if recycled into compost)	-	-	-	
Yard Trimmings (if recycled into mulch)	-	-	-	
TOTAL ORGANICS	0.00	0.00	0.00	0.00
	BANN	ED ITEMS		
Appliances	-	-	-	
Electronics	-	-	-	
Lead-Acid Batteries (automobiles, trucks, motorcycles)	_	23.74	-	23.74
	7/15 23	_	_	7/45 2
Tires (automobiles, trucks, motorcycles)	745.23	-	-	
Tires (automobiles, trucks, motorcycles) Used Motor Oil (automobiles, trucks,	745.23 30.20	- MSW Exemption	- MSW Exemption	
Tires (automobiles, trucks, motorcycles) Used Motor Oil (automobiles, trucks, motorcycles) TOTAL BANNED ITEMS		-	MSW Exemption	30.20
Tires (automobiles, trucks, motorcycles) Used Motor Oil (automobiles, trucks, motorcycles)	30.20 775.43	- MSW Exemption	-	30.20
Tires (automobiles, trucks, motorcycles) Used Motor Oil (automobiles, trucks, motorcycles)	30.20 775.43	MSW Exemption	-	30.20 799.1 '
Tires (automobiles, trucks, motorcycles) Used Motor Oil (automobiles, trucks, motorcycles) TOTAL BANNED ITEMS Antifreeze Carpet	30.20 775.43	MSW Exemption 23.74 LANEOUS	-	30.20 799.1 '
Tires (automobiles, trucks, motorcycles) Used Motor Oil (automobiles, trucks, motorcycles) TOTAL BANNED ITEMS Antifreeze Carpet Carpet Padding	30.20 775.43	MSW Exemption 23.74 LANEOUS	-	30.20 799.1 '
Tires (automobiles, trucks, motorcycles) Used Motor Oil (automobiles, trucks, motorcycles) TOTAL BANNED ITEMS Antifreeze Carpet Carpet Padding Cooking Oil/Grease	30.20 775.43	MSW Exemption 23.74 LANEOUS	-	30.20 799.1 '
Tires (automobiles, trucks, motorcycles) Used Motor Oil (automobiles, trucks, motorcycles) TOTAL BANNED ITEMS Antifreeze Carpet Carpet Padding Cooking Oil/Grease Fluorescent Bulbs and CFLs	30.20 775.43	MSW Exemption 23.74 LANEOUS	-	30.20 799.1 '
Tires (automobiles, trucks, motorcycles) Used Motor Oil (automobiles, trucks, motorcycles) TOTAL BANNED ITEMS Antifreeze Carpet Carpet Padding Cooking Oil/Grease Fluorescent Bulbs and CFLs Household Hazardous Materials	30.20 775.43	MSW Exemption 23.74 LANEOUS 7.53	-	30.20 799.1 ' 7.5
Tires (automobiles, trucks, motorcycles) Used Motor Oil (automobiles, trucks, motorcycles) TOTAL BANNED ITEMS Antifreeze Carpet Carpet Padding Cooking Oil/Grease Fluorescent Bulbs and CFLs Household Hazardous Materials Inkjet/Toner Cartridges	30.20 775.43	MSW Exemption 23.74 LANEOUS 7.53 0.25	-	30.20 799.1 ' 7.5:
Tires (automobiles, trucks, motorcycles) Used Motor Oil (automobiles, trucks, motorcycles) TOTAL BANNED ITEMS Antifreeze Carpet Carpet Padding Cooking Oil/Grease Fluorescent Bulbs and CFLs Household Hazardous Materials Inkjet/Toner Cartridges	30.20 775.43	MSW Exemption 23.74 LANEOUS 7.53	-	30.20 799.1 ' 7.5:
Tires (automobiles, trucks, motorcycles) Used Motor Oil (automobiles, trucks, motorcycles) FOTAL BANNED ITEMS Antifreeze Carpet Carpet Padding Cooking Oil/Grease Fluorescent Bulbs and CFLs Household Hazardous Materials Inkjet/Toner Cartridges Items Not Listed Mattresses & Box Springs	30.20 775.43	MSW Exemption 23.74 LANEOUS 7.53 0.25	-	30.20 799.1 ' 7.5:
Tires (automobiles, trucks, motorcycles) Used Motor Oil (automobiles, trucks, motorcycles) TOTAL BANNED ITEMS Antifreeze Carpet Carpet Padding Cooking Oil/Grease Fluorescent Bulbs and CFLs Household Hazardous Materials Inkjet/Toner Cartridges Items Not Listed Mattresses & Box Springs Paint	30.20 775.43	MSW Exemption 23.74 LANEOUS 7.53 0.25	-	30.20 799.1 ' 7.5:
Tires (automobiles, trucks, motorcycles) Used Motor Oil (automobiles, trucks, motorcycles) TOTAL BANNED ITEMS Antifreeze Carpet Carpet Padding Cooking Oil/Grease Fluorescent Bulbs and CFLs Household Hazardous Materials Inkjet/Toner Cartridges Items Not Listed Mattresses & Box Springs Paint Rechargeable Batteries	30.20 775.43	MSW Exemption 23.74 LANEOUS 7.53 0.25	-	30.20 799.1 ' 7.5:
Tires (automobiles, trucks, motorcycles) Used Motor Oil (automobiles, trucks, motorcycles) TOTAL BANNED ITEMS Antifreeze Carpet Carpet Padding Cooking Oil/Grease Fluorescent Bulbs and CFLs Household Hazardous Materials Inkjet/Toner Cartridges Items Not Listed Mattresses & Box Springs Paint Rechargeable Batteries Textiles (recycled – not donated for reuse)	30.20 775.43	- MSW Exemption 23.74 - LANEOUS 7.53	-	30.20 799.1 : 7.5: 0.2! 0.0
Tires (automobiles, trucks, motorcycles) Used Motor Oil (automobiles, trucks, motorcycles) TOTAL BANNED ITEMS Antifreeze Carpet Carpet Padding Cooking Oil/Grease Fluorescent Bulbs and CFLs Household Hazardous Materials Inkjet/Toner Cartridges Items Not Listed Mattresses & Box Springs Paint Rechargeable Batteries Textiles (recycled - not donated for reuse) Used Oil Filters	30.20 775.43	MSW Exemption 23.74 LANEOUS 7.53 0.25	-	30.20 799.1 : 7.5: 0.2! 0.0
Tires (automobiles, trucks, motorcycles) Used Motor Oil (automobiles, trucks, motorcycles) TOTAL BANNED ITEMS Antifreeze Carpet Carpet Padding Cooking Oil/Grease Fluorescent Bulbs and CFLs Household Hazardous Materials Inkjet/Toner Cartridges Items Not Listed Mattresses & Box Springs Paint Rechargeable Batteries Textiles (recycled – not donated for reuse) Used Oil Filters Wood Packaging (pallets, crates, barrels)	30.20 775.43 MISCEL - - - - - - - - - - -	- MSW Exemption 23.74 - LANEOUS 7.53	- 0.00	745.23 30.20 799.1 7 7.53 0.29 0.00
Tires (automobiles, trucks, motorcycles) Used Motor Oil (automobiles, trucks, motorcycles) TOTAL BANNED ITEMS Antifreeze Carpet Carpet Padding Cooking Oil/Grease Fluorescent Bulbs and CFLs Household Hazardous Materials Inkjet/Toner Cartridges Items Not Listed Mattresses & Box Springs Paint Rechargeable Batteries Textiles (recycled – not donated for reuse) Used Oil Filters Wood Packaging (pallets, crates, barrels)	30.20 775.43 MISCEL - - - - - - - - - - - - - - - - - - -	- MSW Exemption 23.74 -LANEOUS 7.53	-	30.20 799.1 : 7.5: 0.2: 0.0
Tires (automobiles, trucks, motorcycles) Used Motor Oil (automobiles, trucks, motorcycles) TOTAL BANNED ITEMS Antifreeze Carpet Carpet Padding Cooking Oil/Grease Fluorescent Bulbs and CFLs Household Hazardous Materials Inkjet/Toner Cartridges Items Not Listed Mattresses & Box Springs Paint Rechargeable Batteries Textiles (recycled - not donated for reuse) Used Oil Filters	30.20 775.43 MISCEL - - - - - - - - - - - - - - - - - - -	- MSW Exemption 23.74 - LANEOUS 7.53	- 0.00	30.20 799.1 : 7.5: 0.2! 0.0

YORK COUNTY

COMMODITY	DECIDENTIAL	COMMERCIAL/	INDUSTRIAL (OFFICE/	TOTAL
COMMODITY	RESIDENTIAL	INSTITUTIONAL	PACKAGING)	TOTAL
	GL	ASS	ļ.	
Containers & Packaging - Mixed	-	0.99	0.08	1.
ontainers & Packaging - Brown	188.09	0.99	-	189.
ontainers & Packaging - Clear	432.28	0.03	-	432
ontainers & Packaging - Green	361.92	-	-	361
lass from Furniture, Appliances &				
lectronics	-	-	-	
OTAL GLASS	982.29	2.01	0.08	984.
	ME	TAL		
luminum Cans	40.83	1.30	1.10	43
errous, Magnetic	_	41.59	138.22	179
lixed Scrap Metal (if not listed)	4.106.31	23.45	197.97	4,327
on-Ferrous, Non-Magnetic	_	0.50	_	0
teel Cans	_	-	143.00	143.
OTAL METAL	4,147.14	66.84	480.29	4,694
	-	PER	100.20	.,00 .
ardboard	2,660.50	27.683.86	1.244.98	31.589
lagazines	2,000.50	103.35	3.09	106
lixed Paper (if not listed)	1,066.14	2.693.43	12.11	3,771
	51.04	3.22	12.11	5,771
lewspaper & Inserts	51.04			
Office Paper	-	28.56	25.07	53
aperboard		3.11	0.99	77 700
OTAL PAPER	3,777.68	30,515.53	1,287.33	35,580
		ASTIC		
IDPE #2	95.03	1.02	37.50	133
DPE #4	-	0.99	-	0
ET #1	201.62	1.33	0.99	203
P #5	_	-	_	
S #6	_	33.84	_	33
inyl #3	_	0.99	_	0
commingled PET & HDPE	_	_	0.14	(
Mixed Plastic (if not listed)	_	189.68	108.03	295
OTAL PLASTIC	296.65	227.85	146.66	67 1
OTAL LACTIO		ANICS	1-10.00	07.
Iternative Daily Cover (mulch, compost)	_	MSW Exemption	MSW Exemption	
ood (if recycled into compost)	_	632.02		632
ard Trimmings (for use as boiler fuel)	-	0.07	_	032
	_	10.02	_	10
ard Trimmings (if recycled into compost)	24.007.00		_	
ard Trimmings (if recycled into mulch)	24,987.98	6.04	-	24,994
OTAL ORGANICS	24,987.98	648.15	0.00	25,636
	BANNE	DITEMS		
ppliances	-	26.54	-	26
lectronics	484.91	6.40	4.50	495
ead-Acid Batteries (automobiles, trucks,	68.21	508.75	1.00	577
notorcycles)			1.00	
ires (automobiles, trucks, motorcycles)	1,073.00	354.38	_	1,427
Jsed Motor Oil (automobiles, trucks,	190.06	MSW Exemption	MSW Exemption	190
notorcycles)		·	-	
OTAL BANNED ITEMS	1,816.18	896.07	5.50	2,717
		LANEOUS		
ntifreeze	6.44	19.32	-	25
arpet	-	-	-	
arpet Padding	_	-	_	
ooking Oil/Grease	23.07	147.60	2.00	172
uorescent Bulbs and CFLs	11.98	5.23	1.55	18
ousehold Hazardous Materials	13.80	_	_	13
nkjet/Toner Cartridges	0.05	2.30	0.36	13
ems Not Listed	5.55	92.29	421.81	514
lattresses & Box Springs		52.23	721.01	31-
aint	70.49	-	0.35	70
echargeable Batteries	2.88	2.72		
3		2.32	2.01	177/
extiles (recycled - not donated for reuse)	161.15	-	15.00	176
sed Oil Filters	13.52	21.42	-	34
/ood Packaging (pallets, crates, barrels)	-	128.47	1,001.50	1,129
OTAL MISCELLANEOUS	303.38	418.95	1,444.58	2,166
		RECYCLABLES		
	0 -01 0-			
OTAL COMMINGLED RECYCLABLES OTAL FOR ALL	2,594.03 38,905.33	171.39 32,946.79	1.75 3,366.19	2,76

Solid Waste Planning



DHEC must develop - by law - a state solid waste management plan (State Plan). The State Plan is required by the Act to address a 20-year planning period and at a minimum include:

- An inventory of the amount and type of solid waste being disposed of;
- An estimate of the amount of solid waste that will require disposal for the projected planning period;
- An estimate of current capacity in the state to manage solid waste:
- An analysis of the types of facilities that will be needed to manage solid waste; and
- Recommendations on how to achieve the state's waste reduction and recycling goals.

The complete list of requirements for the State Plan are listed in the Act. The "S.C. Solid Waste Management Annual Report" serves as an update to the State Plan each FY.



County governments or regions are required to develop solid waste management plans that are consistent with the State Plan.

These plans, which also must address a 20-year planning period, must include:

- The amount and type of solid waste projected to be managed;
- An estimate of the current capacity within the county or region to manage its solid waste;
- An analysis of facilities that will be needed to manage solid waste:
- The designation of a recycling coordinator, description of the recycling program and outreach/education initiatives;
- An outline on how the county or region plans to meet South Carolina's waste reduction and recycling goals; and
- An estimate of the cost of implementing the plan.

The complete list of requirements for the State Plan are listed in the Act.



Additional DHEC Responsibilities

Beyond the State Plan, DHEC has additional responsibilities including:

- Determining consistency with state and local or regional solid waste management plans; and
- Approving Demonstration of Need (DON) for certain solid waste management facilities.

CONSISTENCY DETERMINATIONS

Before a solid waste management facility can be permitted, it must be determined by DHEC to be consistent with the State Plan and the county/ regional plan. DHEC looks at many factors when reviewing the county/regional plan and making its consistency decision.

Chiefly, DHEC considers the amount of waste that the county or region is projected to generate during the 20-year planning period and reviews the county's or region's proposed means of managing that waste through a combination of transfer, disposal, incineration, and/or recycling.

DEMONSTRATION OF NEED

DON refers to the criteria established for the:

- Geographical placement; and
- Allowable annual disposal rate of new and expanding solid waste management facilities.

The original DON regulation was put into effect in June 2000. On June 26, 2009, a revision to Regulation 61-107.17 SWM: Demonstration-of-Need became effective.

The DON regulation addresses:

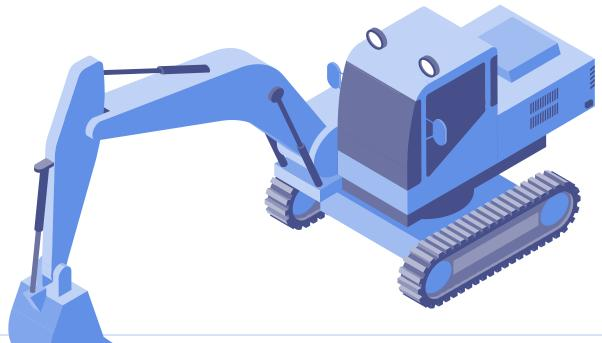
- Commercial Class 3 landfills;
- Commercial Class 2 landfills:
- Commercial solid waste incinerators that incinerate waste other than wood waste or yard trimmings; and
- Commercial solid waste processing facilities that process waste destined for disposal at Class 3 landfills.

The DON regulation stipulates that where there are at least two commercial solid waste management facilities of the same type within a specified planning area, no new facility is allowed. Non-commercial facilities are not required to demonstrate need.

The data in Tables 10.1 and 10.2 is used for calculating annual tonnage limits as related to R.61-107.17 effective June 26, 2009. The historical data has been adjusted to reflect changes in the DON regulations.

CLASS 2 LANDFILLS

Class 2 landfills accept land-clearing debris, industrial process waste, certain construction and demolition debris, certain household



furniture and animal carcasses under certain conditions. Class 2 landfills have a 20-mile planning radius. (See pages 100-107 for a map detailing Class 2 landfill locations and planning radii.)

DHEC calculates allowable annual disposal at new Class 2 landfills using:

- 100 percent of the host county generation; and
- 30 percent of the generation in other counties within the planning area.

Tonnage increases for existing Class 2 facilities are allowed only if the facility is operating within 20 percent of its permitted amount, (i.e., the amount of waste disposed per year is 80 percent or more of the annual permitted capacity).

If a Class 2 landfill qualifies for an increase, it can receive the lesser of the amount that disposal in the planning area has increased since the facility last received a permitted increase or 50,000 tons.

Class 2 landfills operating on the effective date of the regulation may be allowed variances from certain DON requirements with respect to replacement facilities and expansions. See Table 10.1 for Class 2 waste generated for disposal by county for use in DON.

CLASS 3 LANDFILLS

Class 3 landfills accept MSW, industrial process waste, sewage sludge, non-hazardous MSW incinerator ash, and other non-hazardous waste. For new commercial Class 3 landfills, allowable tonnage is calculated using:

- 100 percent of the host county generation; and
- 50 percent of the waste generated in other counties within the planning area. (None is counted from other counties that have an existing Class 3 landfill.)

Class 3 landfills have a 75-mile planning radius. (See pages 102-103 for a map detailing Class 3 landfill locations and planning radii.)

The yearly disposal rate at an existing landfill is allowed to increase only if the facility is within 20 percent of its permitted disposal rate (i.e.,

the amount of waste disposed of per year is 80 percent or more of the annual permitted capacity).

If a Class 3 landfill qualifies for an increase, it can receive the lesser of the amount that disposal in South Carolina has increased since the facility last received a permitted increase or 150,000 tons. In addition, the allowable yearly disposal rate at any Class 3 landfill cannot exceed 30 percent of the total solid waste generated in South Carolina that is destined for disposal in Class 3 landfills.

Class 3 landfills operating on the effective date of the regulation are allowed variances from certain DON requirements. See Table 10.2 for Class 3 waste generated for disposal by county for use in DON.

SOLID WASTE INCINERATORS

The yearly throughput for a solid waste incinerator is based on the manufacturer's design of the incinerator, but it cannot exceed 600 tons per day. The DON regulation does not apply to air curtain incinerators that receive only wood waste and yard trimmings.

The planning area for a solid waste incinerator is 75 miles. There are no permitted MSW incinerators in the state.

SOLID WASTE PROCESSING FACILITIES

The maximum allowable yearly throughput of a solid waste processing facility that processes waste destined for disposal at a Class 3 landfill is equal to:

- 100 percent of the solid waste destined for disposal that is generated in the host county; and
- 50 percent of the waste generated in each county other than the host county, that falls wholly or partially within the 75-mile planning radius.

See pages 104-105 for a map detailing Class 3 Solid Waste Processing Facility locations and planning radii.

Solid Waste processing facilities that process waste destined for recycling or disposal in a Class 1 or Class 2 landfill are not required to demonstrate need.

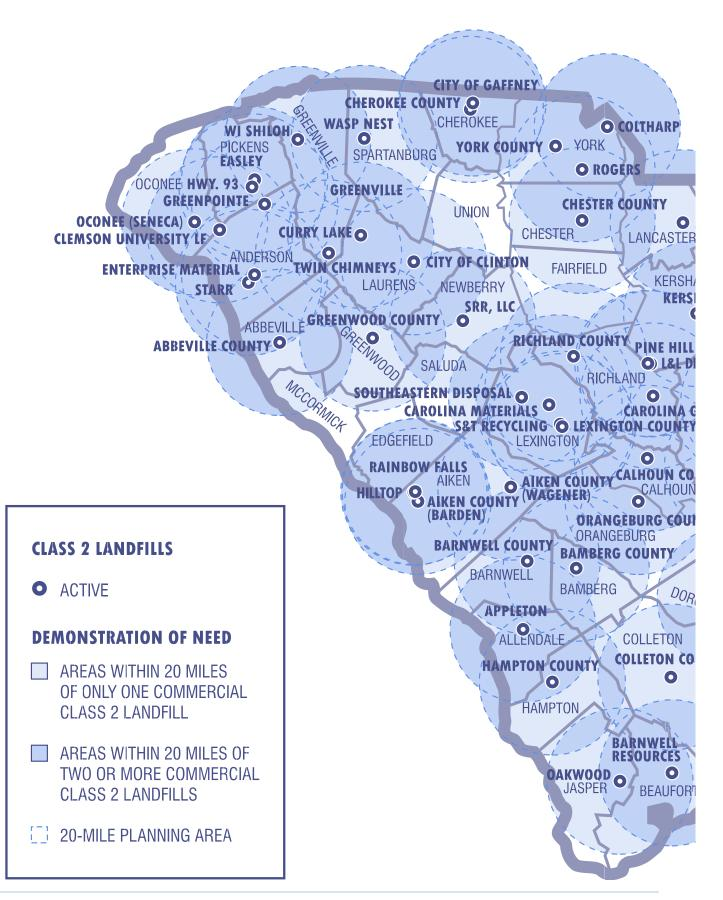
TABLE 10.1:	Class 2 Was	te Generate	TABLE 10.1: Class 2 Waste Generated for Disposal in Tons for Use in Demonstration of Need by FY	I in Tons fo	r Use in Dem	onstration	of Need by F	} :		
COUNTY	FY12	FY13	FY14	FY15	FY16	FY17	FY18	FY19	FY20	FY21
Abbeville	6,719	1,091	5,892	6,495	5,460	5,727	16,294	6,263	7,834	8,990
Aiken	81,383	89,518	614'66	93,335	115,014	117,186	115,484	123,927	166,143	146,120
Allendale	3,081	4,060	3,631	9,429	4,951	4,372	3,020	3,631	3,072	8,150
Anderson	72,508	67,203	72,422	56,114	67,775	151,69	70,217	100,044	120,693	123,652
Bamberg	5,609	5,730	5,446	7,339	5,925	8,566	6,207	5,537	18,028	16,946
Barnwell	7,539	7,588	9,934	8,407	8,211	8,833	11,274	10,232	26,885	7,952
Beaufort	65,464	68,058	61,195	53,698	86,587	124,274	98,943	106,453	071,011	109,653
Berkeley	51,025	42,724	46,897	61,378	55,732	59,373	63,062	55,863	75,977	89,379
Calhoun	2,369	3,288	2,818	2,047	2,327	3,313	1,269	2,461	5,122	3,491
Charleston	149,081	207,029	216,115	260,770	294,225	333,587	353,828	197,358	534,215	400,170
Cherokee	23,853	15,844	14,412	18,518	21,356	31,461	30,394	30,811	30,169	20,090
Chester	18,907	19,477	10,118	14,859	53,538	17,645	15,633	17,199	16,799	24,194
Chesterfield	15,453	24,320	16,920	12,180	21,240	37,904	19,502	28,772	19,984	34,322
Clarendon	10,086	008'6	*492'6	10,588	11,786	11,782	15,020	17,871	19,062	22,624
Colleton	15,501	17,066	19,598	13,344	15,872	21,491	22,274	24,682	20,697	19,602
Darlington	20,946	19,088	21,349	161,91	18,999	21,454	16,934	18,098	22,461	19,708
Dillon	9,817	7,729	9,105	12,151	8,799	10,036	11,573	13,443	14,970	17,832
Dorchester	36,249	38,540	126,15	44,030	96,305	016'26	59,710	49,530	57,173	49,551
Edgefield	6,015	8,693	3,671	7,561	311,115	27,217	25,412	9,310	18,655	20,886
Fairfield	614	1,103	1,801	909	1,708	233	276	K	309	147
Florence	70,274	94,574	108,384	129,379	83,482	177,757	179,580	161,425	26,885	167,933
Georgetown	17,431	24,573	11,082	5,512	5,117	3,089	2,434	3,677	29,550	1,545
Greenville	165,827	193,009	184,304	206,475	220,050	290,106	253,814	167,693	278,661	278,080

Greenwood 9,221 Hampton 2,837 Horry 90,370 Jasper 3,500 Kershaw 34,417 Lancaster 57,214									
ton , aw	9,221 8,843	22,847	21,212	17,283	14,211	19,632	12,715	9,373	8,590
we	3,408	3,039	13,428	8,766	7,999	3,643	3,539	8,702	4,458
	70 90,065	104,537	132,218	143,047	207,329	195,528	228,131	229,857	242,567
	00 4,321	4,339	4,486	4,971	7,940	7,689	5,613	139,637**	72,269
	41,415	28,500	27,184	28,208	38,813	38,594	26,947	31,802	32,892
	57,214 55,438	42,678	27,852	223	40,636	40,376	35,446	35,968	38,370
Laurens 18,761	13,154	14,527	11,892	11,130	15,486	101,61	13,790	21,570	26,594
Lee	- 18	I	I	39	1	I	9	ı	1
Lexington 130,366	166,322	158,043	161,370	181,466	229,617	235,127	193,447	203,847	218,140
Marion 7,846	46 11,712	40,577	35,715	29,378	40,246	96,183	42,520	37,227	37,866
Marlboro 7,850	50 7,366	6,272	6,833	6,507	9,003	11,784	16,671	11,272	11,608
McCormick 5	572 820	652	1,169	OII,I	1,165	1,365	1,158	1,527	1,801
Newberry 8,339	8,675	11,557	17,973	13,876	11,660	19,286	15,909	8,948	7,630
Oconee	72 16,109	18,361	22,234	26,046	24,929	25,636	26,731	38,035	52,589
Orangeburg 17,693	17,362	14,479	19,225	24,164	23,632	20,482	20,785	28,592	25,954
Pickens 18,417	15,547	17,166	18,785	20,170	33,632	25,826	29,461	36,825	39,043
Richland 199,102	02 225,910	266,021	290,518	261,813	295,774	287,351	288,686	426,287	285,405
Saluda	376 818	1,331	1,558	1,760	066'L	1,625	1,799	2,327	1,369
Spartanburg 94,359	89,547	74,514	92,602	104,953	142,080	174,546	149,877	82,263	165,166
Sumter 44,695	95 45,311	41,427	43,926	54,806	53,951	41,902	43,979	38,793	49,262
Union 7,4	7,416 2,595	27	14	108	55	22	I	7	I
Williamsburg 4,594	94 5,339	3,772	5,338	4,154	8,073	8,647	10,062	10,828	7,835
York 115,906	06 76,077	82,750	97,743	104,724	103,257	97,020	102,773	93,068	85,198
TOTAL 1,729,755	55 1,882,259	1,923,624	2,103,707	2,264,276	2,793,925	2,763,519	2,424,396	3,120,269	3,005,623

*This tonnage was updated based on Clarendon County's Class 2 FY14 Landfill Report. *This amount reflects the cleanup efforts of C&D debris at Able Contracting in August 2019.

COUNTY FY12 FY14 FY14 FY16 <	TABLE 10.2: Class 3 Waste Generated for Disposal in Tons for Use in Demonstration of Need by FY	s 3 Wast	e Generate	d for Dispos	al in Tons fo	r Use in Den	nonstration	of Need by	FY		
ile 15,874 17,416 20,811 14,533 ale 6,593 110,039 120,724 113,762 1 son 156,567 110,994 132,288 157,902 1 ell 156,567 110,994 132,288 157,902 1 ert 140,405 14,184 14,761 19,413 2 ert 140,405 14,184 14,761 19,413 2 ert 18,299 23,926 281,704 2 ert 140,405 141,785 142,490 155,081 1 ert 18,299 23,926 290,429 281,704 2 ston 32,917 32,016 29,437 44,739 44,739 ston 446,222 415,193 624,004 4 4 don 14,271 13,649 12,689 12,658 35,471 3 ston 26,619 20,006 29,507 19,797 3 el		-Y12	FY13	FY14	FY15	FY16	FY17	FY18	FY19	FY20	FY21
ale 6.593 120,724 113,762 a 118,762 a 118,762 a 119,762 a 119,763 a 119,762 a 119,763	beville	15,874	17,416	20,811	14,533	15,695	14,946	15,775	16,627	18,038	17,944
ele 6.593 5.344 7,833 8,987 son 156,567 110,994 132,288 157,902 1 erg 9,221 9,610 10,173 9,142 1 erf 13,870 14,184 14,761 19,413 1 ev 329,172 321,016 290,429 281,704 2 ev 329,172 32,926 14,392 13,970 4 eve 97,121 86,507 81,073 79,813 4 eve 97,121 86,507 81,073 79,813 4 eve 97,121 86,507 81,073 79,813 4 eve 97,121 86,507 81,073 24,10 4 don 14,271 13,649 12,689 12,688 12,658 pro 26,619 20,006 29,507 44,173 4 eld 14,532 12,431 17,978 18,631 16,797 eld <	en	133,030	110,039	120,724	113,762	124,648	132,027	125,322	149,685	130,710	137,084
son 156,567 110,994 132,288 157,902 erg 9,221 9,610 10,173 9,142 ell 13,870 14,184 14,761 19,413 ev 329,172 321,016 290,429 281,704 22 ev 329,172 321,016 290,429 281,704 22 ston 646,461 416,222 415,193 624,004 4 stee 97,121 86,507 81,073 79,813 rifield 18,615 16,002 12,689 12,658 on 32,485 32,421 32,486 35,471 gton 32,485 32,486 35,471 gton 55,183 40,227 69,572 44,173 ster 80,904 81,370 108,820 116,592 eld 14,532 12,438 103,560 24,248 ce 143,999 140,552 62,977 135,703	endale	6,593	5,344	7,833	8,987	7,248	7,605	6,211	6,615	7,072	10,165
ell 15,870 14,184 14,761 19,413 ell 13,870 14,184 14,761 19,413 ey 329,172 321,016 290,429 155,081 1 ey 329,172 321,016 290,429 281,704 2 ston 18,299 23,926 14,392 281,704 4 ston 646,461 416,222 415,193 624,004 4 ston 97,121 86,507 81,073 79,813 4 ee 97,121 16,002 12,689 12,658 12,658 don 14,271 13,649 12,689 12,658 12,658 ster 25,183 40,227 69,572 44,173 44,173 ster 80,904 81,370 108,820 116,592 16,797 eld 14,532 12,431 17,978 18,631 1 d 21,438 24,338 103,560 24,248 1 ee	derson	156,567	110,994	132,288	157,902	182,188	149,074	151,424	164,176	164,574	122,596
ell 15,870 14,184 14,761 19,413 11,40,405 14,1785 142,490 155,081 1 1 140,405 141,785 142,490 155,081 1 1 18,299 23,926 14,392 281,704 22 13,970 18,299 23,926 14,392 13,970 13,970 14,271 18,649 12,689 12,438 12,438 12,438 12,438 12,438 12,438 12,438 12,438 12,438 12,438 12,438 12,438 12,438 12,438 12,438 12,438 140,582 140,582 140,582 140,582 12,498 11	mberg	9,221	9,610	10,173	9,142	516'6	9,515	9,674	16,955	816,11	11,012
ey 329,172 321,016 290,429 281,704 2 in 18,299 23,926 14,392 281,704 2 ston 646,461 416,222 415,193 624,004 4 ee 97,121 86,507 81,073 79,813 4 rifield 18,615 16,002 12,689 12,658 12,658 don 14,271 13,649 12,689 12,658 12,658 ston 32,485 32,421 32,486 35,471 13,649 12,689 12,658 ston 32,485 32,421 32,486 35,471 13,797 19,797 ston 55,183 40,227 69,572 44,173 16,592 16,592 eld 14,532 12,431 17,978 18,631 16,592 eld 21,438 24,338 103,560 24,248 11,597 11 ce 143,999 140,552 62,977 135,703 1	nwell	13,870	14,184	14,761	19,413	19,583	15,583	14,354	16,643	17,414	15,465
ey 329,172 321,016 290,429 281,704 29 ston 646,461 416,222 415,193 624,004 4 ston 646,461 416,222 415,193 624,004 4 ston 646,461 416,222 415,193 624,004 4 str 27,785 20,945 24,378 33,673 79,813 str 27,785 20,945 24,378 33,673 2,410 don 14,271 13,649 12,689 12,658 12,658 ston 32,485 32,486 35,471 25,471 26,619 20,006 29,507 19,797 19,797 ster 80,904 81,370 108,820 116,592 16,592 24,248 24,248 d 21,438 24,338 103,560 24,248 18,631 1 ce 143,999 140,552 62,977 135,703 1	aufort	140,405	141,785	142,490	155,081	157,874	208,450	160,519	145,854	149,173	154,011
In 18,299 23,926 14,392 13,970 ston 646,461 416,222 415,193 624,004 4 cee 97,121 86,507 81,073 79,813 4 ir 27,785 20,945 24,378 33,673 79,813 irfield 18,615 16,002 12,689 12,658 2,410 don 14,271 13,649 12,689 12,658 35,471 ston 32,485 32,486 35,471 35,471 35,650 44,173 ston 55,183 40,227 69,572 44,173 44,173 44,173 ster 80,904 81,370 108,820 116,592 44,173 d 21,438 12,431 17,978 18,631 14,532 d 21,438 103,560 24,248 135,703 1	keley	329,172	321,016	290,429	281,704	268,092	345,294	365,397	285,556	316,051	364,539
ston 646,461 416,222 415,193 624,004 4 see 97,121 86,507 81,073 79,813 79,813 sr 27,785 20,945 24,378 33,673 79,813 srfield 18,615 16,002 12,837 2,410 2,410 don 14,271 13,649 12,689 12,658 2,410 ston 32,485 32,421 32,486 35,471 2,518 ston 55,183 40,227 69,572 44,173 2,6,619 20,006 29,507 19,797 ster 80,904 81,370 108,820 116,592 16,4,173 d 21,438 24,338 103,560 24,248 17,578 ce 143,999 140,552 62,977 135,703 1	houn	18,299	23,926	14,392	13,970	17,013	11,768	11,365	8,733	8,028	8,266
cee 97,121 86,507 81,073 79,813 ir 27,785 20,945 24,378 33,673 irfield 18,615 16,002 12,837 2,410 don 14,271 13,649 12,689 12,658 on 32,485 32,421 32,486 35,471 ston 55,183 40,227 69,572 44,173 ster 80,904 81,370 108,820 116,592 eld 14,532 12,431 17,978 18,631 d 21,438 24,338 103,560 24,248 ce 143,999 140,552 62,977 135,703	arleston	646,461	416,222	415,193	624,004	462,841	502,181	586,325	498,055	573,202	553,286
Ir 27,785 20,945 24,378 33,673 Irfield 18,615 16,002 12,837 2,410 don 14,271 13,649 12,689 12,658 nn 32,485 32,421 32,486 35,471 gton 55,183 40,227 69,572 44,173 sster 80,904 81,370 108,820 116,592 eld 14,532 12,431 17,978 18,631 d 21,438 24,338 103,560 24,248 ce 143,999 140,552 62,977 135,703 1	erokee	97,121	86,507	81,073	79,813	55,733	53,326	53,380	59,547	60,117	908'09
rfield 18,615 16,002 12,837 2,410 don 14,271 13,649 12,689 12,658 on 32,485 32,421 32,486 35,471 ston 55,183 40,227 69,572 44,173 ster 80,904 81,370 108,820 116,592 eld 14,532 12,431 17,978 18,631 d 21,438 24,338 103,560 24,248 ce 143,999 140,552 62,977 135,703 1	ester	27,785	20,945	24,378	33,673	37,671	38,719	37,338	38,095	34,774	30,713
don 14,271 13,649 12,689 12,658 on 32,485 32,421 32,486 35,471 gton 55,183 40,227 69,572 44,173 sster 80,904 81,370 108,820 116,592 eld 14,532 12,431 17,978 18,631 d 21,438 24,338 103,560 24,248 ce 143,999 140,552 62,977 135,703	esterfield	18,615	16,002	12,837	2,410	24,106	25,531	12,393	8,083	6,892	8,790
on 32,485 32,421 32,486 35,471 gton 55,183 40,227 69,572 44,173 sster 26,619 20,006 29,507 19,797 eld 14,532 12,431 17,978 18,631 d 21,438 24,338 103,560 24,248 ce 143,999 140,552 62,977 135,703	rendon	14,271	13,649	12,689	12,658	13,023	13,783	13,853	14,042	16,293	15,138
gton 55,183 40,227 69,572 44,173 26,619 20,006 29,507 19,797 ester 80,904 81,370 108,820 116,592 eld 14,532 12,431 17,978 18,631 d 21,438 24,338 103,560 24,248 ce 143,999 140,552 62,977 135,703	leton	32,485	32,421	32,486	35,471	70,357	22,715	24,978	49,673	28,210	56,587
26,619 20,006 29,507 19,797 eld 14,532 12,431 17,978 18,631 d 21,438 24,338 103,560 24,248 ce 143,999 140,552 62,977 135,703	lington	55,183	40,227	69,572	44,173	45,612	52,975	55,087	53,305	61,089	57,131
er 80,904 81,370 108,820 116,592 116,592 116,592 12,431 12,431 17,978 18,631 12,438 103,560 24,248 140,552 62,977 135,703 11	on	26,619	20,006	29,507	19,797	20,836	26,186	22,875	24,043	26,899	31,321
14,532 12,431 17,978 18,631 21,438 24,338 103,560 24,248 143,999 140,552 62,977 135,703	rchester	80,904	81,370	108,820	116,592	125,117	114,624	135,471	187,601	011,731	137,306
21,438 24,338 103,560 24,248 143,999 140,552 62,977 135,703	gefield	14,532	12,431	17,978	18,631	16,949	16,177	16,800	14,042	15,650	16,278
143,999 140,552 62,977 135,703	rfield	21,438	24,338	103,560	24,248	25,412	24,188	23,854	21,092	21,712	44,038
	rence	143,999	140,552	62,977	135,703	127,487	133,330	126,301	121,951	1129,211	134,078
Georgetown 54,806 61,184 74,359 99,517 74,721	orgetown	54,806	61,184	74,359	715'66	74,721	82,457	73,854	81,308	79,341	82,121
Greenville 430,666 533,138 432,923 484,572 545,618		430,666	533,138	432,923	484,572	545,618	499,412	532,581	559,439	502,718	713,424

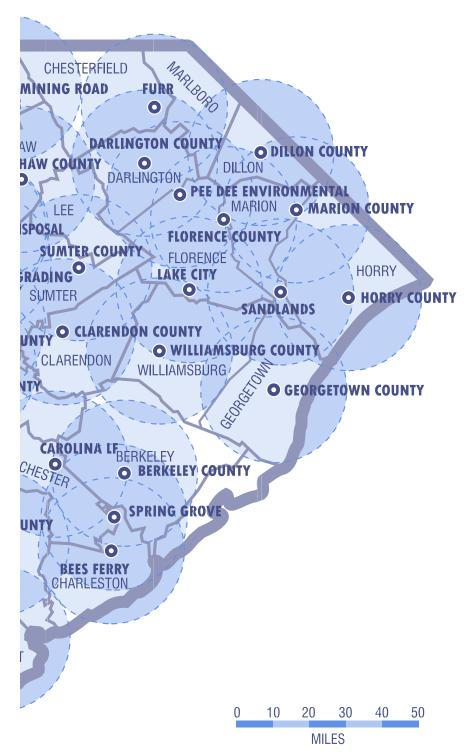
COUNTY	FY12	FY13	FY14	FY15	FY16	FY17	FY18	FY19	FY20	FY21
Greenwood	82,206	95,435	17,371	88,275	97,423	97,512	91,343	96,421	106,859	140,532
Hampton	11,347	11,664	11,301	10,899	10,446	10,072	14,994	15,928	10,150	8,914
Horry	223,915	225,744	237,932	239,694	258,885	273,072	263,543	275,952	268,463	286,890
Jasper	19,992	19,706	21,405	15,765	15,486	16,394	16,573	35,480	32,389	33,650
Kershaw	45,040	36,894	36,612	43,669	46,730	45,567	46,351	49,542	49,772	47,283
Lancaster	30,151	27,494	27,532	40,664	41,871	37,444	40,402	45,295	35,185	35,651
Laurens	39,205	30,929	33,877	43,838	41,155	39,196	44,293	44,867	39,659	37,964
Lee	97,272	89,214	80,549	90,343	84,141	74,815	100,005	86,005	25,574	108,208
Lexington	184,188	207,563	174,850	188,227	229,414	218,685	203,911	200,943	244,878	241,066
Marion	8,879	16,576	11,645	19,932	22,671	18,491	21,004	18,585	9,487	8,138
Marlboro	14,653	17,082	28,715	15,322	21,227	17,857	17,406	15,189	10,433	8,754
McCormick	4,611	4,215	4,225	4,547	4,684	4,458	4,263	4,973	5,447	4,042
Newberry	196,75	40,422	40,731	45,919	53,611	54,474	49,982	58,422	119,63	62,205
Oconee	50,767	43,655	20,968	76,007	68,399	63,864	23,347	61,930	71,385	60,837
Orangeburg	90,870	114,552	82,593	85,572	81,044	258,037	297,749	148,607	168,008	125,564
Pickens	55,259	51,939	64,786	59,949	61,557	61,255	67,638	74,934	64,211	60,127
Richland	360,689	330,810	317,862	308,418	313,676	348,434	366,018	341,937	352,999	348,561
Saluda	42,534	8,052	8,507	8,707	9,286	10,545	10,156	171,01	12,868	12,538
Spartanburg	452,484	389,482	458,943	463,065	456,338	466,768	476,519	450,189	572,403	443,654
Sumter	78,304	76,653	026'09	101,659	75,257	62,719	66,602	65,922	72,944	71,159
Union	21,802	18,731	16,397	21,197	18,099	18,089	22,739	21,124	20,407	18,096
Williamsburg	9,620	11,176	7,914	7,181	8,976	5,083	716'6	11,480	15,780	וואיוו
York	143,618	215,786	144,308	220,219	175,690	184,394	132,735	185,687	197,036	188,508
TOTAL	4,593,313	4,337,080	4,202,206	4,704,824	4,643,803	4,890,091	4,962,621	4,860,703	4,982,142	5,145,953



Demonstration of Need Map

Class 2 Landfills

As of June 30, 2021



CLASS 2

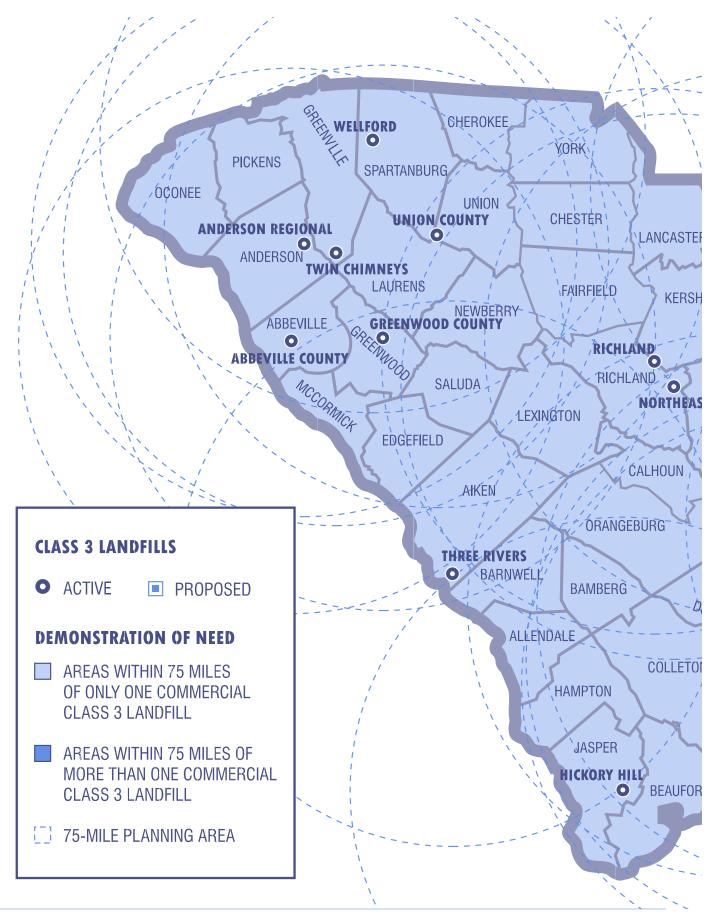
- Limits waste streams as specified in Regulation 61-107.19 SWM: Solid Waste Landfills and Structural Fill
- Waste that is characterized as less than 10 times the maximum contaminant level (MCL) and approved by DHEC may be added to the permit for acceptance/disposal

Operational Criteria:

- Unauthorized waste may be stored at the facility for 30 days; except that putrescible waste must be removed within 72 hours
- An annual survey to determine landfill capacity used and the remaining permitted capacity may be required
- Require scales but exempts scales for facilities permitted for less than 10,000 tons per year and on-site landfills

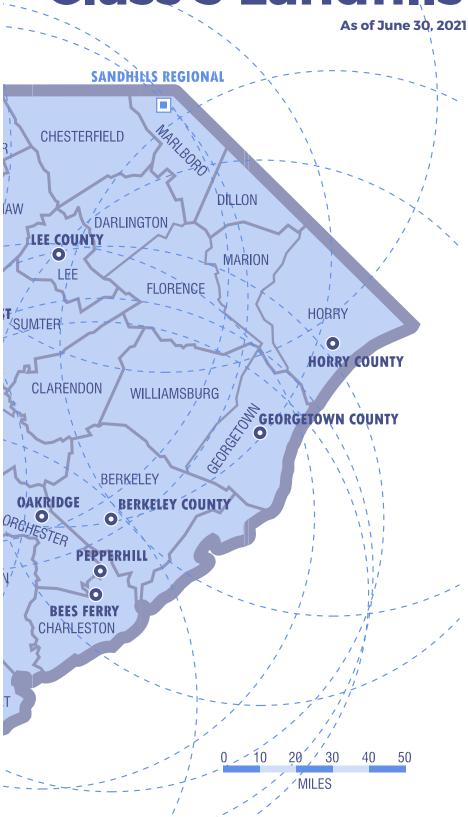
Design Criteria:

- Require settlement calculations on the bottom elevation
- Require DHEC to inspect the landfill prior to waste placement
- Set cap requirements at 2 feet of soil
- Establish certain buffers when "Notice of Intent to File a Permit Application" is published
- Require groundwater monitoring and corrective action
- Set post-closure (20 years)
- Require closure and post-closure financial assurance



Demonstration of Need Map

Class 3 Landfills

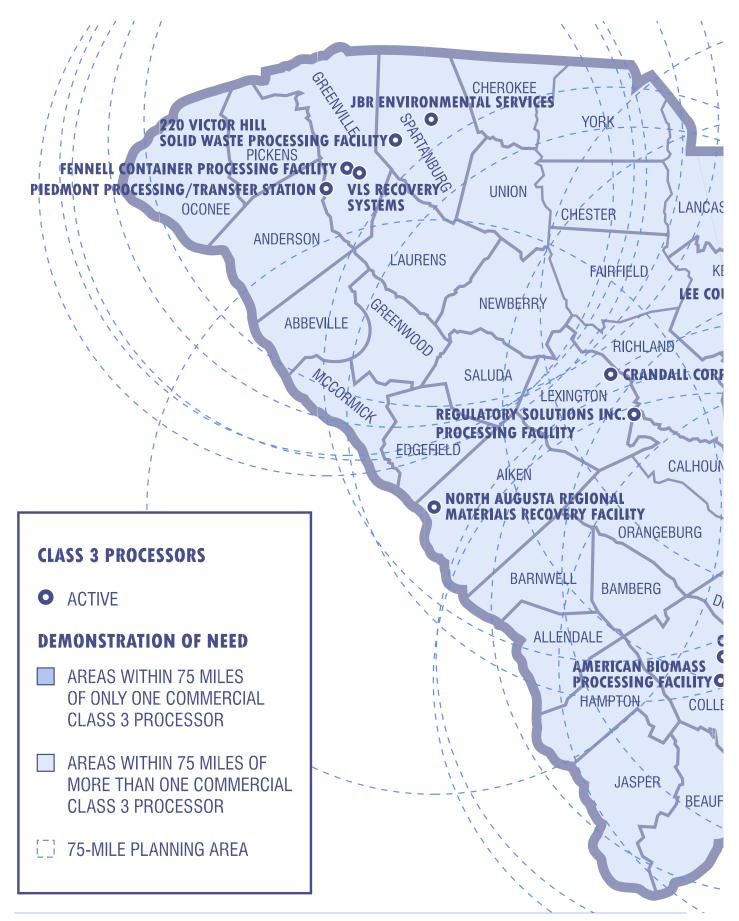


CLASS 3

- Requires waste characterization through the Special Waste Analysis and Implementation Plan
- Requirement to inspect
 10 percent of incoming loads
- Landfills that were permitted as Industrial Solid Waste Landfills prior to the effective date of Regulation 61-107.19 are exempt from design criteria provided the waste streams remain below 30 times the MCLs
- Leachate recirculation allowed under permit modification
- Buffers established when "Notice of Intent to File a Permit Application" is published
- Notification required within 72 hours of receipt of hazardous or PCB waste
- Slope-stability requirements

Certification testing of cap to include:

- One permeability test per acre
- Four density/thickness tests per acre



CHESTERFIELD **STER ERSHAW** DARLINGTON **DILLON** UNTY PROCESSING FACILITY LEE MARION FLORENCE ORATION HORRY O GIANT RESOURCE RECOVERY SUMTER PROCESSING FACHITY As of June 30, 202 WILLIAMSBURG **CLARENDON REPOWER** BERKELEY ORCHESTER O GEOCYCLE LLC DORCHESTER

40

50

30

MILES

10

PEPPERHILI PROCESSING

MEG INC. SOLÍD WASTE PROCESSING

CHARLESTON

ETON

ORT

About the Office

DHEC's Office of Solid Waste Reduction and Recycling (Office) was created by the Act. The Act – prioritizing recovery over disposal – outlines specific responsibilities for the Office that include providing:

- Technical assistance;
- Education and outreach programs;
- · Campaigns and initiatives; and
- Grant funding to local governments, K-12 schools, and colleges/universities.

Key programs and campaigns include Recycle Right SC, the Recycle Guys, Don't Waste Food SC, the S.C. Smart Business Recycling Program, the Green Government Initiative, Recycle U, and Take Action SC.

Learn more at scdhec.gov/recycle or call 1-800-768-7348.



The "S.C. Solid Waste Management Annual Report for Fiscal Year 2021" is published by DHEC's Office of Solid Waste Reduction and Recycling. The report is submitted in compliance with the Act (S.C. Code of Laws § 44-96-60). In addition, Act 119 of 2005 mandates that agencies provide all reports to the General Assembly in an electronic format.

BUREAU OF LAND & WASTE MANAGEMENT

BUREAU CHIEF: Henry Porter

ASSISTANT BUREAU CHIEF: Juli Blalock

DIVISION OF MINING & SOLID WASTE MANAGEMENT DIRECTOR: Marty Lindler

EDITOR: Alexandra Miller

ASSISTANT EDITOR: Adah Gorton
LAYOUT/GRAPHICS: Gregg Glymph

CONTRIBUTORS: Richard Chesley; Kayte Deal; Division of Compliance & Enforcement; Section of Solid Waste Permitting; Section of Solid Waste Regulation Development, Planning, and Reporting Section; and S.C. Department of Commerce.



Report Updates

This report also is available online at **scdhec.gov/ datareports**. Any updates to this report will be made to the electronic version.

Revised Waste Reduction & Recycling Goals

DHEC announces updated goals with the publication of this report in alignment with EPA. By 2030 and beginning in FY22:

- 1. Reduce MSW disposal rate to 3.25 p/p/d or less; and
- 2. Recycle at least 50 percent of its MSW.

