

# **Flu Watch**

### MMWR Week 42: October 14 to October 20, 2018

All data are provisional and subject to change as more reports are received.

5%

3%

2%

1%

0%

6-Oct

### Geographic Spread

South Carolina reported **sporadic activity** this week.

### **Influenza Activity**



Overall, there was **no change** in influenza activity this week.

### **Regional Influenza Activity**



No change

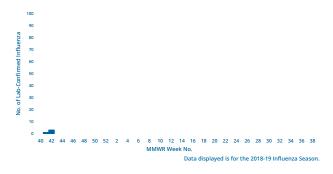


was minimal.



### Virologic Surveillance

This week there were **3** lab-confirmed tests reported. Influenza B was most frequently reported. In the current flu season, there has been **4** lab-confirmed tests reported.



# Influenza-Associated Hospitalizations

This week **7** influenza-associated hospitalizations were reported by **36** hospitals. The cumulative hospitalization rate is **0.4 per 100,000**. In the current flu season, there have been **14** influenza-associated hospitalizations.

### **Influenza-Associated Deaths**

Influenza-Like Illness Surveillance

providers for an influenza-like illness (ILI) was

baseline (3.53%). The ILI activity level overall

The percent of patient visits to sentinel

**1.48%**, which is below South Carolina's

This week **0** influenza-associated deaths were reported. In the current flu season, there have been **0** influenza-associated deaths.

For a description of South Carolina's influenza surveillance components and definitions go to: <u>http://www.scdhec.gov/Health/DiseasesandConditions/Infe</u> ctiousDiseases/Flu/FluData/

20-Oct

Data displayed is for the 2018-19 Influenza Seaso

27-Oct

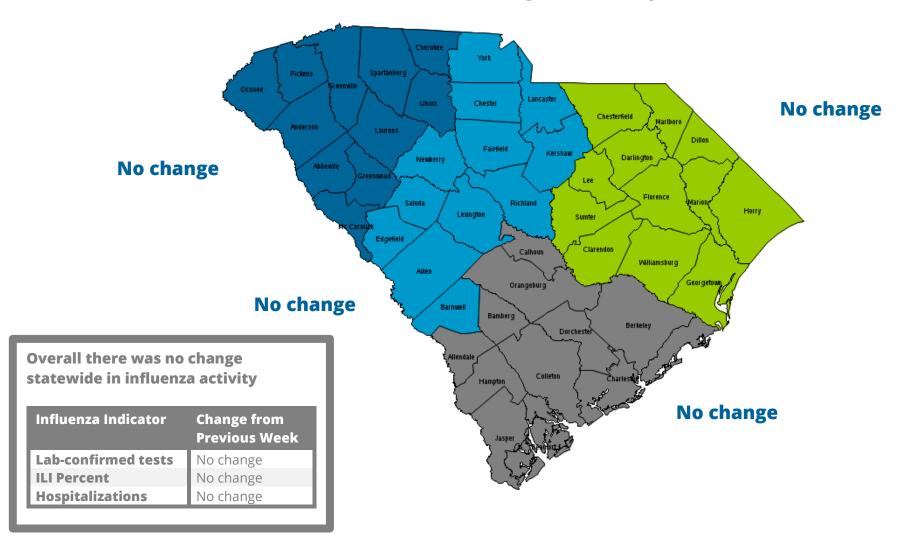
13-Oct

Week Ending

For national surveillance, please visit: <u>https://www.cdc.gov/flu/weekly/</u>

# Influenza Activity\*

In the 4 Public Health Regions, activity showed...



\*Indicators for assessing influenza activity include: lab-confirmed tests, ILI percent, and hospitalizations.

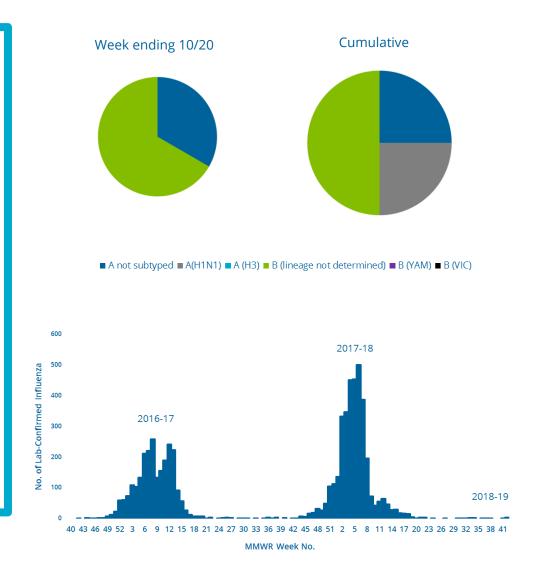
# **Virologic Surveillance**

influenza Type		Season Totals To Date							
No. (%)	This Week	2018-19	2017-18	2016-17	5 season average				
Overall	3	4	3	1	4				
Influenza A	1 (33.3)	2(50)	2 (66.7)	1(100)	3(75)				
A(H3)			2(100)	1(100)	1(25)				
A(H1N1)		1(50)			2(50)				
A(NS) <sup>*</sup>	1 (100)	1(50)			1(25)				
Influenza B	2 (66.7)	2(50)	1 (33.3)	0	4(25)				
	2 (00.7)	2(50)	I (33.3)	-	1(25)				
B (Victoria)					0				
B (Yamagata)			1(100)		0				
B (LND)⁺	2 (100)	2(100)			1(100)				

\*NS – not subtyped

\*LND - lineage not determined

Nationally, the influenza season begins with MMWR week 40 and ends with MMWR week 39. The 2018-19 influenza season began on September 30, 2018 and will end on September 28, 2019.

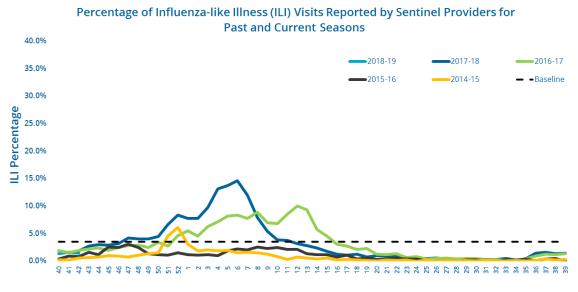


# Influenza-Like Illness Surveillance

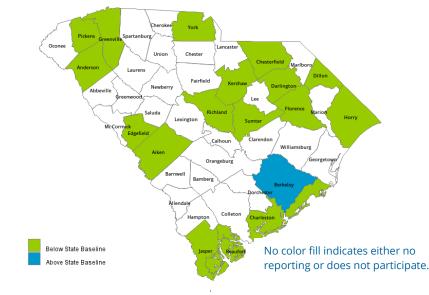
This week, the ILI activity level was **minimal** and **1.48%** of patient visits to SC ILINet providers was attributed to an influenza-like illness. This is **below** the state baseline, **3.53%.** 

Reports were received from providers in 18 counties, representing all DHEC Public Health regions.

\*\*ILI percentage is dependent upon the number of reporting providers and/or can vary by disease activity or the number of providers submitting reports.\*\*



**MMWR Week** 



County ILI Percent

by Week of the Year											
ОСТ	NOV	DEC	JAN	FEB	MAR	APR	MAY	JUN	JUL	AUG	SEP
40	44	48	1	5	9	14	18	22	27	31	36
41	45	49	2	6	10	15	19	23	28	32	37
42	46	50	3	7	11	16	20	24	29	33	38
43	47	51	4	8	12	17	21	25	30	34	39
		52			13			26		35	

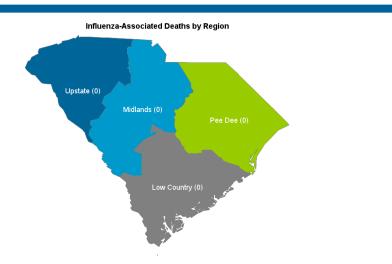
State ILI Activity Level 2018-19 Calendar

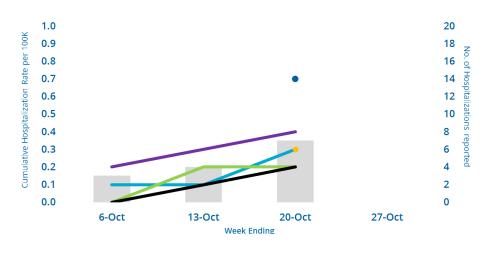
ILI ACTIVITY LEVELS: MINIMAL LOW MODERATE HIGH

# Influenza-Associated Hospitalizations And Deaths

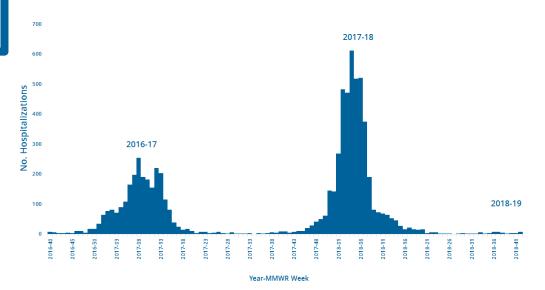
Hospitalizations No. (Rate)	Overall	Ages 0-4	Ages 5-17	Ages 18-49	Ages 50-64	Ages 65+
This Week	7(0.1)	2(0.7)		1(0.1)	3(0.3)	1(0.1)
2018-19	14(0.3)	2(0.7)	2(0.2)	4(0.2)	3(0.3)	3(0.4)
2017-18	23(0.5)	1(0.3)	1(0.1)	4(0.2)	5(0.5)	12(1.4)
2016-17	17(0.3)			4(0.2)	5(0.5)	8(0.9)
5 season average	25(0.5)	2(0.7)	1(0.1)	4(0.2)	6(0.6)	11(1.4)

Deaths No. (Rate)	Overall	Ages 0-4	Ages 5-17	Ages 18-49	Ages 50-64	Ages 65+
This Week	0					
2018-19	0					
2017-18	0					
2016-17	1 (0.0)					1(0.1)
5 season average	2 (0.0)	0	0	0	1(0.0)	1(0.2)









Flu Watch MMWR Week 42 Oct 14 – Oct 20, 2018