

South Carolina Department of Health and Environmental Control

Phase II: Draft Data Tables and Figures

South Carolina Department of Health and Environmental Control

Current Demand

Western Capacity Use Area: Current Number of Wells by Permit Category and County

Water Use Category	Aiken	Allendale	Bamberg	Barnwell	Calhoun	Lexington	Orangeburg	Totals
Aquaculture (AQ)	0	0	0	0	0	0	0	0
Golf Course (GC)	4	0	0	0	1	2	3	10
Industry (IN)	44	3	0	2	1	10	9	69
Irrigation (IR)	51	47	69	47	172	83	319	788
Mining (MI)	0	0	0	0	1	10	1	12
Hydro Power (PH)	0	0	0	0	0	0	0	0
Thermo Power (PT)	0	3	0	0	0	0	2	5
Nuclear Power (PN)	0	0	0	0	0	0	0	0
Water Supply (WS)	92	12	13	24	8	20	21	190
Other (OT)	0	0	0	0	0	0	0	0
TOTAL	191	65	82	73	183	125	355	1,074

South Carolina Department of Health and Environmental Control

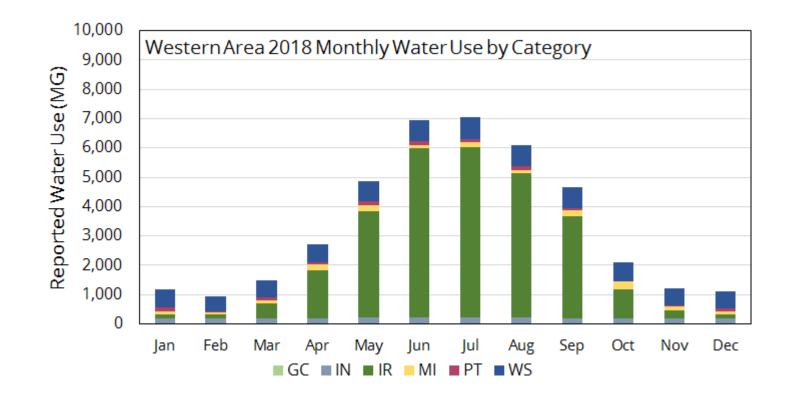
Current Demand

		-		. 0 2		<i>y</i>			
Water Use Category	Aiken	Allendale	Bamberg	Barnwell	Calhoun	Lexington	Orangeburg	Totals	Percent Of Total
Aquaculture	0	0	0	0	0	0	0	0	0%
Golf Course	17	0	0	0	1	21	78	117	0.3%
Industry	1,488	739	0	133	3	345	376	3,084	7%
Irrigation	2,269	3,223	2,372	1,578	5,349	3,480	9,210	27,481	66%
Mining	0	0	0	0	0	1,212	463	1,675	4%
Hydro Power	0	0	0	0	0	0	0	0	0%
Nuclear Power	0	0	0	0	0	0	0	0	0%
Thermo Power	0	136	0	0	0	0	982	1,118	2.7%
Water Supply	5,034	468	339	1,023	378	523	372	8,137	20%
Other	0	0	0	0	0	0	0	0	0%
TOTAL	8,808	4,566	2,711	2,734	5,731	5,581	11,481	41,612	100%
Percent of Total	21%	11%	6.5%	6.5%	14%	13%	28%	100%	

2018 Western Area Reported Water Use (MG) by Permit Category and County

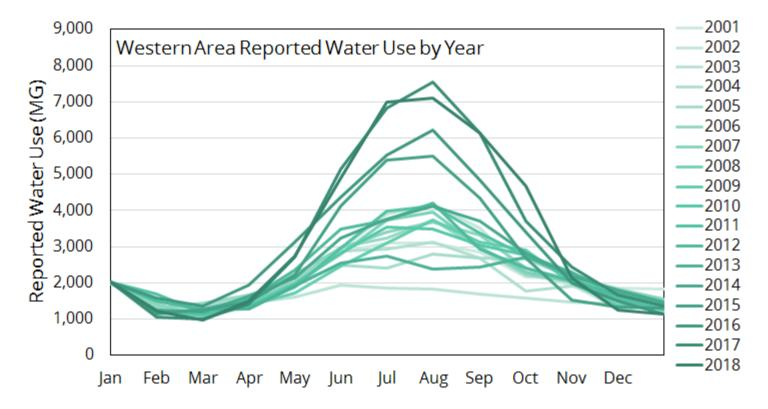


Current Demand



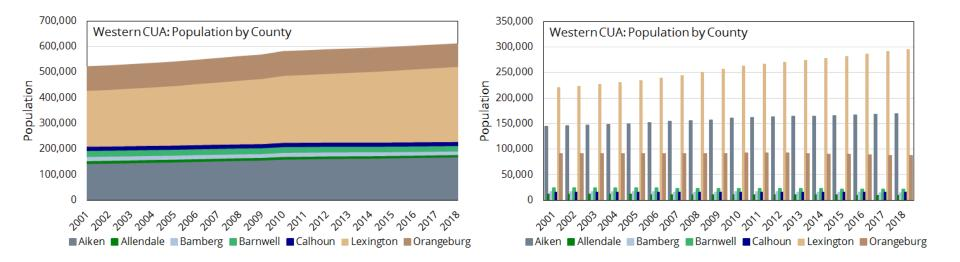


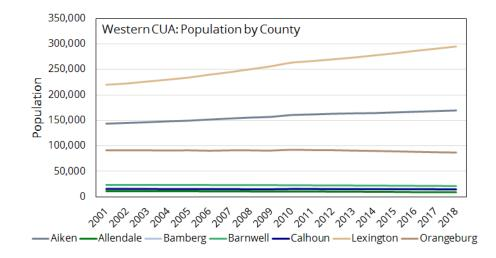
Historic Demand/Past Use Comparison



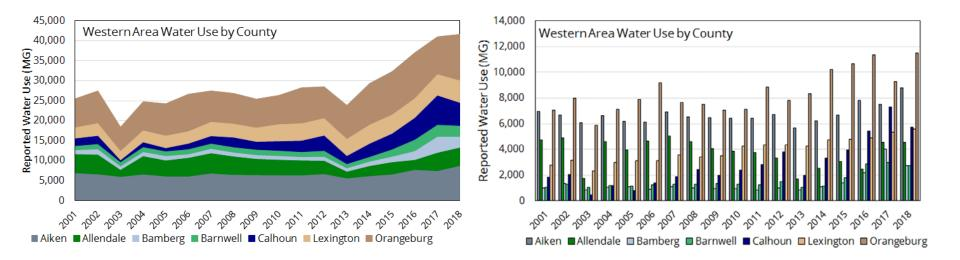
Western Area Reported Water Use by Month from 2001 - 2008

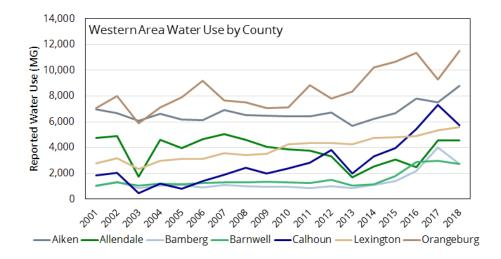
Historic Demand/Past Use Comparison: Population



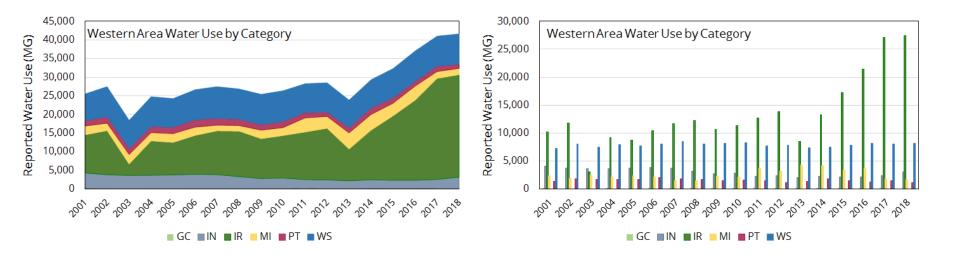


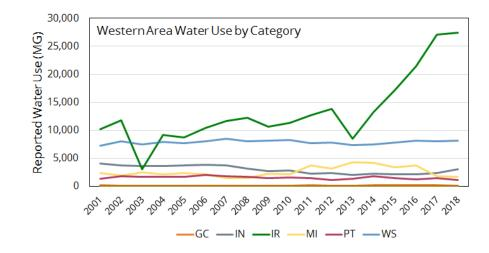
Historic Demand/Past Use Comparison: Water Use by County

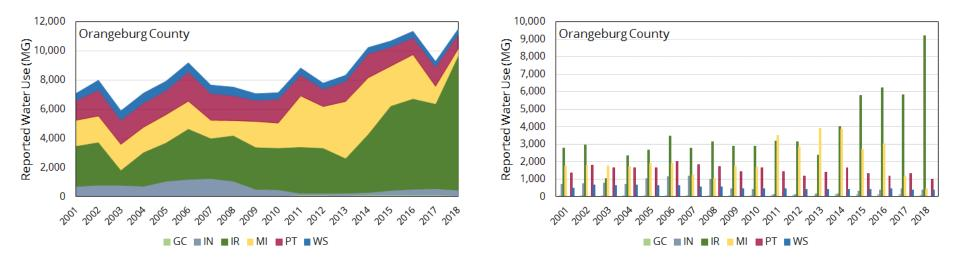


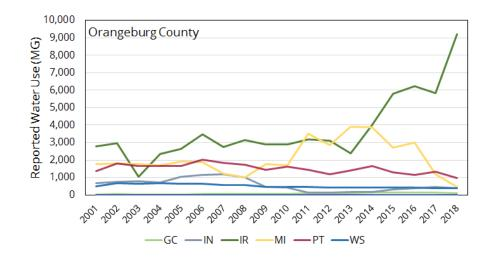


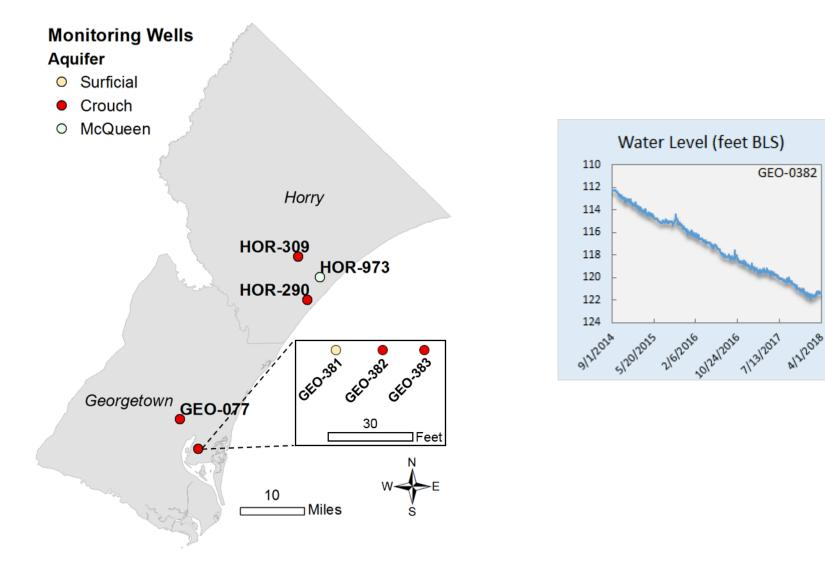
Historic Demand/Past Use Comparison: Water Use by Use Category

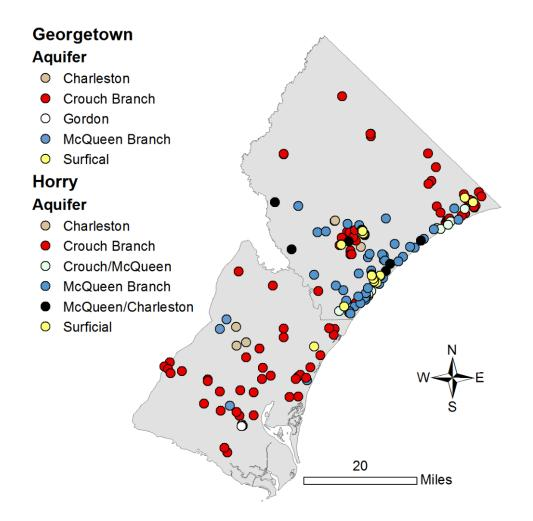


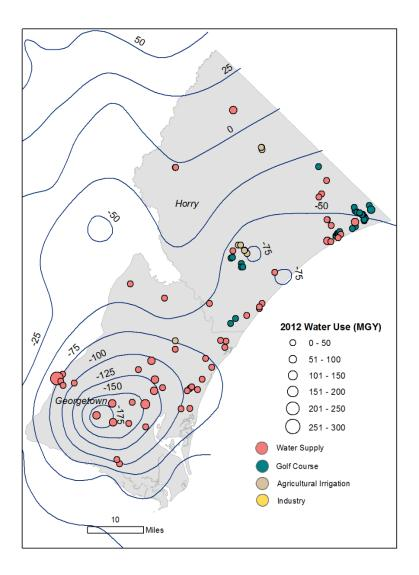


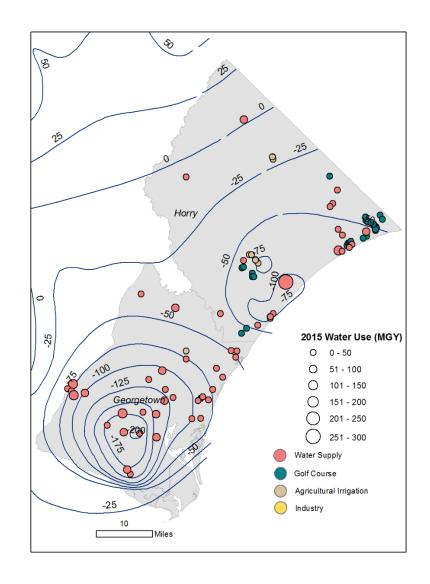


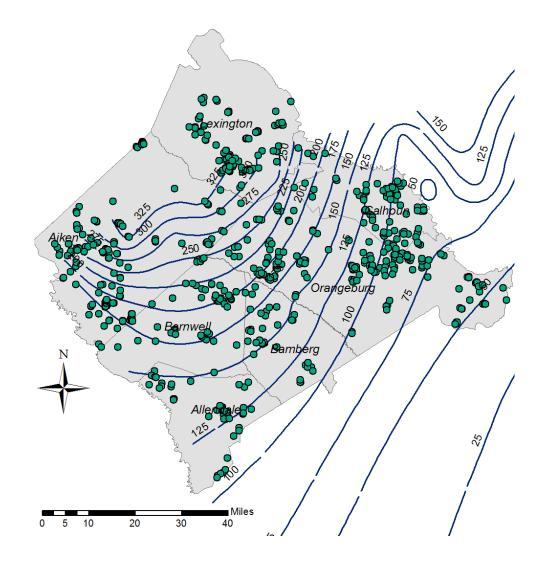
















Enter presenter info.

Stay Connected



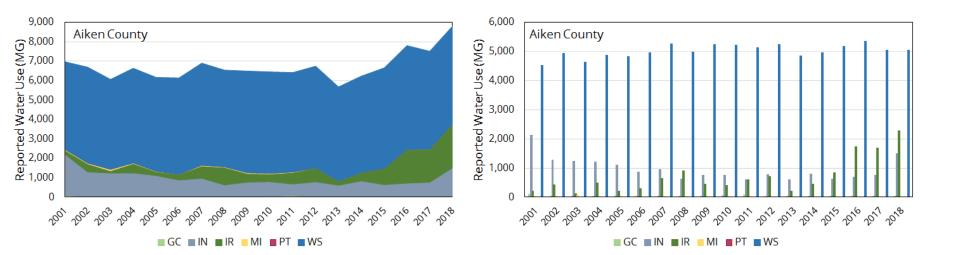


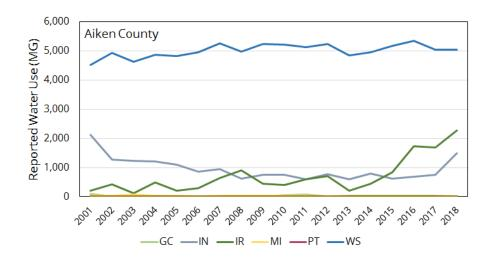


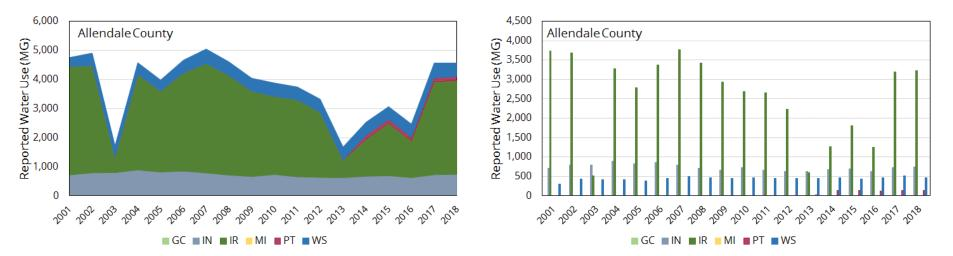


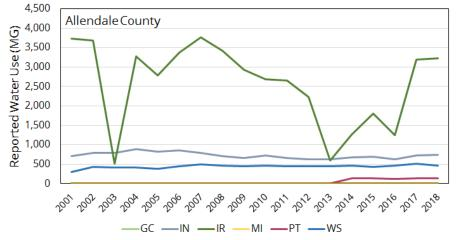


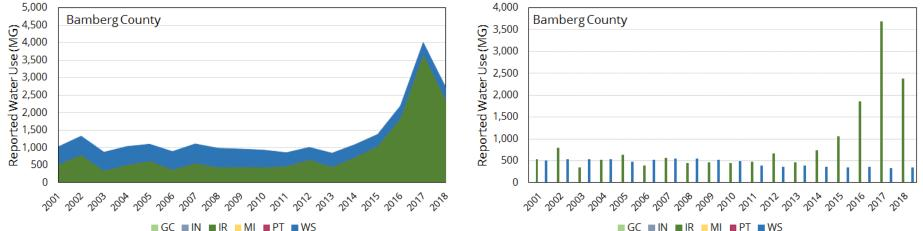
S.C. Department of Health and Environmental Control



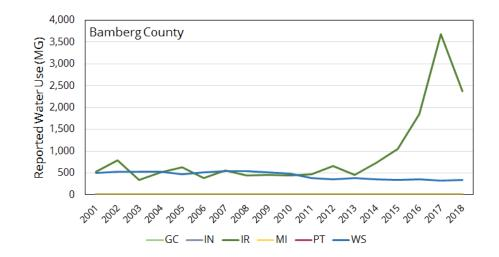


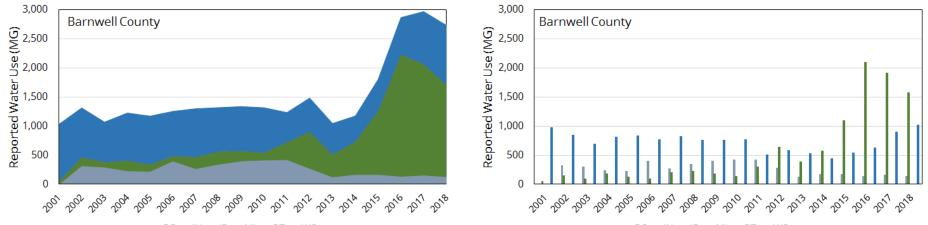






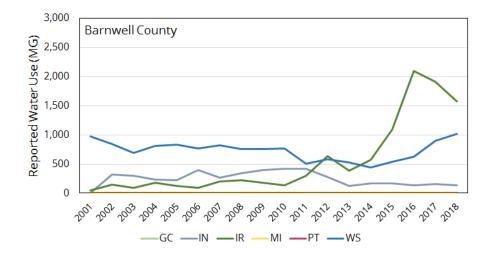
GC IN IR MI PT WS

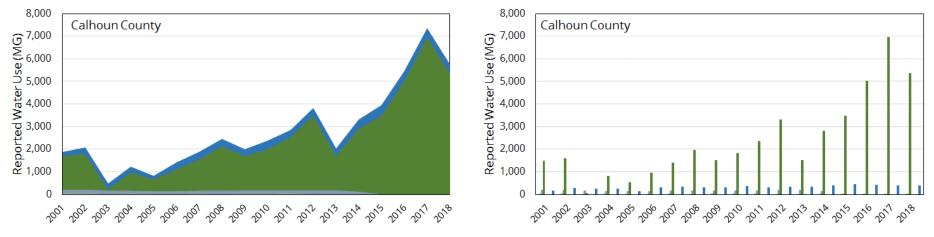




■ GC ■ IN ■ IR ■ MI ■ PT ■ WS

GC IN IR MI PT WS





GC IN IR MI PT WS

■ GC ■ IN ■ IR ■ MI ■ PT ■ WS

