

WCUA Stakeholder Workgroup Update

August 9, 2021

South Carolina Department of Health and Environmental Control Healthy People. Healthy Communities.



Option to Call In

If you are experiencing audio problems, join the virtual meeting by phone:

Or call in (audio only)

Conference phone number: +1(864) 558-7311

AUDIO CONFERENCEING PIN: 53020



Exits the meeting. (If you accidentally exit the meeting, you can rejoin.)

Using MS Teams

Close all other applications running on your computer and turn off other streaming services or devices at your location.



Mute your mic to minimize background noise



Turn off your camera until your turn to speak



Opportunity for comments following presentation



Meeting will be recorded to share as a resource



Meeting Agenda

- Gathering Time
- Welcome & Overview of Virtual Meeting
- Permitting Cycle Updates
- Q&A
- Adjourn



How to Participate



Unmute to indicate you would like to speak



Unmuted lines will be called on to speak



Click the Hand Raise icon to be called on to speak



Hand Raise (click this icon to indicate you would like to speak)



Muted (no one in the meeting can hear you)



Unmuted (everyone in the meeting can hear you)



Permit Cycle Update

Courtney Kemmer



WCUA Permitting Numbers

- -Designation November 2019
- 355 Facilities Permitted;
- 1,193 wells
- 43 wells under construction
- 13 Registered Facilities; did not meet permitting threshold



County Breakdown Permits and Wells

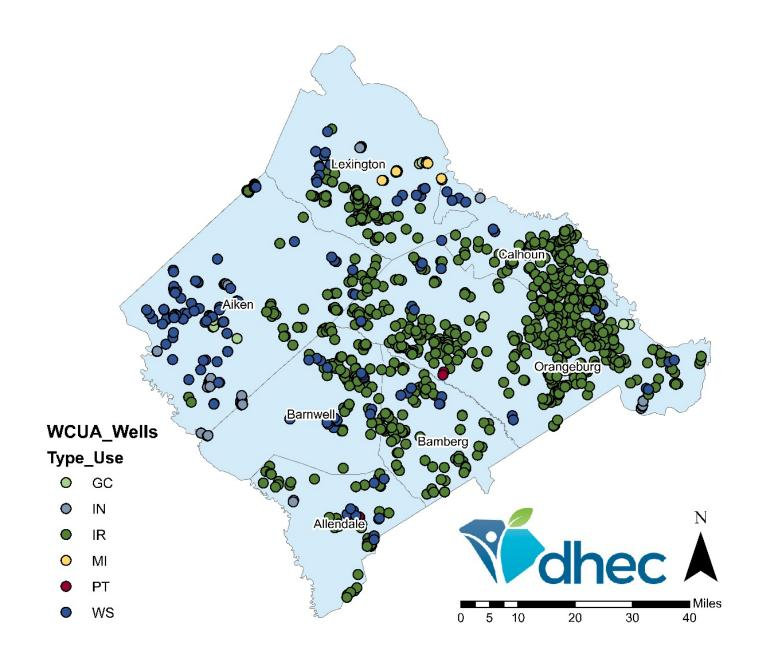
County	# of Permits	# of Wells
Aiken	48	206
Allendale	21	68
Bamberg	37	92
Barnwell	37	94
Calhoun	61	198
Lexington	31	124
Orangeburg	120	411
Total	355	1,193



Type Use Breakdown Wells

Type Use	# of Wells	% of Total
Golf Course	10	0.84%
Industrial	67	5.62%
Irrigation	935	78.37%
Mining	11	0.92%
Power Thermal	7	0.59%
Water Supply	163	13.66%

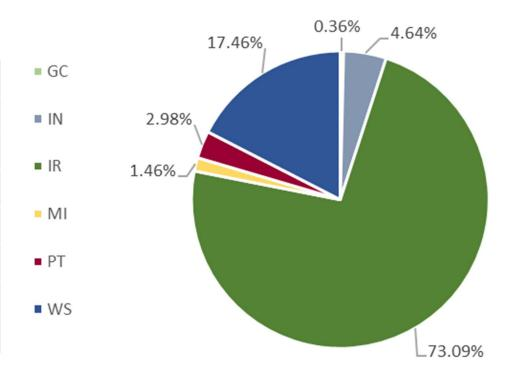
Western Capacity Use Wells by Use Type





Total Permitted Use Per Year

Type Use	MGY
GC	258.30
IN	3,358.52
IR	52,871.39
MI	1,058.49
PT	2,158.73
WS	12,628.91
TOTAL	72,334.34



Total Permitted Use Per Year

County	MGY
Aiken	12,265.77
Allendale	7,123.98
Bamberg	5,585.34
Barnwell	5,429.16
Calhoun	12,312.85
Lexington	7,249.10
Orangeburg	22,368.14
TOTAL	72,334.34

Aiken

Allendale

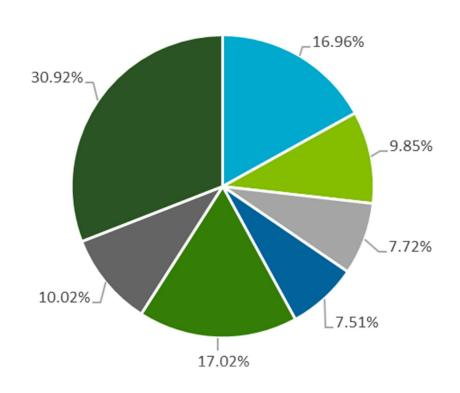
■ Bamberg

Barnwell

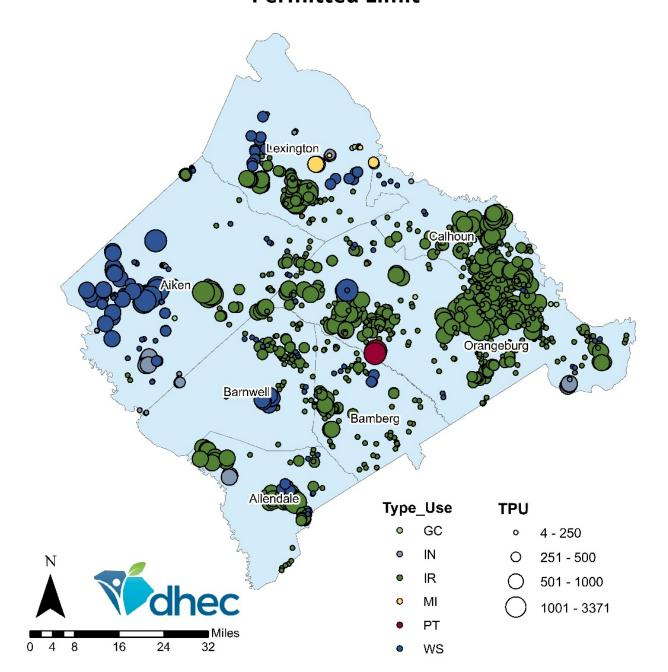
■ Calhoun

■ Lexington

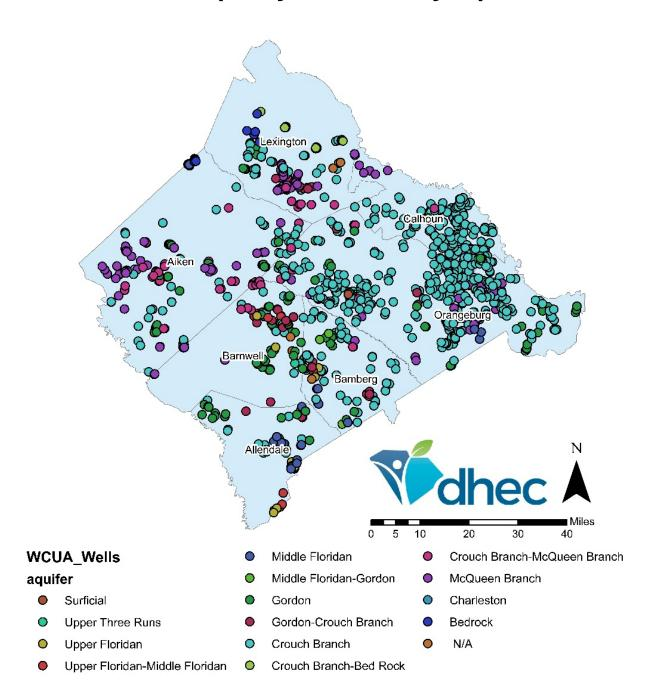
Orangeburg



Western Capacity Use Wells by Use Type and Total Permitted Limit



Western Capacity Use Wells by Aquifer





How to Participate



Unmute to indicate you would like to speak



Unmuted lines will be called on to speak



Click the Hand Raise icon to be called on to speak



Hand Raise (click this icon to indicate you would like to speak)



Muted (no one in the meeting can hear you)



Unmuted (everyone in the meeting can hear you)





CONTACT US

Courtney Kemmer 803-898-3952 kemmerca@dhec.sc.gov

Questions, Comments and Discussion

Stay Connected









